

### Sapienza University of Rome

# PhD Thesis XXX Cycle

# Adaptive strategies of *Cistus* species to Mediterranean stress factors

**Giacomo Puglielli** 

**Tutor: Prof. Loretta Gratani** 



Department of Environmental Biology

PhD Thesis XXX Cycle

### Adaptive strategies of Cistus species to Mediterranean stress factors

Giacomo Puglielli

Tutor: Prof. Loretta Gratani

### Index

Summary	1
Chapter 1: General Introduction	7
<b>Chapter 2:</b> Temperature responsiveness of seedlings maximum relative growth rate in three Mediterranean <i>Cistus</i> species	23
<b>Chapter 3:</b> Provenance effect on carbon assimilation, photochemistry and leaf morphology in Mediterranean <i>Cistus</i> species under chilling stress	39
<b>Chapter 4:</b> Short-term physiological plasticity: trade-off between drought and recovery responses in three Mediterranean <i>Cistus</i> species	57
Chapter 5: General Discussion	71
Chapter 6: Conclusions	87
Acknowledgements	93
List of publications	95

# Summary

Plant functional diversity is achieved by trade-offs between physiological and morphological traits which are now widely used to define plants' adaptive strategies to cope with environmental changes.

Under Mediterranean conditions, species have to face two main stress factors, namely winter chilling and summer drought. Such factors show a great spatial variability through the Mediterranean Basin and contributed to diversify plant species adaptive strategies. Furthermore, local plant populations within the Mediterranean Basin can be exposed to different selective pressures possibly affecting their adaptive strategies in response to the same environmental cues. Common garden experiments have been proved valuable approaches to disentangle differences in leaf traits among populations of Mediterranean species, particularly in widespread ones.

Among them, the genus *Cistus* (Cistaceae) comprises 21 species which developed with the advent of the Mediterranean climate and contributed to shape the current composition and diversity of the Mediterranean area. They are dominant elements in the Mediterranean shrub communities of European-African-Mediterranean ecosystems.

In this context, the aim of the present thesis was to analyze some aspects of the adaptive strategies of the three widespread *Cistus* spp., namely *C. monspeliensis* L., *C. salvifolius* L. and *C. creticus* subsp. *eriocephalus* (Viv.) Greuter & Burdet) in response to the main limiting factors of the Mediterranean climate. Plants were grown from seeds of different provenances under common garden conditions. In particular, common pattern of response across species growing under the same environmental cues as well as the intraspecific variability in such responses were analyzed. From an ecological point of view, three main features make these species important to investigate: (i) they have pioneer character, making early growth a key point of their adaptive strategies; (ii) being seasonal dimorphic species they display two leaf types (winter and summer leaves) characterized by a relatively short leaf longevity and relatively low leaf construction costs during a

growing season, which seems to be an advantage in habitat under intense stress; (iii) they possess a marked short-term physiological plasticity in response to environmental changes.

However, within these three features, some aspects of *Cistus* spp. adaptive strategies have not yet been clarified. In detail: (i) the early growth of this species in relation to environmental changes has been overlooked so far; (ii) it is not yet clear if these species can actually rely on the formation of different functional leaf 'populations' within a single leaf type in order to face environmental changes; (iii) there is no previous study on the profits that can be achieved by adopting a marked short-term physiological plasticity in response to environmental changes. To address the broad objective and fill the highlighted gaps of knowledge, different experimental approaches were used making up a total of 3 Chapters (plus General Introduction, General Discussion and Conclusions).

In **Chapter 2**, by fitting non-linear models on seedling height data, it was possible to analyze the relationship between early growth parameters and daily air temperature changes. A parameter that could summarize the temperature dependency of the maximum relative growth rate (RGR<sub>max</sub>) during the early growth stages for the selected provenances was quantified. Nevertheless, a greater temperature sensitivity of RGR lead to a reduced maximum height reflecting a negative trade-off between the extent of RGR temperature responsiveness and the length of the developmental phases. The findings quantitatively defined provenance dependent strategies by which the selected species cope with daily air temperature variations during early growth.

In **Chapter 3** leaves produced under different climatic conditions through the winter season (i.e. chilling stress) to spring were analyzed in order to highlight the leaf traits involved in determining potential resilience of three *Cistus* spp. to changing environmental conditions and to what extent intraspecific differences could affect such response. The results highlighted a complex mechanism that involves diachronic leaf trait adjustments that are parameter-dependent. The findings also demonstrated the existence of different functional leaf populations in *Cistus* spp. which further extend the current understanding of winter leaves structuring and functioning. Such leaf functional differentiation allows the species to minimize leaf construction costs while maximizing resource acquisition and provide a less costly resilience mechanism in the transition from winter to spring season.

In **Chapter 4**, the short-term physiological response of the considered *Cistus* spp. during an imposed experimental drought and subsequent recovery was analyzed. A positive trade-off between stress and recovery responses during a short-term drought experiment was found, and it was also consistent across species and provenances. The study highlighted a short-term functional strategy which involves a rapid recovery of gas exchange parameters to avoid the progression of photoinhibition. Such response was associated with the lack of leaf shedding. Such short-term strategy is advantageous by allowing the species to hold the more costly summer leaves (compared to winter leaves) in order to maintain relatively high productivity to face prolonged drought events.

Overall, the results demonstrated that *Cistus* spp. are affected by stress imposition but they can recover as soon as favorable conditions are restored. This is achieved through their ability to respond to climate unpredictability by adjusting their photosynthetic organs, morphologically and/or physiologically, in order to enhance their performance during favorable climatic conditions.

Nevertheless, such ability can constrain their response to stochastic changes in thermal amplitudes during a growing season due to climate change thus threatening their competitive ability.

The characterization of plant species responses to the major targets of climate change is important in order to highlight mechanisms that can be further investigated both experimentally and in the field. The reported findings provide a conceptual framework, in terms of experimental designs, traits to be included and mechanisms, that deserve to be applied by including other *Cistus* spp. in the field in order to extend the results at the genus level.

# Chapter 1

**General Introduction** 

Plant ecologists have long been interested in quantifying how leaf morphology and physiology vary in response to changing environmental conditions and in understanding their adaptive significance (Wright et al. 2005). The adaptive relationship between plant features and the environment has been observed since XIX sec. (Von Humboldt 1807; Darwin 1859). According to the Darwinian point of view, plant ecologists define plant features in a given environment, as filtered by natural selection, as adaptive traits conferring a higher fitness to a species in that environment (Solbirg 1994). However, plant species display high level of developmental, morphological and physiological plasticity (Gratani 2014). This allows plant species to thrive under different environmental and biotic pressures thus enhancing their survival and persistence in different environments (Sultan 1995, 2000, 2003; Pigliucci 2001; Valladares et al. 2006; Ghalambor et al. 2007; Matesanz and Valladares 2014; Gratani 2014; Puglielli et al. 2015). Phenotypic plasticity is defined as the capacity of a genotype to produce functionally different phenotypes in different environments (Bradshaw 1965; Sultan 1995; Pigliucci 2001; Gratani et al. 2014; Gratani 2014; Matesanz and Valladares 2014). As a result, there is not a single trait attribute for any particular species (Violle et al. 2007; Gratani et al. 2014). Nevertheless, phenotypic plasticity is not related to genetic differences thereby including reversible (acclimatory) responses (Bradshaw 1965; Callahan et al. 1997; Jump and Peñuelas 2005). On the contrary, if genetic differentiation occurs among populations of the same species, such genetic novelties are defined as ecotypes (Gratani et al. 2003; Bonito et al. 2011; Niinemets 2015; Varone et al. 2016).

The plethora of plastic responses in plants led ecologists to group species according to their features (Whittaker 1956, 1975; Walter 1973; Grime 1974, 1977; Ellenberg 1978; Box 1981; Huston and Smith 1987; Smith and Huston 1989; Solbirg 1994). The result of such approach was the definition of Plant Functional Types (PFTs), defined as sets of plants exhibiting similar responses to environmental conditions and having similar effects on the dominant ecosystem processes (Walker 1992; Noble and Gitay 1996). Nevertheless, as claimed by Diaz and Cabido (1997), PFTs approach was challenged by the recognition that functional effect groups (species with a similar effect on one or several ecosystem functions) and functional response groups do not necessarily coincide. However, the legacy of PFTs approach was the definition of standardized lists of the most significant and easily measurable plant and leaf traits which are now at the basis of the so-called trait-based approach (Lavorel et al. 2007). The latter allows to summarize plant functional diversity through a relatively small suite of physiological and morphological traits are considered '*economic traits*' being related to the capacity to acquire, use and conserve resources (Reich et al., 2003; Wright et al. 2004; Reich 2014). In particular, Violle et al. (2007) suggested that traits used at

the level of the individual, from the cell to the whole-organism, have to be defined as morphological, physiological and phenological features which have an impact on performance traits and thus indirectly on fitness.

In the last two decades, a goal of plant ecologists has been therefore to identify the trade-offs among such functional traits in order to elucidate how the coordination among them could drive plants' responses to environmental changes. Particular attention was paid to key traits that have a role in the carbon fixation strategy (Grime et al. 1997; Reich et al. 1997; Westoby et al. 2002; Ackerly 2004). Such approach is now widely used in studies ranging from the level of organism to that of ecosystem (Violle et al. 2007). The trait-based approach provides a quantitative, objective and easy-to-use approach for the determination and comparisons of plant adaptive strategies across species in relation to changes in environmental conditions.

The trait-based investigations have been proved useful for the understanding of trait variations along environmental gradients (Ackerly 2002; Wright et al. 2004; Shipley et al. 2006; Ackerly and Cornwell 2007; Cornwell and Ackerly 2009). However, within-species variations in different environments has often been disregarded (Niinemets 2015). Accordingly, mean values of key plant traits exhibit significant within-species shifts across climatic gradients at both global and local scales (Wright et al. 2005; Moles et al. 2007; Niinemets 2015; Martin et al. 2016) thus reshaping the global patterns of trait covariation. The differentiation of populations varies with climate over both space and time as a consequence of natural selection operating on seedling establishment (Gratani et al. 2003; Jump and Peñuelas 2005; Bonito et al. 2011). This is particularly true within the Mediterranean basin. The Mediterranean climate is characterized by two main features: mild and wet winter and drought in summer. However, Mediterranean climate is strongly affected by the complex topography of the Mediterranean region resulting in a great spatial variability of the Mediterranean climatic features (Giorgi and Lionello 2008).

As a consequence, the Mediterranean flora is a complex mixture of taxa of various biogeographical origins and evolutionary histories (Gratani and Varone 2004). It includes more than 48,000 species of plants, about 20% of the known species, of which approximately 50% are endemic (Cowling et al. 1996; Myers et al. 2000; Blondel et al. 2010, Matesanz and Valladares 2014). The Mediterranean flora derives from *in situ* evolution (indigenous elements) whereas some species colonized the region from adjacent or far-distant regions in various periods in the past (pre-Mediterranean elements) (Blondel and Aronson 1999; Gratani and Varone 2004).

The strong seasonality of the Mediterranean climate contributed to diversify plant species adaptive strategies. In particular, the low temperatures in winter associated to high radiation and the summer drought are considered the main limiting factors of the Mediterranean climate (Gratani and Varone 2004; Catoni et al. 2012). Accordingly, the highest photosynthetic rates for Mediterranean species occur in spring and autumn, whereas the lowest rates in winter and summer (Flexas et al. 2014).

Nevertheless, the extent to which the photosynthesis rate, as well as other leaf physiological, morphological and growth parameters of a species is affected by winter/summer stress factors may depend on both species-specific adaptations and intraspecific variability (Larcher 2000). The latter is particularly relevant for the most widely distributed Mediterranean plant species (Santiso and Retuerto 2016). An experimental approach to disentangle intraspecific trait variation is provided by common garden experiments which allows an insight into the genetic controls on phenotypes in differences in plant and leaf traits among populations of Mediterranean species (Gratani et al. 2003; Gimeno et al. 2009; Bonito et al. 2011; Peguero-Pina et al. 2014, 2017; Varone et al. 2016).

The overlapping of multiple stress factors and their variability result in different functional strategies in Mediterranean species (Gratani and Bombelli 2001; Zunzunegui et al. 2011; Gratani et al. 2017). Among them, drought semi-deciduous Cistus spp. are characterized by a seasonal reduction in their transpiring leaf surface area (Bombelli and Gratani 2003). They produce short twigs (brachyblasts) with small leaves at the end of spring-beginning of summer (summer leaves), and long twigs (dolichoblasts) in autumn-winter, with larger and thinner winter leaves (Gratani and Crescente 1997; Werner et al. 1999; Palacio et al. 2006; De Micco and Aronne 2009). Seasonal leaf dimorphism is considered as the main adaptation of these species to the seasonal climatic changes occurring in Mediterranean habitats (Orshan 1972; Christodoulakis et al. 1990; Kyparissis et al. 1997). The genus Cistus (Cistaceae) comprises 21 shrub species (50-100 cm in height) most of them (14 species) characterized by a shallow, markedly planar root system expanding where soil moisture availability is depleted throughout summer (Amato and Sarnataro 2001). These species are distributed in the Mediterranean Region, in southern Europe, North Africa and western Asia (Fernández-Mazuecos and Vargas 2010), where they colonize degraded areas (Attaguile et al. 2000). Most Cistus species are widespread, but few narrow endemics also exist (Fernández-Mazuecos and Vargas 2010). Cistus spp. are indigenous taxa of the Mediterranean flora and are determinants of composition and current diversity of the Mediterranean area (Correia and Ascensão 2017). In particular, they originated from a Mediterranean ancestor which may have generated new lines of evolution by exploiting six pre-existing Mediterranean habitats (Guzmán et al. 2009). Multiple leaf strategies were then successfully essayed in the course of speciation to occupy

particular environments and become part of the dominant elements in the Mediterranean scrub communities (Guzmán et al. 2009).

Among the species of the genus, *C. creticus* subsp. *eriocephalus* is a typical Mediterranean shrub species distributed along the coastal belt of the Central-Eastern Mediterranean (it is absent in France and the Iberian Peninsula), Northern Africa and Western Asia (Abbate Edlmann et al. 1994), extending from sea level to 800 m a.s.l., mainly in arid and warm areas of the maquis and garrigue (Pignatti 1982).

*Cistus monspeliensis* L. is a lowland shrub species displaying a rather continuous distribution in the Mediterranean Basin, even though it becomes scarcer eastwards. It is also found in the Canary Islands (Fernández-Mazuecos and Vargas 2010). Dense *C. monspeliensis* shrubs are found on poor soils from sea-level to 600–800 m a.s.l., both on calcareous and acidic soils (Fernández-Mazuecos and Vargas 2010), and where holm oak, cork oak and pine woodlands are degraded (Juhren 1966). *C. monspeliensis* is a typical species of the garrigue colonizing wide areas after fire (Quézel 1981, 1985).

*Cistus salvifolius* L. has a circum-Mediterranean distribution, from Portugal and Morocco to Palestine and the eastern coast of the Black Sea, extending into the south of the Eurosiberian region (Short 1994), over a wide range of habitats (Demoly and Montserrat 1993). *C. salvifolius* does not form dense shrubs, but has a patchy distribution in a wide altitudinal range from sea level to 1800 m a.s.l. (Fernández-Mazuecos and Vargas 2010), often occurring in wooded areas as a component of the understory (Farley and McNeilly 2000).

In such context, the aim of the present thesis was to analyze the adaptive strategies of three widespread *Cistus* spp.: *C. monspeliensis* L., *C. salvifolius* L. and *C. creticus* subsp. *eriocephalus* (Viv.) Greuter & Burdet) in response to the main limiting factors of the Mediterranean climate by using a trait-based approach. Plants were grown from seeds of different provenances under common garden conditions. In particular, the focus was to understand if there were common patterns of response across species growing under the same environmental cues and how the different provenances (intraspecific variability) can affect such responses.

From an ecological and ecophysiological point of view *Cistus* spp. possess some characteristics (Correia and Ascensão 2017) that make them important species to investigate:

(i) they have pioneer characteristics which are strictly linked to their regenerative strategy. *Cistus* spp. are obligate seeders that rely on seedling recruitment after a disturbance as a mechanism for population persistence (Troia and Laguna 2015, Correia and Ascensão 2017). Such

strategy implies a set of traits that allow them to deal better with the unpredictable Mediterranean conditions, taking full advantage of periods with higher water availability (Correia and Ascensão 2017). The early growth of this species is therefore a key point of their adaptive strategies. This issue is of particular concern since, by colonizing after disturbance, *Cistus* spp. contribute to soil formation and successional dynamics in Mediterranean ecosystems (de Dato et al. 2013). Despite this, the early growth of this species in relation to environmental changes has been overlooked so far;

(ii) they are characterized by a relatively short leaf longevity with low leaf construction costs as a result of their seasonal-dimorphism, which represents a good mechanism to face the main environmental cues of the Mediterranean climate (i.e. winter low temperature and summer drought). However, it is still not clear if these species can actually rely on the formation of different functional leaf 'populations' within a single leaf type which has been only hypothesized in previous studies (García-Plazaola et al. 2000; Oliveira and Peñuelas 2004);

(iii) *Cistus* spp. possess a large plasticity to environmental changes through morphological and physiological responses. In particular, *Cistus* spp. reduce their transpiring leaf surface area when long-term drought events occur. However, they also show a significant physiological plasticity during short-term drought together with a large recovery capacity.

Moreover, it is important to investigate if such aspects are dependent on the provenance, since this issue has never been tested for *Cistus* spp. under common garden conditions.

The presented results significantly expand the current understanding of *Cistus* spp. adaptive strategies. On the whole, the results highlighted:

(i) provenance-dependent strategies to maximize relative growth rate in response to daily mean air temperature changes during early growth stages (**Chapter 2**);

(ii) the existence of functionally different leaves within the same leaf type (i.e. winter leaves) as a resilience mechanism in the transition from winter to spring season associated to a certain degree of intraspecific variability (**Chapter 3**);

(iii) a positive trade-off between the short-term drought and recovery responses which is involved in avoiding the progression of photoinhibition and possibly the premature leaf shedding during short-term drought events independently of provenance (**Chapter 4**).

13

In the General Discussion (Chapter 5), the reported findings in each chapter are argued to show a correspondence with the pioneer character of these species and to highlight their opportunistic behavior in tracking favorable environmental conditions through the year. Moreover, the possible constrain that such opportunistic behavior can impose to this species in a global climate change context is also provided (Chapter 6).

### References

Abbate Edlmann, M.L., De Luca, L., Lazzeri, S., 1994. Atlante anatomico degli alberi ed arbusti della macchia mediterranea. Relazioni e monografie agrarie subtropicali e tropicali. Nuova Serie 114, Istituto Agronomico per l'Oltremare, Firenze.

Ackerly DD (2002). Leaf size, specific leaf area and microhabitat distribution of chaparral woody plants: contrasting patterns in species level and community level analyses. *Oecologia* 130, 449–457.

Ackerly DD (2004). Functional strategies of chaparral shrubs in relation to seasonal water deficit and disturbance. *Ecological Monographs* 74, 25–44.

Ackerly DD, Cornwell WK (2007). A trait-based approach to community assembly: partitioning of species trait values into within- and among-community. *Ecology Letters* 10, 135–145.

Amato M, Sarnataro M (2001). Root analysis of maquis at Castel Volturno, Italy. In: Mazzoleni S, Colin CJ (eds.), *ModMED: Modelling Mediterranean Ecosystem Dynamics*. Final Report ModMED III Project, EU-DGXII Environment (IV) Framework, ENV 4-ct97-0680, pp. 110–120.

Attaguile G, Russo A, Campisi A, Savoca F, Acquaviva R, Ragusa N, Vanella A (2000). Antioxidant activity and protective effect on DNA cleavage of extracts from *Cistus incanus* L. and *Cistus monspeliensis* L. *Cell Biology and Toxicology* 16, 83–90.

Blondel J, Aronson J (1999). *Biology and Wildlife of the Mediterranean Region*. Oxford University Press, New York.

Blondel J, Aronson J, Bodiou J-Y, Boeuf G (2010). *The Mediterranean Region: Biological Diversity through Time and Space*, 2nd ed. Oxford University Press, New York.

Bombelli A, Gratani L (2003). Interspecific differences of leaf gas exchange and water relations of three evergreen Mediterranean shrub species. *Photosynthetica* 41, 619–625.

Bonito A, Varone L, Gratani L (2011). Relationship between acorn size and seedling morphological and physiological traits of *Quercus ilex* L. from different climates. *Photosynthetica* 49, 75-86.

Box EO (1981). Microclimate and Plant Function. Junk, The Hague.

Bradshaw AD (1965). Evolutionary significance of phenotypic plasticity in plants. *Advances in Genetics* 13, 115–155.

Callahan HS, Pigliucci P, Schlichting CD (1997). Developmental phenotypic plasticity: where ecology and evolution meet molecular biology. *Bioessays* 19, 519–525.

Catoni R, Gratani L, Varone L (2012). Physiological, morphological and anatomical trait variations between winter and summer leaves of *Cistus* species. *Flora* 207, 442–449.

Christodoulakis NS, Tsimbani H, Fasseas C (1990). Leaf structural peculiarities in *Sarcopoterium spinosum*, a seasonally dimorphic subshrub. *Annals of Botany* (London) 65, 291–296.

Cornwell WK, Ackerly DD (2009). Community assembly and shifts in plant trait distributions across an environmental gradient in coastal California. *Ecological Monographs* 79, 109–126.

Correia O, Ascensão L (2017). Summer semi-deciduous species of the Mediterranean landscape: a winning strategy of *Cistus* species to face the predicted changes of the Mediterranean climate. In: Ansari A, Gill SS, Naeem M (eds.), *Plant Biodiversity: Monitoring, Assessment and Conservation*. CABI, Oxford, pp. 195–217.

Cowling RM, Rundel PW, Lamont BB, Arroyo MK, Arianoutsou M (1996). Plant diversity in Mediterranean-climateere regions. *Trends in Ecology and Evolution* 11, 362–366.

Darwin C (1859). On the Origin of the Species by Natural Selection. Murray, London.

de Dato GD, Micali M, Jaoudéc RA, Liberati D, De Angelis P (2013). Earlier summer drought affects leaf functioning of the Mediterranean species *Cistus monspeliensis* L. *Environmental and Experimental Botany* 93, 13–9.

De Micco V, Aronne G (2009). Seasonal dimorphism in wood anatomy of the Mediterranean *Cistus incanus* L. subsp. *incanus*. *Trees- Structure and Function* 23, 981–989.

Demoly, J.P., Montserrat, P., 1993. *Cistus*. In: Castroviejo S, Aedo C, Cirujano S, et al. (eds.), *Flora Iberica*, vol. 3. Consejo Superior de Investigaciones Cientifícas, Madrid, pp. 319–337.

Diaz S, Cabido M (1997). Plant functional types and ecosystem function in relation to global change. *Journal of Vegetation Science* 8, 463 – 474.

Ellenberg H (1978). Vegetation Mitteleuropas mit den Alpen in ökologischer Sicht. Ulmer, Stuttgart.

Farley RA, McNeilly T (2000). Diversity and divergence in *Cistus salvifolius* (L.) populations from 265 contrasting habitats. *Hereditas* 132, 183–192.

Fernández-Mazuecos M, Vargas P (2010). Ecological rather than geographical isolation dominates Quaternary formation of Mediterranean *Cistus* species. *Molecular Ecology* 19, 1381–1395.

Flexas J, Diaz-Espejo A, Gago J, Gallé A, Galmés J, Gulías J, Medrano H (2014) Photosynthetic limitations in Mediterranean plants: a review. *Environmental and Experimental Botany* 103, 12–23.

García-Plazaola JI, Hernández A, Becerril JM (2000). Photoprotective responses to winter stress in evergreen mediterranean ecosystems. *Plant Biology* 2, 530–535.

Ghalambor CK, McKay JK, Carroll SP, Reznick DN (2007). Adaptive versus non-adaptive phenotypic plasticity and the potential for contemporary adaptation in new environments. *Functional Ecology* 21, 394–407.

Gimeno TE, Pías B, Lemos-Filho JP, Valladares F (2009). Plasticity and stress tolerance override local adaptation in the responses of Mediterranean holm oak seedlings to drought and cold. *Tree Physiology* 29, 87–98.

Giorgi F, Lionello P (2008). Climate change projections for the Mediterranean region. *Global and Planetary Change* 63, 90–104.

Gratani L (2014). Plant phenotypic plasticity in response to environmental factors. *Advances in Botany* ID 208747. DOI:http://dx.doi.org/10.1155/2014/208747.

Gratani L, Crescente MF (1997). Phenology and leaf adaptive strategies of Mediterranean maquis plants. *Ecologia Mediterranea* 23 (3/4), 11–19.

Gratani L, Bombelli A (2001). Differences in leaf traits among Mediterranean broadleaved evergreen shrubs. *Annales Botanici Fennici* 38, 15–24.

Gratani L, Varone L (2004). Adaptive photosynthetic strategies of the Mediterranean maquis species according to their origin. *Photosynthetica* 42, 551–558.

Gratani L, Meneghini M, Pesoli P, Crescente MF (2003). Structural and functional plasticity of *Quercus ilex* seedlings of different provenances in Italy. *Trees – Structure and Function* 17, 515–521.

Gratani L, Crescente MF, D'amato V, Frattaroli AR, Ricotta C, Puglielli G (2014). Leaf traits variation in *Sesleria nitida* growing at different altitudes in the Central Apennines. *Photosynthetica* 52, 386–396.

Gratani L, Varone L, Crescente MF, Catoni R, Ricotta C, Puglielli G (2017). Leaf thickness and density drive the responsiveness of photosynthesis to air temperature in Mediterranean species according to their leaf habitus. *Journal of Arid Environments* (in press).

Grime JP (1974). Vegetation classification by reference to strategy. Nature 250, 26-31.

Grime JP (1977). Evidence for the existence of three primary strategies in plants and its relevance to ecological and evolutionary theory. *The American Naturalist* 111, 1169–1194.

Grime JP, Thompson K, Hunt R, Hodgson JG, Cornelissen JHC, Rorison IH, Hendry GAF, Ashenden TW, Askew AP, Band SR, Booth RE, *et al.* (1997). Integrated screening validates primary axes of specialization in plants. *Oikos* 79, 259–281.

Guzmán B, Lledó MD, Vargas P (2009). Adaptive radiation in Mediterranean *Cistus* (Cistaceae). *PLoS ONE* 4, 1–13.

Huston MA, Smith TM (1987). Plant succession: life-history and competition. *The American Naturalist* 130, 168–198.

Juhren MC (1966). Ecological observations on *Cistus* in the mediterranean vegetation. *Forest Science* 12, 415–426.

Jump AS, Peñuelas J (2005). Running to stand still: adaptation and the response of plants to rapid climate change. *Ecology Letters* 8, 1010-1020.

Kyparissis A, Grammatikopoulos G, Manetas Y (1997). Leaf demography and photosynthesis as affected by the environment in the drought semi-deciduous Mediterranean shrub *Phlomis fruticosa* L. *Acta Oecologica* 18, 543–555.

Larcher W (2000) Temperature stress and survival ability of Mediterranean sclerophyllous plants. *Plant Biosystems* 134, 279–295.

Lavorel S, Díaz S, Cornelissen JHC, Garnier E, Harrison SP. McIntyre S. Pausas JG, Pérez-Harguindeguy N, Roumet C, Urcelay C (2007). Plant functional types: are we getting any closer to the Holy Grail? In: Canadell JG, Pataki D, Pitelka L (eds.), *Terrestrial Ecosystems in a Changing World*. The IGBP Series, Springer-Verlag, Berlin Heidelberg.

Martin AR, Rapidel B, Roupsard O, Van den Meersche K, de Melo Virginio Filho E, Barrios M, Isaac ME (2016) Intraspecific trait variation across multiple scales: the leaf economics spectrum in coffee. *Functional Ecology* 31, 604–612.

Matesanz S, Valladares F (2014) Ecological and evolutionary responses of Mediterranean plants to global change. *Environmental and Experimental Botany* 103, 53–67.

Moles AT, Ackerly DD, Tweddle JC, DIckie JB, Smith R, Leishman M, Mayfield MM, Pitman A, Wood JT, Westoby M (2007). Global patterns in seed size. *Global Ecology and Biogeography* 16, 109–116.

Myers N, Mittermeier RA, Mittermeier CG, da Fonseca GAB, Kent J (2000). Biodiversity hotspots for conservation priorities. *Nature* 403, 853–858.

Niinemets Ü (2015). Is there a species spectrum within the world-wide leaf economics spectrum? Major variations in leaf functional traits in the Mediterranean sclerophyll *Quercus ilex*. *New Phytologist* 205, 79–96.

Noble IR, Gitay H (1996). A functional classification for predicting the dynamics of landscapes. *Journal of Vegetation Science* 7, 329–336.

Oliveira G, Peñuelas J (2004). Effects of winter cold stress on photosynthesis and photochemical efficiency of PSII of the Mediterranean *Cistus albidus* L. and *Quercus ilex* L. *Plant Ecology* 175, 179–191.

Orshan G (1972). Morphological and physiological plasticity in relation to drought. In: Proc. Int. Symp. Wildland Shrub Biology and Utilization, Utah State Univ., Logan, pp. 245–254.

Palacio S, Millard P., Montserrat-Martí G (2006). Aboveground biomass allocation patterns within Mediterranean sub-shrubs: a quantitative analysis of seasonal dimorphism. *Flora* 201, 612–622.

Peguero-Pina JJ, Sancho-Knapik D, Barrón E, Camarero JJ, Vilagrosa A, Gil-Pelegrín E (2014). Morphological and physiological divergences within *Quercus ilex* support the existence of different ecotypes depending on climatic dryness. *Annals of Botany* 114, 301–313.

Peguero-Pina JJ, Sisó S, Flexas J, Galmés J, Niinemets Ü, Sancho-Knapik D, Gil-Pelegrín E (2017). Coordinated modifications in mesophyll conductance, photosynthetic potentials and leaf nitrogen contribute to explain the large variation in foliage net assimilation rates across *Quercus ilex* provenances. *Tree Physiology* DOI:10.1093/treephys/tpx057.

Pigliucci M (2001). Phenotypic Plasticity: Beyond Nature and Nurture. The Johns Hopkins University Press, Baltimore.

Pignatti S (1982). Flora d'Italia. Edagricole, Bologna.

Puglielli G, Crescente MF, Frattaroli AR, Gratani L (2015). Morphological, anatomical and physiological leaf trait plasticity of *Sesleria nitida* in open vs shaded conditions. *Polish Journal of Ecology* 63, 10–22.

Quézel P (1981). The study of plant groupings in the countries surrounding the Mediterranean: some methodological aspects. In: di Castri F, Goodall DW, Specht RL (eds.), *Mediterranean-type Shrublands. Ecosystems of the World.* N. 11. Elsevier, Amsterdam, pp. 87–93.

Quézel P (1985). Definition of the Mediterranean region and the origin of its flora. In: Gómez-Campo C (ed.), *Plant Conservation in the Mediterranean Area*. Dr W. Junk, Dordrecht, pp. 9–24.

Reich PB (2014). The world-wide 'fast-slow' plant economics spectrum: a traits manifesto. *Journal* of Ecology 102, 275–301.

Reich PB, Walters MB, Ellsworth DS (1997) From tropics to tundra: global convergence in plant functioning. *Proceedings of the National Academy of Sciences*, USA 94, 13730–13734.

Reich PB, Wright IJ, Cavender-Bares J, Craine JM, Oleksyn J, Westoby M, Walters MB (2003). The evolution of plant functional variation: traits, spectra, and strategies. *International Journal of Plant Science* 164, S143–S164.

Santiso X, Retuerto R (2016). Master of one trade: *Arbutus unedo* relies on plasticity to persist under habitats differing in water availability. *Journal of Plant Ecology* DOI:10.1093/jpe/rtw095.

Shipley B, Lechowicz MJ, Wright IJ, Reich PB (2006). Fundamental trade-offs generating the worldwide leaf economics spectrum. *Ecology* 87, 535–541.

Short MJ (1994). Cistaceae. In: Press JR, Short MJ (eds.), *Flora of Madeira*. The Natural History Museum, HMSO, London, pp. 226–227.

Smith T, Huston M (1989). A theory of the spatial and temporal dynamics of plant communities. *Vegetatio* 83, 49–69.

Solbirg OT (1994). Plant traits and adaptive strategies: their role in ecosystem function. In: Schulze E, Mooney HA (eds.), *Biodiversity and Ecosystem Function*. Springer, Berlin Heidelberg pp 97-116.

Sultan SE (1995). Phenotypic plasticity and plant adaptation. *Acta Botanica Neerlandica* 44, 363–383.

Sultan SE (2000). Phenotypic plasticity for plant development, function and lifehistory. *Trends in Plant Science* 5, 537–542.

Sultan SE (2003). Phenotypic plasticity in plants: a case study in ecological development. *Evolution and Development* 5, 25–33.

Troia A, Laguna E (2015). On the pyrophytism in the Mediterranean area. *Journal of Arid Environments* 120, 1–3.

Valladares F, Sanchez-Gomez D, Zavala M (2006). Quantitative estimation of phenotypic plasticity: bridging the gap between the evolutionary concept and its ecological applications. *Journal of Ecology* 94, 1104–1116.

Varone L, Vitale M, Catoni R, Gratani L (2016). Physiological differences of five Holm oak (*Quercus ilex* L.) ecotypes growing under common growth conditions were related to native local climate. *Plant Species Biology* 31, 196 – 210.

Violle C, Navas M-L, Vile D, Kazakou E, Fortunel C, Hummel I, Garnier E (2007). Let the concept of trait be functional! *Oikos* 116, 882 – 892.

von Humboldt A (1807). Ideen zu einer Geographie der Pflanzen nebst einem Naturgemälde der Tropenländer. Cotta, Tübingen.

Walker BH (1992). Biodiversity and ecological redundancy. Conservation Biology 6, 18-23.

Walter H (1973). Vegetation of the Earth in Relation to the Ecophysiological Conditions. Springer, Berlin Heidelberg New York.

Werner C, Correia O, Beyschlag W (1999). Two different strategies of Mediterranean macchia plants to avoid photoinhibitory damage by excessive radiation levels during summer drought. *Acta Oecologica* 20, 15–23.

Westoby M, Falster DS, Moles AT, Vesk PA, Wright IJ (2002). Plant ecological strategies: some leading dimensions of variation between species. *Annual Review of Ecology and Systematics* 33, 125–159.

Whittaker RH (1956). Vegetation of the Great Smoky Mountains. *Ecological Monographs* 26, 1–80.

Whittaker RH (1975). Communities and Ecosystems. MacMillan, New York.

Wright IJ, Reich P, Westoby M, Ackerly DD, Baruch Z, Bongers F, Cavender-Bares J, Chapin T, Cornelissen JHC, Diemer M *et al.* (2004). The worldwide leaf economics spectrum. *Nature* 428, 821–827.

Wright IJ, Reich PB, Cornelissen JHC, Falster DS, Groom PK, Hikosaka K, Lee W, Lusk CH, Niinemets Ü, Oleksyn J, *et al.* (2005). Modulation of leaf economic traits and trait relationships by climate. *Global Ecology and Biogeography* 14, 411–421.

Zunzunegui M, Díaz Barradas MC, Ain-Lhout F, Alvarez-Cansino L, Esquivias MP, García Novo F (2011). Seasonal physiological plasticity and recovery capacity after summer stress in Mediterranean scrub communities. *Plant Ecology* 212, 127–142.

## Chapter 2

Temperature responsiveness of seedlings maximum relative growth rate in three Mediterranean *Cistus* species

### **Brief preface**

Early growth is a key process for pioneer, fast growing and opportunistic species that usually colonize open habitats. In general, the ecology of *Cistus* spp. is profoundly linked to open and unpredictable environments and their strategy relies on tracking favorable environmental conditions. In **Chapter 2**, a mechanism by which the selected species maximize relative growth rate in response to daily air temperature changes in a provenance-dependent manner is demonstrated. The proposed strategy quantitatively reflects a differentiation that allows *Cistus* spp. populations to cope with the pressure exerted by changes in temporal and temperature windows for seedlings establishment within the Mediterranean Basin. In particular, such mechanism is related to the necessity of hastening the achievement of maximum growth before the unfavorable periods for growth. However, this behavior carries an inevitable functional cost in terms of seedling height.

### Journal of Plant Ecology

VOLUME 10, NUMBER 2, PAGES 331–339 APRIL 2017

#### doi:10.1093/jpe/rtw028

Advance Access publication 9 April 2016

available online at academic.oup.com/jpe

### Temperature responsiveness of seedlings maximum relative growth rate in three Mediterranean *Cistus* species

Giacomo Puglielli\*, Alessandra Spoletini, Giuseppe Fabrini and Loretta Gratani

Department of Environmental Biology, Sapienza University of Rome, P.le A. Moro 5, 00185 Rome, Italy \*Correspondence address. Department of Environmental Biology, Sapienza University of Rome, P.le A. Moro 5, 00185 Rome, Italy. Tel/Fax: 0039-0649910616; E-mail: giacomo.puglielli@uniroma1.it

### Abstract

### Aims

Relative growth rate (RGR) is an indicator of the extent to which a species is using its photosynthates for growth and it is affected by environmental factors, including temperature. Nevertheless, most of plant growth studies have been carried out at a single growth temperature or at different temperature treatments, resulting in the lack of information on the relationship between RGR and changing mean daily air temperature. We analyzed the temporal changes in RGR during early growth stages in three *Cistus* species grown outdoor in a common garden from seeds of different provenances. Moreover, we wanted to define the relationship between daily changes in RGR and mean daily air temperature for the considered provenances. The hypothesis that intra-specific temporal variations in RGR can reflect differences in the behavior to maximize RGR (RGR<sub>max</sub>) in response to temperature was tested.

#### Methods

Seedlings of *C. salvifolius, C. monspeliensis* and *C. creticus* subsp. *eriocephalus* were grown outdoor in the experimental garden of the Sapienza University of Rome under a Mediterranean climate. We analyzed early growth with non-linear growth models and calculated function-derived RGRs as the derivative with respect to time of the parameterized functions used to predict height divided by current height. The relationships between function-derived RGRs and mean daily air temperature were analyzed by linear and non-linear models, which were ranked according to their standard errors and correlation coefficients. The temperature dependency of  $RGR_{max}$  per each provenance was evaluated through the relationship between  $RGR_{max}$  and the coefficients of the best regression model obtained.

### Important Findings

A parameter that could summarize the temperature dependency of RGR up to RGR<sub>max</sub> during the early growth stages for the selected provenances was defined. This allowed us to highlight that a greater RGR temperature responsiveness was related to a delay in the time to reach RGR<sub>max</sub> independently by the species. Nevertheless, a greater temperature sensitivity of RGR lead to a reduced maximum height which reflects a negative trade-off between the length of the developmental phases and the extent of RGR temperature responsiveness. Thus, variations in temperature responsiveness of RGR up to RGR<sub>max</sub> have a significant role in shaping the early growth for the investigated species. Our findings quantitatively define provenance dependent strategies by which the selected species cope with daily air temperature variations during early growth.

Keywords: early growth stage, non-linear growth models, functionderived relative growth rate, local adaptation

Received: 25 November 2015, Revised: 24 February 2016, Accepted: 25 March 2016

### INTRODUCTION

Growth is an important process in understanding plant response to environmental conditions since it integrates across scales from plant to community dynamics and ecosystem properties (Paine *et al.* 2012). In particular, the early-life cycle stages of a plant are highly sensitive to environmental variations (Bond and van Wilgen 1996; Cochrane *et al.* 2015).

In their natural environments, plants experience large spatial and temporal variations in temperature (Larcher 2000)

© The Author 2016. Published by Oxford University Press on behalf of the Institute of Botany, Chinese Academy of Sciences and the Botanical Society of China. All rights reserved. For permissions, please email: journals.permissions@oup.com and the optimum temperature for growth may potentially differ among and within species (Villar *et al.* 2005).

A useful indicator of the extent to which a species is using its photosynthates for growth is the relative growth rate (RGR) (Gratani et al. 2008), which is known to be affected by environmental factors, including temperature (Lambers et al. 1998). In particular, maximum RGR  $(RGR_{max})$  is a key trait explaining the distribution of species along environmental gradients, which qualifies it as an important functional trait (Vile et al. 2006). During the last decades, there has been an increasing interest to determine  $\mathrm{RGR}_{\mathrm{max}}$  of plant species but most of these studies have been carried out under controlled conditions (laboratory or greenhouse) (Villar et al. 2005). This has the advantage of estimating RGR<sub>max</sub> and to identify the causes of its variation under standard conditions (Villar et al. 2005). Nevertheless, most of these studies have been carried out at a single growth temperature (typically 20-25°C) or at different temperature treatments (e.g. Loveyes et al. 2002), resulting in the lack of information on the dynamic relationship between RGR and changing mean daily air temperature. The knowledge of both long- and short-term temperature responsiveness of RGR may be useful considering the forecasted increases of daily, seasonal and annual mean temperatures due to global climate change (Atkin et al. 2006; Loveys et al. 2002). This is of particular importance for those species distributed in the Mediterranean basin which is one of the most prominent 'Hot-Spots' in future climate change projections (Giorgi 2006).

The genus *Cistus* comprises 21 summer drought semideciduous shrub species with a predominantly Mediterranean distribution (Guzmán *et al.* 2009). They are characterized by drought-avoiding phenology, displaying two different leaf cohorts during a year (i.e. summer and winter leaves) (Aronne and De Micco 2001). Their phenological behavior is considered to be the main adaptive feature to the Mediterranean type of climate (Gratani and Crescente 1997). Moreover, *Cistus*  spp. are pioneer species that show enhanced germination and seedling recruitment after fires (de Dato *et al.* 2013). Thus, *Cistus* species are important components of the Mediterranean ecosystems acting as a source of nutrients to the soil and facilitating vegetation succession after disturbance (de Dato *et al.* 2013; Simões *et al.* 2009). A great effort has been made in investigating the germination capability of *Cistus* spp. (e.g. Delgado *et al.* 2008; Olmez *et al.* 2007a,b; Pela *et al.* 2000; Roy and Sonie 1992; Tavşanoğlu and Çatav 2012) and their phenological and physiological adaptations to the Mediterranean climate (e.g. Aronne and De Micco 2001; Catoni *et al.* 2012; de Dato *et al.* 2013). Nevertheless, to the best of our knowledge, the relationship between RGR and temperature in *Cistus* spp. during early growth stages has never been investigated.

Moreover, since under the Mediterranean climate species ability to grow in short periods, when water availability and temperature are favorable, is a key factor in determining the ability to establish itself (El Aou-Ouad *et al.* 2015), the aims of the present study were: (i) to analyze the temporal (i.e. daily) RGR changes during early growth stages of three *Cistus* species (i.e. *C. salvifolius, C. monspeliensis* and *C. creticus* subsp. *eriocephalus*) from different provenances and (ii) to define the relationship between RGR and mean daily air temperature for each of the considered provenance. In particular, our hypothesis was that intra-specific temporal variations in RGR reflected differences in the behavior to maximize RGR in response to temperature.

### Plant material, study site and climate

Information on the distribution and habitat requirements for the selected species are shown in Table 1.

Seeds of *C. monspeliensis, C. salvifolius* and *C. creticus* subsp. *eriocephalus* (hereafter referred as *CM, CS* and *CE*, respectively) from different provenances (n = 100 seeds per species and provenance) were obtained from the Sardinian Germplasm Bank (BG-SAR). Seeds storage in BG-SAR follows the

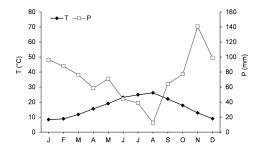
Table 1: habitat requirements, altitudinal range (m a.s.l.) and distribution for the three Cistus species studied

Species	Habitat	Altitude	Distribution	References
C. creticus subsp. eriocephalus Greuter & Burdet (ex C. incanus L.)	Coastal belt, arid and warm areas of maquis and garrigue.	0–800	Central-Eastern Mediterranean (it is absent in the Iberian Peninsula), Northern Africa and Western Asia	Abbate Edlmann <i>et al.</i> (1994); Pignatti (1982)
C. salvifolius L.	Silicolous and calcicolous soils. Sandy soils of a wide range of habitats; it is often located within the understory.	0–1800	Circum-Mediterranean distribution. South Europe, extending northward to 47° in West France; it is present from Portugal and Morocco to Palestine and the Eastern coast of the Black sea.	Tutin et al. (1980); Guzmán et al. (2009); Fernández-Mazuecos and Vargas (2010); Farley and McNeilly (2000)
C. monspeliensis L.	Lowland shrub species found on poor calcareous and acidic soils where olm oak and pine woodlands are degraded. It is a typical species of the garrigue.	0-800	Continuous distribution in the Mediterranean Basin even though it becomes scarcer eastwards. It also occurs in the Canary Islands.	Fernández-Mazuecos and Vargas (2010); Quézel (1985)

protocols reported in Bacchetta *et al.* (2008). In particular, *CM* seeds were collected in S-W Spain (referred as *CMSp*, Loc. Pantano Quebrajano, 37°37′57.7″N; 03°43′43.9″W, Andalucía) and in Sardinia (referred as *CMS*, Loc. Guspini, 39°32′32″N; 8°38′02″E, Medio Campidano). *CS* seeds were collected in S-W Spain (referred as *CSSp*, Loc. Huelva, 37°15′N; 6°57′W, Andalucia) and in Sardinia (referred as *CSS*, Loc. Portixeddu, 39°26′32″N; 8°24′37″E, Carbonia-Iglesias). *CE* seeds were collected in Sardinia (referred as *CES*, Loc. Portixeddu, 39°26′32″N; 8°24′37″E, Carbonia-Iglesias) and on the Italian mainland (referred as *CEF*, Loc. Foce del Garigliano, 41°13′23″N; 13°45′45″E, Caserta). The selected provenances fall in a W-E gradient, thus, hereafter *CSSp*, *CMS* and *CES* are also referred as *eastward provenances*.

In February 2015, 50 seeds per species and provenance were treated according to Pela *et al.* (2000) as follows: distilled water was boiled to ~100°C and the heat source removed. Then the seeds were soaked in the hot water for 35 s. Seeds were then placed on wet filter paper discs in Petri dishes and incubated in a germination chamber (type CC7, Amcota, Italy). For the 'light' treatment, the following regime was applied: 12:12 h light–dark cycle at 15/6°C. The selected protocol ensures the maximum germination percentage for *Cistus* spp. (Pela *et al.* 2000). The percentage of germination ranged between 32% and 44% for pooled provenances. Thus, 15 replicates per each provenance were established.

In March 2015, seedlings were transplanted to 10 l pots containing an organic commercial substrate (COMPO BIO, COMPO GmbH, Germany) with the following composition: organic carbon (C) 35%, humic carbon 11%, organic nitrogen (N) 1.4%, carbon on total nitrogen ratio of 25, peat (65%) and pH(H<sub>2</sub>O) 6.0–7.0. Seedlings were arranged in a completely randomized design (i.e. replications are assigned completely at random to independent experimental subjects) and grown outdoor in the experimental garden of the Sapienza University of Rome (41°54'N, 12°31'E; 41 m a.s.l.). Rome has a Mediterranean type of climate (Fig. 1). The mean minimum air temperature of the coldest month (January)



**Figure 1:** Bagnouls–Gaussen's diagram (time series 2006–14) for Rome. P = total monthly precipitation; T = mean monthly temperature.

was 4.9°C, the mean maximum air temperature of the hottest month (August) was 31.0°C (data from the Meteorological Station of Roma Macao, Ufficio Idrografico e Mareografico, Lazio Regional Agency, for the period 2006–14). During the study period (May–August 2015), the mean air temperature ( $T_a$ ) was 21.7±6°C, and total rainfall was 98.6 mm.

### Growth analysis

Plants were monitored every 8 days in the period Mav-August 2015 (i.e. 88 days). In each sampling day, measurements were carried out on 15 randomly selected plants per provenance. Seedling mortality was also recorded. The following parameters were monitored: plant height (H, cm), defined as the major distance from the soil level to the highest point of the plant; leaf length (Ll, cm) and width (Lw, cm), determined in each sampling occasion on 60 fully expanded young leaves per provenance; total number of leaves produced (n) and total number of internodes produced (n). The ratio between Lw and Ll (Lw/Ll) was used as a leaf shape index (Guzmán et al. 2009). Leaf production rate (LPR) was calculated according to Cochrane et al. (2015) as the natural log of the difference between the number of leaves at first sampling (May 2015) and the number of leaves at the end of the growth period (August 2015), divided by the number of days between the two time periods. Measurements were carried out until no significant differences in H between provenances were observed. Leaf mass area (LMA, mg·cm<sup>-2</sup>) was determined by the ratio between leaf dry mass and leaf area at the end of the study period on 60 fully expanded leaves per provenance.

Given the asymptotic form of *H* data, asymptotic non-linear models were used to describe H variations in function of time, following the methodology reported in Paine et al. (2012). In particular, the three-parameter logistic, the four-parameter logistic and the Gompertz functions were tested. The threeand four-parameter logistic models were implemented in R (R Development Core Team 2011) with the SSlogis and SSfpl functions, respectively (Pinheiro and Bates 2000). Gompertz models were implemented with the SSgompertz function. The fit of these growth functions allows estimation of: initial height  $(H_0)$ , growth rate of the function (r), higher asymptotic height (K) and lower asymptotic height (L). H data were logtransformed in order to reduce heteroscedasticity. The models were ranked by their value of Akaike Information Criterion (AIC). The model with the lowest AIC value (i.e.  $\Delta AIC = 0$ ) was selected as the best model.

Once the best model was selected, average predictions of H were generated following the procedure of Araújo *et al.* (2005). In particular, five random samples of the original H data, stratified per sampling day, were generated by using Statistica10 (Statsoft, USA). Five runs were made with the best model selected. In each run, the model was calibrated on the 70% random stratified sample of the original H data. The predictive accuracy of the model was evaluated on the remaining 30% of the H data by simple linear regression

analysis (i.e. Predicted vs. Observed values). The procedure was repeated for each species and provenance.

Models for each provenance were generated by the mean coefficient values ( $\pm$ SD). Averaging predictions is often preferred, since they give the lowest error (Ripley 1996). The obtained models ( $\pm$ SD) were then used to calculate RGR (cm·cm<sup>-1</sup>·day<sup>-1</sup>) as the derivative with respect to time of the functions used to predict height divided by current height, according to Paine *et al.* (2012).

### Temperature dependency of RGR<sub>max</sub>

The relationship between RGR and mean daily air temperature ( $T_{mean}$ , °C) was evaluated through the *Curve finder* function of CurveExpert 1.4 (Hyams Development, TN, USA). This function employs a large number of regression models (both linear and non-linear) and each curve fit is ranked according to its standard error and correlation coefficient. Once the best model was selected, the degree of temperature dependency of the maximum RGR (RGR<sub>max</sub>) per each provenance was evaluated through the relationship between RGR<sub>max</sub> and the coefficients of the best regression model.  $T_{mean}$  data have been supplied from the Meteorological Station of Roma Macao (Ufficio Idrografico e Mareografico, Lazio Regional Agency) for the period May–August 2015. The meteorological station stands 0.84 km far from the experimental site.

### RESULTS

Seedling mortality during the course of the experiment was generally low, ranging between 0 and 7% and it was observed during the first 3 weeks of growth analysis, without a clear pattern among the considered provenances.

The three-parameter logistic was best model to describe H variations in function of time for all the provenances (Table 2), with mean  $R^2$  ranging between 0.85 (±001) and 0.95 (±0.004) (online supplementary Table S1). The predictive ability of the models (i.e. Predicted vs. Observed values) is shown in online supplementary Table S2.  $H_{\text{max}}$  did not show significant differences between provenances for both *CM* and *CS* while it was 14% greater (P < 0.05) in *CES* than in *CEF* (Table 3, Fig. 2). The number of produced

internodes was positively correlated with  $H (R = 0.97 \pm 0.01, P < 0.0001)$  in all the provenances. LPR did not show significant differences between provenances in *CS* and *CE*, while it was significantly higher (by 23%) in *CMS* than in *CMSp* (Table 3). Leaf shape turns from lanceolate-elliptic (*Lw*/*Ll* = 0.35 ± 0.08) to linear-lanceolate (0.18 ± 0.06) in *CM*, from ovate (0.58 ± 0.12) to ovate-lanceolate (0.38 ± 0.01) in *CS*, while in *CE* leaf shape was ovate-lanceolate during all the study period with *Lw*/*Ll* ranging between 0.31 ± 0.02 and 0.40 ± 0.04. LMA did not show significant difference between provenances in each of the considered species (Table 3).

**Table 2:** model selection among asymptotic non-linear models used to describe height variations in function of time for: *Cistus monspeliensis* from S-W Spain (*CMSp*) and from Sardinia (*CMS*), *C. salvifolius* from S-W Spain (*CSSp*) and from Sardinia (*CSS*), *C. creticus* subsp. *eriocephalus* from Sardinia (*CES*) and from the Italian mainland (*CEF*)

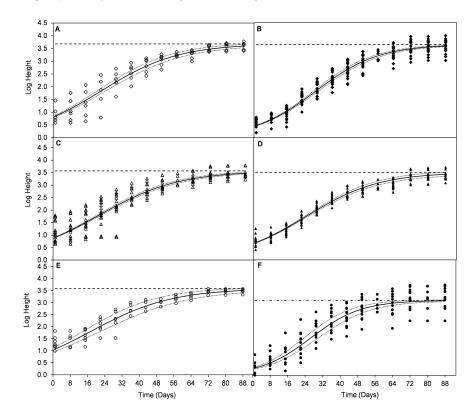
	Model	$\Delta AIC$
CMSp	Three-parameter logistic	0
	Gompertz	1.1
	Four-parameter logistic	2.38
CMS	Three-parameter logistic	0
	Four-parameter logistic	0.79
	Gompertz	43.06
CSSp	Three-parameter logistic	0
	Four-parameter logistic	1.01
	Gompertz	7.17
CSS	Three-parameter logistic	0
	Four-parameter logistic	1.77
	Gompertz	232.67
CES	Three-parameter logistic	0
	Four-parameter logistic	0.05
	Gompertz	37.68
CEF	Three-parameter logistic	0
	Four-parameter logistic	0.54
	Gompertz	5.37

Models are sorted by  $\Delta AIC$ .

Table 3: growth and foliar	parameters for Cistus monspeliensis	, C. salvifolius and C. creticus subs	p. eriocephalus from different provenances

	$H_{\rm max}$	RGR <sub>max</sub>	LMA	LPR	n internodes
CMSp	$3.68 \pm 0.04^{a}$	$0.052 \pm 0.003^{a}$	$8.6 \pm 1.7^{a}$	$0.0175 \pm 0.0003^{a}$	$23 \pm 1^a$
CMS	$3.64 \pm 0.02^{a}$	$0.064 \pm 0.002^{b}$	$8.4 \pm 2.2^{a}$	$0.0212 \pm 0.0001^{b}$	$19 \pm 1^a$
CSSp	$3.57 \pm 0.02^{a}$	$0.048 \pm 0.002^{a}$	$10.9 \pm 3.9^{a}$	$0.0186 \pm 0.0002^a$	$17 \pm 2^a$
CSS	$3.49 \pm 0.08^{a}$	$0.053 \pm 0.002^{a}$	$8.9 \pm 0.7^{a}$	$0.0175 \pm 0.0001^a$	$17 \pm 1^{a}$
CES	$3.59 \pm 0.04^{a}$	$0.047 \pm 0.005^{a}$	$10.3 \pm 0.7^{a}$	$0.0187 \pm 0.0001^a$	$16 \pm 1^a$
CEF	$3.17 \pm 0.03^{b}$	$0.069 \pm 0.004^{b}$	$11.2 \pm 0.9^{a}$	$0.0178 \pm 0.0005^a$	$18 \pm 1^a$

Mean values  $\pm$  SD of asymptotic height ( $H_{max}$ , log, n = 5), function-derived RGR<sub>max</sub> on a time basis (RGR<sub>max</sub>, cm·cm<sup>-1</sup> day<sup>-1</sup>, n = 5), LMA (mg·cm<sup>-2</sup>, n = 60), LPR and number of internodes produced are shown. Provenances are labeled as reported in Table 2. Different superscript letters indicate significant intra-specific differences (one-way ANOVA,  $P \le 0.05$ ).



**Figure 2:** height (log) variations in function of time (days) for: (**A**) *Cistus monspeliensis* from S-W Spain (*CMSp*) and (**B**) from Sardinia (*CMS*), (**C**) *C. salvifolius* from S-W Spain (*CSSp*) and (**D**) from Sardinia (*CSS*), (**E**) *C. creticus* subsp. *eriocephalus* from Sardinia (*CES*) and (**F**) from the Italian mainland (*CEF*). Solid and dashed curves are given by the parameterized functions ( $\pm$ SD, n = 5 per provenance) reported in online supplementary Table S1. Horizontal dashed lines show the predicted mean asymptotic height per each provenance (SD is reported in Table 3 and removed for clarity from the figure).

RGR<sub>max</sub> showed a delay of  $6\pm 3$  days in individuals from *eastward provenances* (i.e. *CMS, CSS* and *CEF*) compared to individuals from *westward provenances* (i.e. *CMSp, CSSp, CES*) (Fig. 3). RGR<sub>max</sub> was higher (P < 0.05) in *CEF* than in *CES* (0.069±0.006 and 0.047±0.005 cm·cm<sup>-1</sup>·day<sup>-1</sup>, respectively) (Table 3) while it was 10% (P > 0.05) and 23% (P < 0.05) higher in *CSS* and *CMS* than *CSSp* and *CMSp*, respectively.

The relationship between RGR and  $T_{\text{mean}}$  was described by the Gaussian Model ( $R = 0.89 \pm 0.03$ ) (Table 4, Fig. 4) in the form:

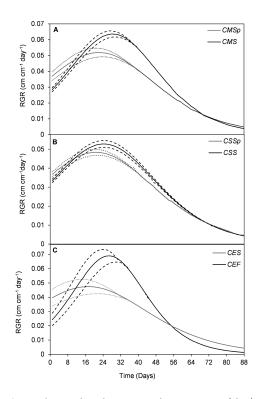
$$RGR = a \times e^{\left(-(b-T_{mean})\right)^{2}/(2 \times c^{2})}$$

where *a* is a constant, *b* represents the temperature at which  $RGR_{max}$  is reached ( $T_{max}$ ) (i.e. the horizontal asymptote of the function) and *c* the width of the pick in the curve, which reflects the  $T_{mean}$ -dependent relative change of RGR up to

RGR<sub>max</sub>, and can thus represent a measure of RGR temperature responsiveness (i.e. a lower value of *c* indicates a higher RGR temperature responsiveness) (Table 4). These coefficients were used to analyze the temperature dependency of RGR<sub>max</sub>.  $T_{max}$  and *c* were negatively correlated (R = -0.84, P < 0.0001).  $T_{max}$  was positively correlated with RGR<sub>max</sub> (slope = 0.01, R = 0.87, P < 0.0001) while *c* negatively (slope = -0.01, R = 0.97, P < 0.0001) (Fig. 5). On average, lower  $T_{max}$  (by 4%) and higher *c* (by 24%) were observed in individuals from *westward provenances* (i.e. *CMSp*, *CSS* and *CES*) than individuals from *eastward provenances* (*CMS*, *CSS* and *CEF*) (Table 4, Fig. 5).

#### DISCUSSION

The growth analysis for the considered *Cistus* species highlights both trait homeostasis and variations between provenances. In particular, leaf parameters (i.e. LPR and LMA) and the number of internodes produced do not show significant intra-specific differences. The only exception is a significantly higher LPR in *C. monspeliensis* from Sardinia (*CMS*)



**Figure 3:** function-derived RGRs on a time basis (RGR, cm-cm<sup>-1</sup>·day<sup>-1</sup>) for: (**A**) *Cistus monspeliensis*, (**B**) *C. salvifolius* and (**C**) *C. creticus* subsp. *eriocephalus*. Provenances are labeled as reported in Fig. 2. Solid and dashed curves are given by the derivative with respect to time of the parameterized functions reported in online supplementary Table S1 (±SD, n = 5 per provenance) divided by current height.

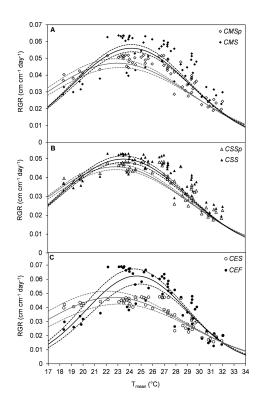
than from Spain (*CMSp*) which reflects a greater (by 21%, P > 0.05) number of internodes produced in *CMS*. Moreover, a very low seedling mortality during the first weeks was observed. Hanley and Fenner (1997) show similar results for other *Cistus* species grown with a different nutrient supply. In fact, seedling mortality in *Cistus* species is known to be related to short stressful events within the first weeks after establishment (Quintana *et al.* 2004). Actually, during our study period, stress events did not occur since the mean monthly temperatures did not exceed the mean temperatures for the period 2006–14. Moreover, plants were regularly watered to reduce seedling mortality.

Differences were observed in  $H_{max}$ , which decreased in plants from eastward provenances (i.e. CEF, CMS and CSS) in respect to westward provenances. This result can be justified by analyzing the different responses of  $\mathrm{RGR}_{\mathrm{max}}$  to  $T_{\mathrm{mean}}$  at the intra-specific level. Individuals from eastward provenances have a higher  $RGR_{max}$  (on average by 26%) that is reached at a lower *c* value and at a higher *b* (i.e. higher  $T_{\text{max}}$ ). However, the linear regression RGR<sub>max</sub> vs. T<sub>max</sub> shows intra-specific differences in  $T_{\text{max}}$ .  $\Delta T_{\text{max}}$  is 2.03°C in CE, followed by CM  $(\Delta T_{\rm max} = 1.23^{\circ}{\rm C})$  and CS  $(\Delta T_{\rm max} = 0.64^{\circ}{\rm C})$ . Since  $T_{\rm max}$  and c are negatively correlated, the differences in  $T_{\text{max}}$  result in a reduction of c by 32%, 13% and 12% in CEF, CMS and CSS, respectively, compared to their westward counterparts. This highlights a higher temperature responsiveness of RGR in individuals from eastward provenances, as well as a narrower temperature window within their RGR can be maximized. Villar et al. (2005) argue that a different response to changing environmental conditions, such as temperature, light or soil moisture, have to result in different temporal changes in species RGRs during early growth stages. In our experiment, soil moisture was not limiting and light had a marginal effect in consideration of the high correlation coefficient for the regression RGR- $T_{mean}$  (ranging between 0.84 and 0.91). This suggests that the different  $T_{\text{mean}}$  responsiveness among the considered provenances drive to the slight delay in reaching RGR<sub>max</sub> for eastward provenances. Similar findings are reported by Skálová et al. (2016) which highlight temperature as the

**Table 4:** values for the parameters for the Gaussian model describing the relationship between function-derived RGR on a time basis (RGR, cm-cm<sup>-1</sup>·day<sup>-1</sup>) and daily mean air temperature ( $T_{meanv}$  °C)

Equation	$y = a \times e^{\left(-(b-x)^2/(2 \times c^2)\right)}$	$y = a \times e^{\left(-(b-x)^2/(2\kappa^2)\right)}$									
	a	b	с	R	n						
CMSp	0.051 (±0.003)	23.80 (±0.20)	6.18 (±0.06)	0.91 (±0.01)	3						
CMS	0.058 (±0.002)	24.97 (±0.15)	5.33 (±0.06)	0.84 (±0.01)	3						
CSSp	0.048 (±0.001)	23.5 (±0.10)	6.32 (±0.06)	0.91 (±0.01)	3						
CSS	0.050 (±0.002)	23.47 (±0.06)	5.56 (±0.06)	0.91 (±0.02)	3						
CES	0.047 (±0.004)	22.87 (±0.50)	6.52 (±0.09)	0.89 (±0.02)	3						
CEF	0.062 (±0.005)	24.63 (±0.25)	4.40 (±0.02)	0.86 (±0.04)	3						

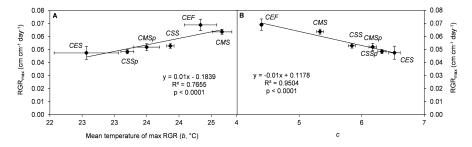
Mean values  $\pm$  SD (n = 3 per provenance) of the correlation coefficient (R) is also shown.



**Figure 4:** relationship between daily function-derived RGRs on a time basis (RGR, cm·cm<sup>-1</sup>·day<sup>-1</sup>, n = 88) and mean daily air temperature ( $T_{mean}$ , °C) for: (**A**) *Cistus monspeliensis*, (**B**) *C. salvifolius* and (**C**) *C. creticus* subsp. *eriocephalus*. Provenances are labeled as reported in Fig. 2. Solid and dashed curves are given by the parameterized equations ( $\pm$ SD, n = 3 per provenance) reported in Table 4.

main determinant of common ragweed's growth capacity. Moreover, plotting RGR against *H* and comparing the curves in the same range of height (data not shown), RGR is always higher in eastward than westward provenances, confirming that plants from eastward tend to be fast-growing in a shorter time due to a narrower temperature window (i.e. at higher temperatures). A simple view of the effects of higher temperature on plant size is that the stimulation of growth of existing meristems/organs causes faster development but the duration of phases is shortened (Morison and Lawlor 1999). Thus, the time to supply the assimilated to the growing organs decreases resulting in fewer and smaller organs which determine a smaller size (Morison and Lawlor 1999). This fits the observed trend of the  $H_{\text{max}}$  decrease associated to the higher RGR<sub>max</sub> moving eastward, nevertheless, the differences in  $\Delta T_{\text{max}}$  and *c* reflect a lower sensitivity to  $T_{\text{mean}}$  for CM and CS, explaining why these species do not show significant intra-specific differences in  $H_{max}$ . Moreover, the lower  $H_{\text{max}}$  in response to a higher RGR temperature responsiveness up to RGR<sub>max</sub> deserves particular concern considering that during early growth stages, Cistus spp. have a low competitive ability for light (Quintana et al. 2004). Niinemets (2015) highlights that the mean annual temperature is positively correlated with the longitude (R = 0.367, n = 323, P < 0.001) in the Mediterranean basin, justifying that eastern individuals reach RGR<sub>max</sub> at lower *c* and at higher  $T_{max}$ . Considering that this is associated to a slight delay in reaching RGR<sub>max</sub>, this confirms that the growth period may be shortened for the eastern plants of the selected species. The multiple regression analysis confirms that RGR<sub>max</sub> is dependent on the longitude.

Thus, the forecasted increase of air temperature in the Mediterranean basin (Giorgi and Lionello 2008) could alter the highlighted trade-off (i.e.  $RGR_{max}$  vs.  $T_{max}$ , c). In particular, the increase in temperature could result in a higher  $RGR_{max}$  in a shorter time resulting in an even smaller size. This can alter the competitive ability of the selected species since plant height



**Figure 5:** linear regressions analysis between: (**a**)  $\text{RGR}_{\text{max}}$  (cm·cm<sup>-1</sup>·day<sup>-1</sup>) and the value of mean daily temperature to reach  $\text{RGR}_{\text{max}}$  (mean daily temperature for  $\text{RGR}_{\text{max}}$  °C), corresponding to the coefficient *b* reported in Table 4, and (**b**)  $\text{RGR}_{\text{max}}$  (cm·cm<sup>-1</sup>·day<sup>-1</sup>) and the relative change of RGR up to  $\text{RGR}_{\text{max}}$ , corresponding to the coefficient *c* reported in Table 4. Provenances are labeled as reported in Fig. 2 (pooled data for all the considered provenances, *n* = 18, *P* < 0.0001).

is allometrically related to biomass, which in turn is strongly correlated with the fitness (Ackerly *et al.* 2000). Cochrane *et al.* (2015) argue that species developing under Mediterranean conditions can buffer the increase in air temperature by the early seedling emergence in cool winter months. This seems unlikely for *Cistus* species since cold treatments do not increase *Cistus* spp. germination either in greenhouse or field experiments, even if heat pre-treatments are imposed (Nadal *et al.* 2002; Olmez *et al.* 2007a,b). Moreover, high seedling mortality is observed in winter for *Cistus* spp. (Quintana *et al.* 2004), suggesting that seedling establishment and the early growth for the selected species could fall mainly in autumn and spring.

From an ecological point of view, a lower c to reach RGR<sub>max</sub> when temperature window is narrower represents a mechanism that favors seedling recruitment to a great extent under Mediterranean conditions where the optimum period for plant growth is shortened by both winter chilling temperatures and summer drought (Cochrane et al. 2015; El Aou-Ouad et al. 2015; Quintana et al. 2004). This is particularly true for Cistus spp., which develop in fire prone environments where the seedlings establishment window after fire might be rather narrow, and potentially restricted to the first year after disturbance (Quintana et al. 2004). In conclusion, our results confirm our working hypothesis as the Cistus species investigated show a provenance dependent behavior in maximizing RGR during early growth stages partially relying on the tradeoff RGR<sub>max</sub> vs. T<sub>max</sub>, c during the favorable period, be it before winter or the onset of summer drought.

#### CONCLUSIONS

The results of this study reveal intra-specific variability in temperature dependency of RGR<sub>max</sub> during the early growth stages in three Cistus species. Despite species-specific responses are highlighted, individuals from eastward provenances show a higher RGR temperature responsiveness up to  $RGR_{max}$  than westward provenances. This difference is related to a narrower temporal and temperature window in which maximize RGR moving eastward. Nevertheless, a greater temperature sensitivity of RGR up to  $RGR_{max}$  leads to a reduced  $H_{max}$  reflecting that the length of the developmental phase is affected by the extent of RGR temperature responsiveness. Since our experiment was carried out under not stressful conditions (i.e. not limiting water, nutrients and light availability), we conclude that variations in temperature responsiveness of RGR up to RGR<sub>max</sub>, as well as its extent, have a significant role in shaping the early growth for the selected species. Moreover, the highlighted variations appear to be genetically fixed and were not dependent from the species.

According to the ecology of *Cistus* spp., our findings quantitatively define provenance related strategies by which the selected species cope with daily air temperature variations during early growth and provide a parameter that summarize the temperature responsiveness of RGR up to  $RGR_{max}$  for the three considered species.

### SUPPLEMENTARY MATERIAL

Supplementary material is available at *Journal of Plant Ecology* online.

### FUNDING

'Avvio alla Ricerca 2015' prot. C26N15F3P4 from Sapienza University of Rome for the year 2015.

#### ACKNOWLEDGEMENTS

The authors want to thank Prof. Gianluigi Bacchetta and the Sardinian Germplasm Bank (BG-SAR) for suppling seed material, Dr M. F. Crescente and Dr L. Varone for constructive comments on earlier drafts and the anonymous reviewer for his suggestions to improve the manuscript.

Conflict of interest statement. None declared.

#### REFERENCES

- Abbate Edlmann ML, De Luca L, Lazzeri S (1994) Atlante anatomico degli alberi ed arbusti della macchia mediterranea. In *Relazioni e monografie agrarie subtropicali e tropicali*. Nuova Serie 114, Istituto Agronomico per l'Oltremare, Firenze.
- Ackerly DD, Dudley SA, Sultan SE, et al. (2000) The evolution of plant ecophysiological traits: recent advances and future directions. *BioScience* **50**:979–95.
- Araújo MB, Pearson RG, Thuiller W, et al. (2005) Validation of species–climate impact models under climate change. Global Change Biol 11:1504–13.
- Aronne G, De Micco V (2001) Seasonal dimorphism in the Mediterranean Cistus incanus L. subsp. incanus. Ann Bot (London) 87:789–94.
- Atkin OK, Loveys BR, Atkinson LJ, et al. (2006) Phenotypic plasticity and growth temperature: understanding interspecific variability. J Experiment Bot 57:267–81.
- Bacchetta G, Bueno Sanchez A, Fenu G, et al. (eds) (2008) Conservación ex situ de plantas silvestres. Principado de Asturias /La Caixa.
- Bond WJ, van Wilgen BW (1996) Surviving fires vegetative and reproductive responses. In Bond WJ, van Wilgen BW (eds). *Fire and Plants*. London: Chapman and Hall, 34–51.
- Catoni R, Gratani L, Varone L (2012) Physiological, morphological and anatomical trait variations between winter and summer leaves of *Cistus* species. *Flora* 207:442–9.
- Cochrane JA, Hoyle GL, Yates CJ, et al. (2015) Climate warming delays and decreases seedling emergence in a Mediterranean ecosystem. Oikos 124:150–60.
- de Dato GD, Micali M, Jaoudéc RA, et al. (2013) Earlier summer drought affects leaf functioning of the Mediterranean species Cistus monspeliensis L. Environment Experiment Bot 93:13–9.
- Delgado JA, Serrano JM, López F, et al. (2008) Seed size and seed germination in the Mediterranean fire-prone shrub Cistus ladanifer. Plant Ecol 197:269–76.
- El Aou-Ouad H, Florez-Sarasa I, Ribas-Carbó M, et al. (2015) Tradeoffs between seedling growth, plant respiration and water-use efficiency in two Mediterranean shrubs *Rhamnus alaternus* and *Rhamnus ludovici-salvatoris. Photosynthetica* **53**:537–46.

Puglielli et al. | Temperature responsiveness of seedlings maximum relative growth rate

- Farley RA, McNeilly T (2000) Diversity and divergence in *Cistus salvifolius* (L.) populations from contrasting habitats. *Hereditas* 132:183–92.
- Fernández-Mazuecos M, Vargas P (2010) Ecological rather than geographical isolation dominates Quaternary formation of Mediterranean Cistus species. Mol Ecol 19:1381–95.
- Giorgi F (2006) Climate change hot-spots. Geophys Res Lett 33:L08707.
- Giorgi F, Lionello P (2008) Climate change projections for the Mediterranean region. *Glob Planet Change* 63:90–104.
- Gratani L, Crescente MF (1997) Phenology and leaf adaptive strategies of Mediterranean maquis plants. *Ecol Mediterr* 23:11–9.
- Gratani L, Crescente MF, Fabrini G, et al. (2008) Growth pattern of Bidens cernua L.: relationships between relative growth rate and its physiological and morphological components. *Photosynthetica* 46:179–84.
- Guzmán B, Lledó MD, Vargas P (2009) Adaptive radiation in Mediterranean Cistus (Cistaceae). PLoS ONE 4:1–13.
- Hanley ME, Fenner M (1997) Seedling growth of four fire-following Mediterranean plant species deprived of single mineral nutrients. *Funct Ecol* 11:398–405.
- Lambers H, Chapin FS III, Pons TL (1998) Plant Physiological Ecology, 3rd edn. New York: Springer.
- Larcher W (2000) Temperature stress and survival ability of Mediterranean sclerophyllous plants. *Plant Biosyst* 134:279–95.
- Loveyes BR, Scheurwater I, Pons TL, et al. (2002) Growth temperature influences the underlying components of relative growth rate: an investigation using inherently fast- and slow-growing plant species. Plant Cell Environ 25:975–87.
- Morison JIL, Lawlor DW (1999) Interactions between increasing CO<sub>2</sub> concentration and temperature on plant growth. *Plant Cell Environ* 22:659–82.
- Nadal P, Sanchis E, Perez-Garcia F, et al. (2002) Effect of dry-heat, soaking in distilled water and gibberellic acid on the germination of Cistus clusii, C. monspeliensis and C. salvifolius seeds. Seed Sci Technol 30:63–9.
- Niinemets Ü (2015) Is there a species spectrum within the worldwide leaf economics spectrum? Major variations in leaf functional traits in the Mediterranean sclerophyll *Quercus ilex. New Phytol* 205:79–96.
- Olmez Z, Gokturk A, Temel F (2007a) Effects of some pretreatments on seed germination of nine different drought-tolerant shrubs. *Seed Sci Technol* **35**:75–87.
- Olmez Z, Temel F, Gokturk A, et al. (2007b) Effect of cold stratification treatments on germination of drought tolerant shrubs seeds. J Environ Biol 28:447–53.

- Paine TCE, Marthews TR, Vogt DR, et al. (2012) How to fit nonlinear plant growth models and calculate growth rates: an update for ecologists. Methods Ecol Evol 3:245–56.
- Pela Z, Gerasopoulos D, Maloupa E (2000) The effects of heat pretreatments and incubation temperature on germination of *Cistus creticus* seeds. *Acta Horticult (ISHS)* **541**:365–72.
- Pignatti S (1982) Flora d'Italia. Bologna, Italy: Edagricole.
- Pinheiro J, Bates D (2000) Mixed-Effects Models in S and S-PLUS. New York: Springer Verlag.
- Quézel P (1985) Definition of the Mediterranean region and the origin of its flora. In Gómez-Campo C (ed). *Plant Conservation in the Mediterranean Area*. Dordrecht, the Netherlands: Dr W. Junk, 9–24.
- Quintana JR, Cruz A, Fernández-González F, et al. (2004) Time of germination and establishment success after fire of three obligate seeders in a Mediterranean shrubland of central Spain. J Biogeogr 31:241–9.
- R Core Team (2011). R: A Language and Environment for Statistical Computing. Vienna, Austria: R Foundation for Statistical Computing. http://www.R-project.org/.
- Ripley BD (1996) Pattern Recognition and Neural Networks. Cambridge: Cambridge University Press.
- Roy J, Sonie L (1992) Germination and population dynamics of *Cistus* species in relation to fire. J Appl Ecol 29:647–55.
- Simões M, Madeira M, Gazarini L (2009) Ability of Cistus L. shrubs to promote soil rehabilitation in extensive oak woodlands of Mediterranean areas. Plant Soil 323:249–65.
- Skálová H, Moravcová L, Dixon AFG, et al. (2016) Effect of temperature and nutrients on the growth and development of seedlings of an invasive plant. AOB Plants 7:plv044. doi:10.1093/aobpla/ plv044.
- Tavşanoğlu C, Çatav ŞS (2012) Seed size explains within-population variability in post-fire germination of *Cistus salvifolius*. Ann Bot Fenn 49:331–40.
- Tutin TG, Heywood VH, Burges NA, et al. (1980) Flora Europaea, VolII. Cambridge: Cambridge University Press.
- Vile D, Shipley B, Garnier E (2006) Ecosystem productivity can be predicted from potential relative growth rate and species abundance. *Ecol Lett* 9:1061–7.
- Villar R, Marañón T, Quero JL, et al. (2005) Variation in relative growth rate of 20 Aegilops species (Poaceae) in the field: the importance of net assimilation rate or specific leaf area depends on the time scale. Plant Soil 272:11–27.

# Supplementary material

## Table S1

Parametrized equations (three-parameter logistic) used to describe height (H) variations in function of time (t) for *C. monspeliensis* from S-W Sapin (*CMSp*) and from Sardinia (*CMS*), *C. salvifolius* from S-W Spain (*CSSp*) and from Sardinia (*CSS*), *C. creticus* subsp. *eriocephalus* from Sardinia (*CES*) and from the Italian mainland (*CEF*). Coefficients are shown as mean values  $\pm$  SD of five replicates generated by random samples stratified per sampling day of original H data. Coefficients of determination (R<sup>2</sup>) are also shown.

	Three-parameter logistic	$\mathbb{R}^2$	n
CMSp	$H = 3.016[\pm 0.146] / 0.818[\pm 0.032] + 2.866[\pm 0.030] e^{-(0.056[\pm 0.002]^*t)}$	0.87±0.008	5
CMS	$H = 1.595 \ [\pm 0.04] \ / \ 0.438 [\pm 0.009] + 3.203 [\pm 0.002] \ e^{-(0.069 [\pm 0.001]^* t)}$	0.95±0.004	5
CSSp	$H = 3.118[\pm 0.061] / 0.873[\pm 0.015] + 2.693[\pm 0.014] e^{-(0.054[\pm 0.001]*t)}$	0.86±0.008	5
CSS	$H = 2.275[\pm 0.03] / 0.652[\pm 0.009] + 2.837[\pm 0.099] e^{-(0.060[\pm 0.0006]*t))}$	0.95±0.004	5
CES	$H = 3.700[\pm 0.354] / 1.029[\pm 0.087] + 2.564[\pm 0.005] e^{-(0.052[\pm 0.004]*t)}$	0.93±0.005	5
CEF	$H = 0.908[\pm 0.122] / 0.286[\pm 0.040] + 2.889[\pm 0.063] e^{-(0.087[\pm 0.004]*t)}$	0.85±0.01	5

# Table S2

Simple linear regressions between observed and predicted height values for the models reported in Table 2. Coefficients are shown as mean values  $\pm$  SD (n = 5). Coefficients of determination (R<sup>2</sup>) are also shown. Provenances are labelled as reported in Table S1.

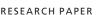
	Predicted vs Observed values	R <sup>2</sup>	n
CMSp	$Pred = 0.05[\pm 0.24] + 0.99[\pm 0.07] * Obs$	0.96±0.02	5
CMS	$Pred = 0.16[\pm 0.04] + 0.97[\pm 0.02] *Obs$	0.95±0.01	5
CSSp	$Pred = 0.27[\pm 0.05] + 0.94[\pm 0.01] * Obs$	0.88±0.02	5
CSS	$Pred = 0.14[\pm 0.05] + 0.96[\pm 0.02] *Obs$	0.96±0.01	5
CES	$Pred = 0.42[\pm 0.22] + 0.87[\pm 0.08] * Obs$	0.94±0.01	5
CEF	$Pred = 0.18[\pm 0.14] + 1.01[\pm 0.09] *Obs$	0.88±0.03	5

# Chapter 3

Provenance effect on carbon assimilation, photochemistry and leaf morphology in Mediterranean *Cistus* species under chilling stress

## **Brief preface**

Following early growth, *Cistus* seedlings establishment relies on their ability to sequentially face the main limiting factors of the Mediterranean climate, winter chilling and summer drought. **Chapter 3** deals with the former and provides an insight on how these species respond to chilling as well as they resume their physiological activity when favorable conditions are restored. The evidence highlights a complex mechanism that involves diachronic leaf trait adjustments that are parameter-dependent. Ultimately, the findings demonstrate the existence of different functional leaf 'populations' in *Cistus* spp. which further extend the current understanding of winter leaves structuring and functioning. Such leaf functional differentiation allows to minimize leaf construction costs and provides a resilience mechanism in the transition from winter to spring season.



# Provenance effect on carbon assimilation, photochemistry and leaf morphology in Mediterranean *Cistus* species under chilling stress

G. Puglielli<sup>1,</sup>\* (D, F. J. Cuevas Román<sup>2,</sup>\*, R. Catoni<sup>1</sup>, J. M. Moreno Rojas<sup>2</sup>, L. Gratani<sup>1</sup> & L. Varone<sup>1</sup> 1 Department of Environmental Biology, Sapienza University of Rome, Rome, Italy

2 Instituto de Investigación y Formación Agraria y Pesquera (IFAPA), Córdoba, Spain

#### Keywords

Leaf dry matter content; leaf thickness; photosynthesis; stable carbon isotope ratio...

#### Correspondence

G. Puglielli, Department of Environmental Biology, Sapienza University of Rome, P.le A. Moro 5, 00185 Rome, Italy. E-mail: giacomo.puglielli@uniroma1.it

\*These authors contributed equally to this work.

#### Editor

R. Leegood

Received: 10 February 2017; Accepted: 12 April 2017

doi:10.1111/plb.12574

#### ABSTRACT

- The potential resilience of shrub species to environmental change deserves attention in those areas threatened by climate change, such as the Mediterranean Basin. We asked if leaves produced under different climate conditions through the winter season to spring can highlight the leaf traits involved in determining potential resilience of three *Cistus* spp. to changing environmental conditions and to what extent intraspecific differences affect such a response.
- We analysed carbon assimilation, maximum quantum efficiency of PSII photochemistry (*F<sub>v</sub>*/*F<sub>m</sub>*) and leaf morphological control of the photosynthetic process in leaves formed through the winter season into spring in *C. creticus* subsp. *eriocephalus* (CE), *C. salvifolius* (CS) and *C. monspeliensis* (CM) grown from seed of different provenances under common garden conditions.
- Intraspecific differences were found in F<sub>v</sub>/F<sub>m</sub> for CE and CS. Carbon assimilationrelated parameters were not affected by provenance. Moreover, our analysis highlighted that the functional relationships investigated can follow seasonal changes and revealed patterns originating from species-specific differences in LMA arising during the favourable period.
- Cistus spp. have great ability to modify the structure and function of their leaves in the mid-term in order to cope with changing environmental conditions. The F<sub>v</sub>/F<sub>m</sub> response to chilling reveals that susceptibility to photoinhibition is a trait under selection in Cistus species. Concerning carbon assimilation, differing ability to control stomatal opening was highlighted between species. Moreover, seasonal changes of the functional relationships investigated can have predictable consequences on species leaf turnover strategies.

#### INTRODUCTION

During the winter season, Mediterranean plant species can experience stressful conditions due to a combination of high irradiance and suboptimal growth air temperatures (i.e., 0-10 °C; Niinemets 2016; Varone et al. 2015). In fact, winter chilling causes a depression of 1/3 to 2/3 of the annual maximum rate of the photosynthetic activity (Larcher 2000; see Flexas et al. 2014 for review), thus representing a selection pressure for Mediterranean species (Grant & Incoll 2005). Nevertheless, in Mediterranean ecosystems with a relatively warm climate plant performance during winter has been poorly studied, perhaps due to summer drought constraints being more conspicuous (Oliveira & Peñuelas 2004). These authors argued that even the mild temperatures of Mediterranean winters might be too low for some plant species that have to cope with wide thermal amplitudes over the year. Although the response to chilling has often been suggested to depend on intraspecific differences (Larcher 2000), this has frequently been ignored (Grant & Incoll 2005). Nevertheless, there is some evidence that morphological and physiological variations exist between

populations of some Mediterranean species, both along large climate gradients (Villar-Salvador *et al.* 1997; Niinemets 2015; González-Zurdo *et al.* 2016) and within smaller geographic areas (Díaz Barradas *et al.* 1999; Grant & Incoll 2005). However, a limited number of common garden experiments (*e.g.*, Lauteri *et al.* 1997; Valladares & Pearcy 1997; Oleksyn *et al.* 2000a,b; Balaguer *et al.* 2001) have been conducted to distinguish if such variations can be referred as 'ecotypic' or 'plastic' sources of variation between species populations within the Mediterranean Basin (Grant & Incoll 2005).

Shrub species are the dominant life form in Mediterranean ecosystems and their potential resilience to environmental change deserves particular attention in those areas threatened by climate change (Grant & Incoll 2005). The genus *Cistus* comprises 21 species that are summer drought semi-deciduous shrubs with a predominantly Mediterranean distribution (Guzman *et al.* 2009). They are representative of the early successional stages in shrublands of the Mediterranean Basin (de Dato *et al.* 2013; Puglielli *et al.* 2017a). Moreover, *Cistus* spp. are found in a wide range of habitats (Nuñez-Olivera *et al.* 1996; Puglielli *et al.* 2017b), hence representing a good test-bed

to address the extent of population differences in the ecophysiological response to limiting factors such as Mediterranean winter chilling. Overall, under moderate chilling, *Cistus* spp. are reported to maintain high rates of photosynthesis, with a large amount of energy dissipated through carbon assimilation (Harley *et al.* 1987; Nuñez-Olivera *et al.* 1996; García-Plazaola *et al.* 2000; Oliveira & Peñuelas 2000, 2002, 2004), very low down-regulation of maximum PSII efficiency ( $F_v/F_m$ ) and fine environmental modulation of the xanthophyll cycle (García-Plazaola *et al.* 2000). However, permanent photodamage (*i.e.*,  $F_v/F_m$  drop) has also been recorded during winter in *Cistus creticus* subsp. *eriocephalus* even if biosynthesis of anthocyanins was increased (Zeliou *et al.* 2009).

Cistus spp. also have two different leaf cohorts within a year (i.e., winter and summer leaves; Aronne & De Micco 2001). Moreover, according to Gratani & Bombelli (1999) and Oliveira & Peñuelas (2004), Cistus spp. show an increase in leaf mass to area (LMA) under chilling. A larger LMA implies higher construction cost per unit leaf area (González-Zurdo et al. 2016), mainly deriving from its negative relationship with instantaneous carbon assimilation (Reich et al. 1997; Niinemets & Sack 2006; González-Zurdo et al. 2016; Niinemets 2016). This is paid back in terms of leaf longevity, which leads to important trade-offs between productivity and persistence (Reich 2014; González-Zurdo et al. 2016). However, Cistus spp. are characterised by a mean leaf longevity of about 6 months (Correia et al. 1992; Gratani & Bombelli 1999; Oliveira & Peñuelas 2000), suggesting that leaf morphological changes during winter may not be related to differences in instantaneous carbon assimilation.

In this context, the aim of our study was to investigate Cistus spp. intraspecific variability in leaf structural and functional traits in the medium term (months), covering winter and spring periods. Moreover, we wanted to explore the extent to which changes in leaf morphology control the photosynthetic process. To achieve this goal, three Cistus spp. from different provenances and grown under common garden conditions were used. According to Niinemets (2016) few data are available on the effects of low temperature on foliage differentiation at the intraspecific level. Thus, analysing leaves from four climatically different experimental periods can provide useful information on the potential resilience of the selected species to changing environmental conditions. In particular, questions include: (i) considering the uncertainty reported in the literature for F<sub>v</sub>/F<sub>m</sub> response to chilling, can we expect intraspecific differences in this parameter; (ii) given that carbon assimilation is reported as an efficient method to dissipate excess energy under chilling in Cistus species, do carbon assimilationrelated parameters show intraspecific differences; and (iii) are the expected changes in leaf morphology throughout the winter season related to changes in instantaneous carbon assimilation, since Cistus leaves have a short leaf life-span?

#### MATERIAL AND METHODS

#### Plant material and study area

For this study, three widespread *Cistus* spp., namely *C. mon-speliensis* (CM), *C. salvifolius* (CS) and *C. creticus* subsp. *erio-cephalus* (CE), were selected. Seeds from different provenances (n = 100 per species) were obtained from the Sardinian

Germplasm Bank (BG-SAR). CM seeds were collected in south Spain (referred as CMSp, Loc. Pantano Quebrajano, 37°37'57.7" N, 03°43'43.9" W, Andalucía) and Sardinia (referred as CMS, Loc. Guspini, 39°32'32" N, 8°38'02" E, Medio Campidano). CS seeds were collected in southwest Spain (referred as CSSp, Loc. Huelva, 37°15'41" N, 6°57'54" W, Andalucia) and Sardinia (referred as CSS, Loc. Portixeddu, 39°26'32" N, 8°24'37" E, Carbonia-Iglesias). CE seeds were collected in Sardinia (referred as CES, Loc. Portixeddu, 39°26'32" N, 8°24'37" E, Carbonia-Iglesias) and on the Italian mainland (referred as CEF, Loc. Foce del Garigliano, 41°13'23" N, 13°45'45" E, Caserta). CE seeds from the Italian mainland were chosen because the species is not present in Spain. Details on seed germination protocols are reported in Puglielli et al. (2017b). The experiment was carried out under natural conditions inside the Botanical Garden of Sapienza University, Rome (41°53'33" N, 12°27'54" E, 17 m a.s.l.). For each species and provenance, 2-year-old plants were selected. This plant age is important since the first 2 years after seedling establishment are critical for determining the successful recovery of Cistus spp. populations in the natural environment (Quintana et al. 2004).

#### EXPERIMENTAL PROCEDURE

Thirty-six plants were arranged in a completely randomised design (CRD) with six replicates per species and provenance (i.e., replicates assigned completely at random to independent experimental subjects), and watered to prevent water stress in the absence of rainfall, following Puglielli et al. (2017b). The stable, medium-term (months) adjustments of leaf gas exchange, chlorophyll fluorescence, stable carbon isotope composition and leaf morphological parameters (Table 1) through winter chilling and spring recovery were investigated. In order to test for differences in acclimation of leaves to changing environmental conditions, we first marked branches (three per plant) and then followed leaf evolution. The leaves were considered fully expanded when they reached a horizontal position (i.e., ca. 0°; Oliveira & Peñuelas 2002). Measurements were thus carried out on fully expanded apical leaves (one leaf per each marked branch). The sampling dates defined four experimental periods (EP; Figure S1, Table 2) when the sampled leaves formed. The first period (EPI) lasted from mid-November to mid-December 2015 with a mean air temperature  $(T_M,$ °C) of 10.15 °C and global radiation (GR, W·m<sup>-2</sup>) of 486 W·m<sup>-2</sup>. The second period (EPII) lasted from mid-December 2015 to the end of January 2016 ( $T_{\rm M} = 7.95 \,^{\circ}\text{C}$ , GR = 618  $W \cdot m^{-2}$ ). The third period (EPIII) lasted from the beginning of February to the beginning of March 2016  $(T_{\rm M} = 10.99 \text{ °C}, \text{ GR} = 421 \text{ W} \cdot \text{m}^{-2})$ . The fourth period (EPIV) lasted from the beginning of March to the beginning of April 2016  $(T_{\rm M} = 12.70 \text{ °C}, \text{ GR} = 571 \text{ W} \cdot \text{m}^{-2})$  when recovery occurred. Climate data were obtained from the meteorological station in the Botanical Garden of Sapienza University, Rome.

#### Gas exchange

Gas exchange measurements were performed at midday using an infrared gas analyser in an open system (LCpro+; ADC, Hoddesdon, UK), equipped with a 6.25 cm<sup>2</sup> leaf chamber (PLC, Parkinson leaf chamber). Net photosynthesis per unit

#### Intraspecific Cistus responses to chilling

Table 1. List of leaf traits considered in this study. Abbreviations, units, sampling size per provenance (n, plants) and main role of the considered traits in plant functioning are shown.

Trait	Abbreviation	Unit	n	Functional role
Leaf area	LA	m <sup>2</sup>	6	Photosynthetic organ size
Fresh weight	FW	g	6	Photosynthetic organ size
Turgid weight	TW	g	6	Photosynthetic organ size
Dry mass	DM	g	6	Photosynthetic organ size
Leaf mass per area	LMA	g⋅m <sup>-2</sup>	6	Light and carbon acquisition and water use
Leaf dry matter content	LDMC	mg•g <sup>−1</sup>	6	Carbon acquisition and water use
Leaf thickness	LT	μm	6	Light and carbon acquisition
Saturated net photosynthesis per unit leaf area	Aa	µmol (CO <sub>2</sub> ) m <sup>-2</sup> ·s <sup>-1</sup>	6	Carbon acquisition
Saturated net photosynthesis per unit leaf dry mass	Am	nmol (CO <sub>2</sub> ) g <sup>-1</sup> ·s <sup>-1</sup>	6	Carbon acquisition
Stomatal conductance	$g_{\rm s}$	mol (H <sub>2</sub> O) m <sup>-2</sup> ·s <sup>-1</sup>	6	Carbon acquisition and water use
Leaf transpiration	Ε	mmol (H <sub>2</sub> O) m <sup>-2</sup> ·s <sup>-1</sup>	6	Carbon acquisition and water use
Intrinsic water use efficiency	iWUE	µmol (CO <sub>2</sub> ) mol (H <sub>2</sub> O) <sup>-1</sup>	6	Carbon acquisition and water use
Apparent carboxylation efficiency	Ce		6	Carbon acquisition
Intercellular to ambient [CO <sub>2</sub> ] ratio	$C_i/C_a$		6	Carbon acquisition and water use
Isotopic carbon fraction	δ <sup>13</sup> C	%	6	Carbon acquisition and water use efficiency
Maximum quantum efficiency of PSII photochemistry	F <sub>v</sub> /F <sub>m</sub>		6	Light acquisition and use
Ratio between variable and basal fluorescence	$F_{\rm v}/F_{\rm 0}$		6	Light acquisition and use

**Table 2.** Climate characteristics of the experimental periods (EP): mean daily air temperature ( $T_{M}$ , °C), global radiation (GR, W·m<sup>-2</sup>), photosynthetic photon flux density (PPFD,  $\mu$ mol·m<sup>-2</sup>·s<sup>-1</sup>), sum of precipitation (P, mm) and air relative humidity (RH, %).

	<i>Т</i> <sub>М</sub> (°С)		GR (W⋅m <sup>-2</sup> )		PPFD (µmol∙m <sup>−2</sup>	-s <sup>-1</sup> )	P (mm)	RH (%)	
	Min	Max	Avg	Max	Avg	Max	Avg	Sum	Avg
EPI	5.79	17.25	10.15	997.36	485.86	1257	313	0.6	81.86
EPII	3.75	15.16	7.95	1092.26	617.71	1252	287	3.2	80.34
EPIII	6.21	17.40	10.99	951.53	421.42	2001	469	17	76.71
EPIV	7.27	20.35	12.70	587.92	571.37	2628	749	5.2	69.05

leaf area  $(A_a)$ , intercellular CO<sub>2</sub> concentration  $(C_i)$ , stomatal conductance  $(g_s)$  and transpiration (E) were determined at ambient CO2 (Ca) of 400 ppm. Net photosynthesis per unit leaf mass (A<sub>m</sub>) was also determined. Leaf temperature was kept at ambient temperature and varied by 1% during measurements in each EP. Relative humidity was between 50-60% during measurements. Photosynthetic photon flux density (PPFD) of 1500  $\mu mol {\cdot} m^{-2} {\cdot} s^{-1}$  was provided by the light source (LCpro+ Lamp unit; ADC). The diode array of the light source contains blue LEDs at 470 nm wavelength and red ones at 660 nm; 10% are blue. Before each measurement, leaves were acclimated to saturating light conditions (ca. 15-20 min). Intrinsic water use efficiency (iWUE) and apparent carboxylation efficiency  $(C_e)$ were calculated according to Flexas *et al.* (2001).  $C_i/C_a$  was also determined. Since the whole leaf was enclosed in the leaf chamber per each provenance and EP, entire leaves were then excised after physiological measurements and used for subsequent morphological and stable carbon isotope analysis.

#### Chlorophyll fluorescence

Measurements of chlorophyll fluorescence were carried out on the same leaves used for gas exchange measurements, with a portable modulated fluorometer (OS5p; Opti-Sciences, Hudson, NH, USA). Chlorophyll fluorescence measurements were carried out at midday at saturating PPFD (*i.e.*, 1500 µmol·m<sup>-2</sup>·s<sup>-1</sup>) ensuring uniform light distribution on the leaf surface while maintaining inclination of the fluorometer pulse source at 45°. Prior to photosynthesis measurements,  $F_v/F_m$  was determined on five to six leaves of each plant after 30 min of dark adaptation in leaf clips.  $F_0$  was obtained with a light pulse of ~0.1 µmol·m<sup>-2</sup>·s<sup>-1</sup>, and  $F_m$  with a light-saturating pulse (~8000 µmol·m<sup>-2</sup>·s<sup>-1</sup>) for 0.8 s.  $F_v/F_m$  was calculated as  $(F_m-F_0)/F_m$ ;  $F_v/F_0$  was also determined. These values were then compared to those measured after completion of gas exchange measurements, and no significant differences were observed. The values measured prior to gas exchange measurements measured prior to gas exchange measurements measured prior to gas exchange measurements.

#### Stable isotope analysis

Measurements of  $\delta^{13}$ C were performed with continuous flow IRMS (Conflo IV Universal Interface) using an elemental analyser coupled to a Delta V Advantage isotope ratio mass spectrometer from Thermo-Fisher Scientific (Bremen, Germany). This system was equipped with ISODAT Thermo Scientific software v 3.0 (Thermo-Fisher Scientific) that was used to acquire and process the signal obtained by IRMS. Wheat flour ( $\delta^{13}$ C = 27.21%<sub>o</sub>) provided by IVA Analysentechnik e.K. (Düsseldorf, Germany), cellulose (IAEA-CH3;  $\delta^{13}$ C = 24.72%<sub>o</sub>)

provided by the International Atomic Energy Agency (Vienna, Austria) and sorghum flour ( $\delta^{13}C = 13.68\%$ ) provided by Elemental Microanalysis (Okehampton, UK) were used as standards within the weight ranges of  $500 \pm 30 \ \mu g$ . Samples (range 450-500 µg) were weighed into tin capsules  $(3.3 \text{ mm} \times 5 \text{ mm})$ . The analyses were carried out in batches of ten samples, with standards between each as internal control. The carrier and reference gases were helium in both cases and circulated at 100 and 200 ml·min<sup>-1</sup> respectively. Temperatures of the elemental analyser were set at 65 °C for the oven, and 650 °C and 1020 °C for oxidation and reduction reactors, respectively. The results of the carbon isotope ratio ( $\delta^{13}$ C) analyses are reported per mil (%) on a relative scale and refer to the international standard, V PDB (Vienna Pee Dee Belemnite), according to the following equation:  $\delta^{13}C(\%_{00}) = [(R_{sam})$  $_{\text{ple/Rreference}}$ )-1] × 1000, where  $\delta^{13}$ C is the ratio of the heavy isotope to the light stable isotope of carbon (e.g.,  ${}^{13}C/{}^{12}C)$  in the sample ( $R_{sample}$ ) and in the standard ( $R_{reference}$ ). Calibration of the control gas (CO<sub>2</sub>) was performed using the following reference materials: (ii) IAEA-CH7-polyethylene ( $\delta^{13}$ C = 32.15%) and IAEACH6-sucrose ( $\delta^{13}C = 10.4\%$ ) for CO<sub>2</sub> gas cylinder calibration. An internal standard was analysed at regular intervals to control repeatability of the measurements and correct for possible drift in the measurements. The relative SD (n = 10) determined using the corresponding reference gas was 0.05% for  $\delta^{13}$ C. Each sample was analysed in duplicate with variability <0.2%.

#### Leaf morphology

The following morphological parameters were determined: LA, excluding petiole, using an Image Analysis System (Delta-T Devices, Cambridge, UK), FM, TW and DM after drying leaves at 70 °C to constant mass. LMA was determined as the ratio between LA and DM, LDMC was calculated as the ratio between TW and DM (Garnier *et al.* 2001). LT was determined on hand-cut, midpoint leaf cross-sections using light microscopy and an image analysis system (Axiovision AC software), according to Puglielli *et al.* (2015).

#### Data analysis

A two-way ANOVA was performed on the considered variables in order to evaluate the effect of the main factors (EP and Provenance) and their interaction on the response variables per each species. Multiple comparisons were analysed with a Tukey test. Standardised major axis regression (SMA; Warton et al. 2006) was used to analyse relationships between LMA and LDMC, LMA and LT, LDMC and LT, with Species as the main factor. Differences in terms of slopes and intercepts were tested with the Likelihood Ratio and Wald statistic, respectively. Multiple comparisons were performed after adjusting P-values with the Sidak correction. All analyses were run with the R library SMATR (Warton et al. 2012). This analysis allowed the degree of dependence for the considered variables at the intraspecific level to be defined. The same approach was used for relationships between LMA, LDMC and LT against  $A_a$ ,  $A_m$  and  $\delta^{13}$ C. Simple linear regression was carried out to test if the considered bivariate relationships held across species (i.e., interspecific level) through each EP. Simple linear and non-linear regressions were further carried out to analyse relationships between  $A_a$  and  $g_s$ ,  $C_e$ ,  $F_v/F_m$  and  $F_v/F_0$ . Non-linear regression used the Curve finder function of CurveExpert 1.4 (Hyams Development, TN, USA) according to Puglielli *et al.* (2017b).

Relationships were considered significant at P < 0.05.

#### RESULTS

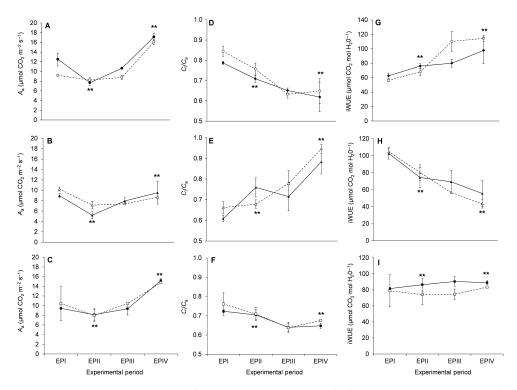
No significant differences (P > 0.05) between provenances were found, either for the considered gas exchange parameters or for  $\delta^{13}$ C. For all the considered species  $A_a$  significantly decreased in EPII (by 27% on average for the considered species), and increased on average by 81% from EPII to EPIV (Fig. 1A–C).  $C_e$  followed the same trend, being significantly related to  $A_a$ (R = 0.95; Table 3). The relationship between  $A_a$  and  $g_s$  was described by a hyperbolic function for all the considered species (R from 0.54 to 0.72; Fig. 2).  $C_i/C_a$  (Fig. 1D–F) scaled negatively with iWUE (Fig. 1G–I; slope = -0.003;  $R^2 = 0.71$ ;  $P = 9.17e^{-16}$ ). On average,  $\delta^{13}$ C significantly increased by 6% and 8% in CS and CM from EPI to EPIV (Table 3). CE showed the same trend of  $\delta^{13}$ C increase through the study period, even if the differences were not significant.

The lowest  $F_v/F_m$  values were measured in EPII for all the species (0.60  $\pm$  0.01, 0.64  $\pm$  0.08 and 0.58  $\pm$  0.001 in CE, CS and CM, respectively). However, a significant difference was only found in EPII between CE and CS provenances.  $F_v/F_m$  increased to 0.73  $\pm$  0.01 (average value for the considered species) in EPIV (Fig. 3A–C). Unlike  $F_v/F_m$ ,  $F_v/F_0$  showed more significant differences between CE and CS provenances through the EPs (Fig. 4D–F).  $F_v/F_m$  and  $F_v/F_0$  were significantly (P < 0.05) related to  $A_a$  across species ( $R^2 = 0.48$  and 0.55, respectively; Fig. 4A and B).

Concerning leaf morphology, LMA increased by 10% (on average for the considered species) from EPI to EPII (Table 4). In EPIV, LMA decreased in CS (1%) and in CE (17%) while increasing in CM (5%), compared to the values measured in EPII. Changes in LMA across species were due to changes in both LT ( $R^2 = 0.75$ ,  $P = 2.2e^{-16}$ ) and LDMC ( $R^2 = 0.40$ ,  $P = 6.7e^{-8}$ ). All the relationships were also significant at the intraspecific level (Table S1). LMA and its components were mostly significantly related to  $A_m$  both across and within species (Table S1). The relationships between LMA and LT with  $A_a$  were mostly not significant (Table S1). The relationships LDMC *versus*  $A_a$  were significant at the intraspecific level.  $\delta^{13}$ C significantly scaled at the same rate with LMA and LT for all the considered species, while LDMC was not significantly related to  $\delta^{13}$ C (Table S1).

Within each EP, the relationships LMA–LDMC and LMA–LT were weaker in EPII ( $R^2 = 0.13$  and 0.41, P = 0.194 and 0.01, respectively) compared to the rest of the EPs (mean  $R^2 = 0.70$  and 0.80 for the relationships LMA–LDMC and LMA–LT, respectively, P < 0.05; Fig. 5). LDMC–LT, which was not significant for pooled data ( $R^2 = 0.0276$ , P = 0.852), changed dramatically within each EP ( $R^2$  between 0.07 and 0.66 and slopes between -0.41 and 0.54). The relationships LDMC–LT ( $R^2 = 0.66$ , P = 0.001) and  $A_m$ –LMA ( $R^2 = 0.80$ , P = 0.003) were significant only in EPIV (Fig. 5). The relationships  $\delta^{13}$ C–LMA and  $\delta^{13}$ C–LT were only significant in EPI ( $R^2 = 0.26$  and 0.28, P = 0.036 and 0.048, respectively) and in EPII ( $R^2 = 0.36$  and 0.29, P = 0.023 and 0.048, respectively). The relationship  $\delta^{13}$ C–LDMC was not significant within each EP.

Plant Biology 19 (2017) 660-670 © 2017 German Botanical Society and The Royal Botanical Society of the Netherlands



**Fig. 1.** Trends in saturated net photosynthesis per unit leaf area ( $A_a$ ) (A–C), intercellular to ambient [CO<sub>2</sub>] ratio ( $C/C_a$ ) (D–F) and intrinsic water use efficiency (iWUE) (G–I) for C. *creticus* subsp. *eriocephalus* from the Italian Mainland (CEF, black dots) and from Sardinia (CES, white dots), C. *salvifolius* from southwest Spain (CSSp, black triangles) and from Sardinia (CSS, white triangles), and for C. *monspeliensis* from southwest Spain (CMSp, black squares) and from Sardinia (CSS, white triangles), and for C. *monspeliensis* from southwest Spain (CMSp, black squares) and from Sardinia (CSS, white triangles), and for C. *monspeliensis* from southwest Spain (CMSp, black squares) and from Sardinia (CMS, white squares) during the four experimental periods (EPs) established. Mean  $\pm$  SD of six replicates per provenance are shown. No significant differences between provenances are highlighted within each EP; therefore only mean of EPs that significantly differed from all the others are highlighted (two-way ANOVA, \*\*P  $\leq$  0.05).

Table 3. Trends in saturated net photosynthesis per unit leaf mass (A <sub>m</sub> , nmol-CO <sub>2</sub> ·g <sup>-1</sup> ·s <sup>-1</sup> ), apparent carboxylation efficiency (C <sub>e</sub> ) and isotopic carbon fraction
$(\delta^{13}C, \%)$ for the considered <i>Cistus</i> provenances (labelled as in Fig. 2) during the four experimental periods (EP).

	A <sub>m</sub>		C <sub>e</sub>		$\delta^{13}C$	
EP	CES	CEF	CES	CEF	CES	CEF
EPI	78.32 ± 11.31a,A	95.39 ± 9.67a,A	$0.027 \pm 0.001$ a,A	$0.040 \pm 0.004 \text{ a,A}$	$-32.56 \pm 0.01$ a,A	-31.90 ± 0.22 a,A
EPII	$63.95 \pm 2.18a$ , B	$75.92 \pm 14.94a$ ,B	$0.027 \pm 0.002 a$ ,A	$0.035 \pm 0.008 a$ ,A	$-33.28 \pm 0.82 a$ ,A	$-32.26 \pm 0.51$ a,A
EPIII	70.30 ± 0.11a,A	81.81 ± 6.30a,A	$0.042 \pm 0.001 a$ ,A	$0.041 \pm 0.001 a$ ,A	$-33.39 \pm 0.28$ a,A	$-32.58 \pm 0.71$ a,A
EPIV	$145.42 \pm 13.52 a$ ,C	167.66 ± 3.74a,C	$0.062\pm0.003\text{a,C}$	$0.071 \pm 0.010 a$ ,C	$-32.52\pm0.61\text{a,B}$	$-32.49\pm0.42\text{a,A}$
	CSSp	CSS	CSSp	CSS	CSSp	CSS
EPI	84.03 ± 5.77a,A	89.59 ± 3.51a,A	$0.037 \pm 0.001 a$ ,A	0.039 ± 0.001a,A	$-31.38 \pm 0.36$ a,A	-32.78 ± 0.23a,A
EPII	$46.83 \pm 8.55$ a, B	$54.24\pm8.98a\text{,B}$	$0.018 \pm 0.003 a$ ,B	$0.027 \pm 0.003 a$ ,B	$-32.60 \pm 1.05$ a,A	$-32.05 \pm 0.44$ a,A
EPIII	$62.42 \pm 5.82a$ ,A	$59.36 \pm 0.54a$ ,A	$0.028 \pm 0.001$ a,A	$0.024 \pm 0.001 a$ ,A	$-32.39 \pm 0.13$ a,A	$-31.23 \pm 0.53$ a,A
EPIV	77.65 ± 14.79a,C	71.31 ± 5.12a,C	$0.032\pm0.009\text{a,C}$	$0.029 \pm 0.001 a$ ,C	$-30.36\pm0.53\text{a,B}$	$-30.20\pm0.26\text{a,B}$
	CMSp	CMS	CMSp	CMS	CMSp	CMS
EPI	86.73 ± 0.07a,A	99.60 ± 21.01a,A	$0.033 \pm 0.001$ a,A	0.036 ± 0.001a,A	-33.60 ± 0.03a,A	-34.72 ± 0.20a,A
EPII	$65.97 \pm 7.40$ a, B	67.75 ± 8.89a,B	$0.029 \pm 0.005$ a,A	$0.029 \pm 0.006 a$ ,A	$-33.44 \pm 0.58$ a,A	$-32.56 \pm 0.63$ a,A
EPIII	$80.11 \pm 9.03$ a,A	$90.39\pm7.08\text{a,A}$	$0.037 \pm 0.007 a$ ,A	$0.035 \pm 0.001 a$ ,A	$-33.01 \pm 0.11$ a,A	$-34.03 \pm 0.10$ a,A
EPIV	$93.07\pm5.45\text{a,C}$	91.58 ± 7.21a,C	$0.058\pm0.002\text{a,C}$	$0.055 \pm 0.001 \text{a,C}$	$-31.56\pm0.79\text{a,B}$	$-30.98\pm0.20\text{a,B}$

Mean  $\pm$  SD of six replicates per provenance are shown. Different lowercase letters indicate differences between provenances within the same EP. Different capital letters indicate within-provenance differences between EPs. Two-way ANOVA,  $P \leq 0.05$ .

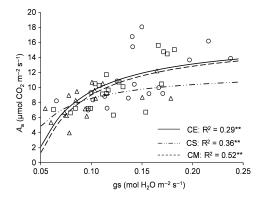


Fig. 2. Regression analysis between saturated net photosynthesis per unit leaf area ( $A_a$ ) and stomatal conductance ( $g_c$ ). A hyperbolic function in the form y = a + b/x was fitted to pooled data per species. Mean values per replicate and sampling occasion were used as experimental units. Relationships were considered significant at  $P \le 0.05$ . CE, C. creticus subsp. eriocephalus; CS, C. salvifolius; CM, C. monspeliensis.

#### DISCUSSION

#### Physiological response to winter chilling and recovery

The results showed an overall negative effect of chilling on the physiological activity of the selected species. In particular, as expected, a down-regulation of carbon assimilation and photochemical parameters was observed. The lowest values of  $A_{av} g_s$  and  $F_{vl} F_m$  are in the range reported under chilling conditions for *Cistus* species (Munné-Bosch *et al.* 2003; Oliveira & Peñuelas 2004; Catoni *et al.* 2012).

Many authors (Ball et al. 1991; Adams & Demmig-Adams 1995; Oliveira & Peñuelas 2004) consider that the reduction in F<sub>v</sub>/F<sub>m</sub> reflects the action of various protective processes developed by the leaf to use excess absorbed energy not fully utilised in photochemistry. Accordingly, we found that both  $F_v/F_m$  and  $F_{\rm v}/F_0$  scaled with  $A_{\rm a}$  across species and EPs. However,  $F_{\rm v}/F_0$ was a better predictor of  $A_a$  than  $F_v/F_m$ . This was due to a partial decoupling of the relationship  $F_v/F_m$ -A<sub>a</sub> at higher  $F_v/F_m$ values. The ratio  $F_v/F_0$  reflects the size and number of active photosynthetic centres in the chloroplasts (Israr et al. 2011). Thus, our results strongly suggest that changes in the size and number of active photosynthetic centres in the chloroplasts are involved in decoupling the relationship  $F_v/F_m$ , resulting in mostly constant F<sub>v</sub>/F<sub>m</sub> values (between 0.75 and 0.8; Fig. 4) with varying  $A_a$ . This statement is confirmed by a difference in the significant trend of  $F_v/F_m$  compared to that of  $F_v/F_0$ . Also, the results are in accordance with Grant et al. (2014), who highlighted the ability of C. salvifolius to vary the structure of light harvesting complexes in the newly formed leaves in response to prevalent environmental conditions. This strategy can contribute to explaining the very low down-regulation of F<sub>v</sub>/F<sub>m</sub> generally reported for Cistus species (see García-Plazaola et al. 2000; Oliveira & Peñuelas 2000, 2002, 2004 for further discussion). Nevertheless, significant losses of carbon gain can occur as a result of diurnal photoinhibition, even in the short term (Oliveira & Peñuelas 2004; Grant & Incoll 2005). This is

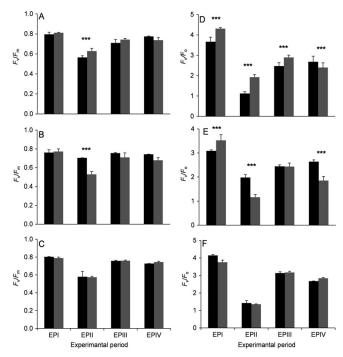
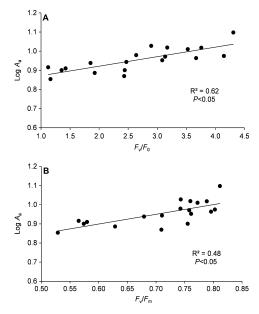


Fig. 3. Trends in maximum quantum efficiency of PSII photochemistry ( $F_{2}F_{m}$ ) (A–C) and  $F_{2}F_{0}$  (D–F) during the four experimental periods (EP) established for CEF and CES (first empty, black and grey bars, respectively) and CMSp and CMS (third empty, black and grey bars, respectively). Provenances are labelled as in Fig. 2. Mean  $\pm$  SD of six replicates per provenance are shown. Significant differences between provenances within each EP are shown (Two-way ANOVA, \*\*\*P < 0.001).



**Fig. 4.** Regression analysis between (A) log-transformed saturated net photosynthesis per unit leaf area  $(LogA_a)$  and stomatal conductance  $(g_a)$ . A hyperbolic function in the form y = a + b/x was fitted to pooled data per species. Mean values per replicate and sampling occasion were used as experimental units. Relationships were considered significant at  $P \le 0.05$ . CE, *C. creticus* subsp. *eriocephalus*; CS, *C. salvifolius*; CM, *C. monspeliensis*.

particularly evident when considering that a tight relationship of  $F_v/F_m$ - $A_a$  exists at low  $F_v/F_m$  values.

At intraspecific level, considerable variation in apparent susceptibility to photoinhibition induced by chilling has been found within single species (Long *et al.* 1987, 1992; Grant & Incoll 2005). Therefore, selective pressure for sensitivity to photoinhibition is plausible (Long *et al.* 1994). For example, Grant & Incoll (2005) reported variations in susceptibility to photoinhibition in *C. albidus* populations under field conditions. In our study, we found differences in  $F_v/F_m$  values only in EPII between CE and CS provenances due to differences in  $F_v/F_0$  can be a target of selection for CE and CS.

We did not find significant intraspecific differences in gas exchange parameters and  $\delta^{13}$ C. In general, lower temperatures increase the viscosity of water, slowing transport of water from the soil to the evaporative sites in leaves and thus reducing gs and Ci (Roderick & Berry 2001; Cernusak et al. 2013). Under chilling, Aa was much more sensitive to variations in  $g_s$  in CE (slope = 24.56) and CM (38.87) compared to CS (3.55). Thus, a decrease in  $g_s$ accounts for the  $C_i/C_a$  reduction (Cernusak et al. 2013) in CE and CM, confirmed by an increase in iWUE and a less negative value of  $\delta^{13}$ C. In contrast, the observed slight reduction of Ce in EPII for CE and CM can be considered a consequence of both stomatal closure and photoinhibition, rather than a response to chilling. When temperatures become favourable in EPIV, Aa recovery in CE and CM is attained through a disproportionate increase in Ce compared to that of gs. According to Vitousek et al. (1990) a higher carboxylation capacity in relation to gs decreases Ci/  $C_{\rm a}$  and increases  $\delta^{13}$ C, as observed in CE and CM. Moreover, slight A<sub>a</sub> variations are observed in g<sub>s</sub> values between 0.15 and 0.2 mol·H<sub>2</sub>O·m<sup>-2</sup>·s<sup>-1</sup>. Therefore, a larger  $A_a$  than gs increase in CE and CM in EPIV can explain their higher iWUE.

In contrast, CS showed a  $C_i/C_a$  increase in response to chilling, while iWUE decreased. As previously stated, photosynthesis was much less sensitive to  $g_s$  variation in CS, possibly indicating the prevalence of non-stomatal limitation of  $A_a$ (Flexas *et al.* 2001). However, as the temperature increased,

Table 4. Trends in leaf mass per area (LMA, g·m<sup>-2</sup>), leaf dry matter content (LDMC, mg·g<sup>-1</sup>), leaf thickness (LT, μm) for the considered *Cistus* provenances (labelled as in Fig. 2) during the four experimental periods (EP).

	LMA		LDMC		LT	LT		
EP	CEF	CES	CEF	CES	CEF	CES		
EPI	$131.3 \pm 3.8$ a,A	121.3 ± 17.4a,A	$352.6 \pm 6.3a$ ,A	340.7 ± 21.9a,A	371.9 ± 7.1a,A	353.1 ± 28.4a,A		
EPII	130.4 ± 7.1a,A	128.9 ± 7.3a,A	358.9 ± 6.8a,A	368.1 ± 11.0a,A	363.0 ± 13.6a,A	351.0 ± 25.2a,A		
EPIII	131.2 ± 7.9a,A	124.9 ± 6.5a,A	343.4 ± 9.3a,A	$343.4 \pm 8.8a,B$	381.5 ± 12.7a,B	364.4 ± 10.4a,B		
EPIV	$102.4\pm6.9\text{a,B}$	$112.7\pm14.3\text{a,B}$	$276.6\pm4.4\text{ a,B}$	$309.5\pm13.2\text{a,B}$	$363.5\pm23.8\text{a,B}$	$357.9 \pm 27.7 a$ ,B		
	CSSp	CSS	CSSp	CSS	CSSp	CSS		
EPI	107.1 ± 4.4a,A	114.9 ± 8.5a,A	300.9 ± 4.5a,A	326.1 ± 6.6b,A	355.8 ± 9.6a,A	352.7 ± 28.9a,A		
EPII	113.2 ± 6.5a,A	114.7 ± 11.3a,A	341.7 ± 7.4a,B	352.8 ± 15.3a,B	331.7 ± 18.9a,A	380.3 ± 15.1a,B		
EPIII	127.7 ± 2.21a,B	124.7 ± 2.2a,B	338.1 ± 2.6a,B	324.1 ± 0.6a,C	377.5 ± 9.2a,B	$384.8 \pm 6.2a,B$		
EPIV	$121.4\pm5.0\text{a,B}$	$122.7\pm1.0\text{a,B}$	$312.6\pm3.1\text{a,C}$	$328.9\pm21.9\text{b,C}$	$388.6 \pm 11.7 \text{a,B}$	$372.4\pm5.7\text{a,C}$		
	CMSp	CMS	CMSp	CMS	CMSp	CMS		
EPI	108.8 ± 2.1a,A	99.9 ± 12.4a,A	312.2 ± 5.7a,A	318.6 ± 8.5a,A	348.9 ± 0.6a,A	312.1 ± 30.7a,A		
EPII	$122.2\pm4.2a$ ,B	116.9 ± 3.7a,B	307.4 ± 7.02a,A	342.5 ± 14.3b,B	398.3 ± 17.8a,B	342.2 ± 11.8b,A		
EPIII	116.3 ± 5.7a,B	116.7 ± 8.0a,B	339.9 ± 17.1a,B	328.6 ± 0.6a,C	342.16 ± 6.6a,C	354.0 ± 23.0a,A		
EPIV	124.4 ± 13.4a,B	126.3 ± 10.3a,B	340.6 ± 5.2a,B	358.9 ± 10.1b,B	481.4 ± 32.4a,D	454.6 ± 18.3b,B		

Mean  $\pm$  SD of six replicates per provenance are shown. Different lowercase letters indicate differences between provenances within the same EP. Different capital letters indicate within-provenance differences between the EPs. Two-way ANOVA,  $P \leq 0.05$ .

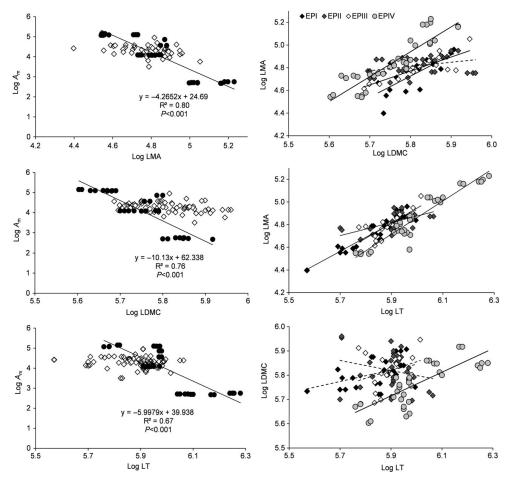


Fig. 5. Regression analysis between leaf mass per area (LMA), leaf dry matter content (LDMC) and leaf thickness (LT) and saturated net photosynthesis per unit leaf dry mass ( $A_m$ ) (left column) and between LMA and LDMC, LMA and LT and LDMC and LT (right column) within each experimental period (EP). Mean values per replicate and sampling occasion were used as experimental units (n = 36 per EP). Regressions were carried out on pooled data across species per EP. Relationships were considered significant at  $P \le 0.05$ . In left column only significant relationships in EPIV are shown (black dots). Dashed lines in right column indicate no significant relationships.

iWUE and  $C_e$  remained relatively low. When temperature rises after chilling, a low iWUE is expected to be associated with an increase in  $C_e$ , highlighting the predominance of non-stomatal rather than stomatal  $A_a$  limitation (Flexas *et al.* 2001). Given the slight  $C_e$  increase for CS in EPIV, associated with a relatively low iWUE, we argue that this species is characterised by low stomatal regulation ability through chilling until the spring recovery. This is also highlighted by the less negative values of  $\delta^{13}$ C in EPIV. Low ability to regulate stomata has already been reported for *Cistus* spp. (Correia & Catarino 1994). This is particularly true for CS, which is characterised by the most mesic distribution compared to CE and CM, and is the only studied species that can grow in the understorey (see Zunzunegui *et al.* 2016; Puglielli *et al.* 2017a for further discussion).

#### Morphological control of the photosynthetic process

Leaf morphological parameters varied slightly through the study period, as expected due to the small variation in range of climate variables. Leaf morphological variations in traits were related and scaled with leaf physiological traits, both within and across species. Several studies have reported that LMA can scale with LT (Griffith *et al.* 2016), LDMC (Niinemets 1999; Poorter *et al.* 2009) or both (Niinemets 1999; Wilson *et al.* 1999; Puglielli *et al.* 2015). LT was a better predictor of LMA variations (*i.e.*, higher  $R^2$ ) than LDMC in our study. Across and within species LMA and its components scaled with photosynthetic capacity, confirming general statements of decreased  $A_m$  with increasing LMA

and a general lack of significance in the relationship between LMA and A<sub>a</sub> (Wright et al. 2004; Niinemets 2015). The highlighted inter- and intraspecific relationships did not hold through each EP to the same extent, and several reports have shown that environmental factors can reshape the well-known trait correlation networks (Lusk et al. 2008; Hallik et al. 2009; Niinemets 2015, 2016; González-Zurdo et al. 2016). The results suggest a possible dependence of the relationship LDMC-LT on mean temperature of EPs. Overall, changes in LMA, LT and LDMC in the considered species reflect some degree of leaf hardening with no effect on the return of carbon fixed under suboptimal conditions. This is confirmed by the lack of significance for the relationships between LMA and its components against A<sub>a</sub> and Am in EPI, EPII and EPIII. Interestingly, we found a positive scaling of  $\delta^{13}C$  with LT, and LMA, in EPII. The relative changes of LT in determining LMA variations in EPII may drive internal adjustments in order to reduce the resistance to CO2 diffusion within the leaves (Puglielli et al. 2015). If so, a less-negative foliar  $\delta^{13}$ C would be expected in relation to increased resistance to CO2 diffusion within a leaf (Vitousek et al. 1990). However, this was not observed in our study, leading us to argue that the observed changes in LT and LMA in EPII actually aim to reduce resistance to CO<sub>2</sub> diffusion within the mesophyll even if not offsetting the photosynthetic reduction during chilling.

The observed patterns of co-variation between the selected traits were independent of the species or provenance. This is supported by Cistus winter leaves having an average leaf life-span of about 6 months (Correia et al. 1992; Gratani & Bombelli 1999; Oliveira & Peñuelas 2000), meaning that these species have no need to mirror changes in leaf morphology with a longer payback time for construction costs. Hernandez et al. (2011), Saura-Mas & Lloret (2007) and Lloret et al. (2016) argued that relatively shortlived species with enhanced establishment after disturbance (i.e., wildfires), such as Cistus species, would exhibit increased ability to optimise resource acquisition by minimising construction costs. This was true in our study, since changes in LMA and its components correspond roughly to a constant Am. Nevertheless, when temperature becomes favourable (i.e., EPIV), then the relationship between LMA (and its components) and  $A_{\rm m}$  was significant and was mainly driven by species-specific differences. In fact, CE and CS decrease LMA, thus maximising the return of carbon fixed per unit leaf biomass, while CM further increases LMA in EPIV. This can result in the newly formed leaves in EPIV being characterised by potential differences in leaf life-span, reducing from CE, CS to CM. Our results suggest that CE and CS would tend to maximise leaf production and may be characterised by higher leaf turnover until the onset of summer drought, while CM would retain different leaf cohorts from the favourable period for growth until the onset of summer drought, which could result in different acclimation capacity to stress factors (Morales et al. 2014). This is supported by the literature, reporting that most litterfall occurs during spring in CE and CS (Correia et al. 1992; Gratani & Crescente 1997; Fioretto et al. 2003; Simões et al. 2009), suggesting higher leaf turnover, while this response is delayed in CM until the onset of summer drought (Liberati 2011).

#### CONCLUSIONS

The results of our study highlight that the investigated *Cistus* species have great ability to modify the structure and function of their leaves in the mid-term in order to cope with changing environmental conditions. This capacity is particularly evident when analysing the photochemical response. The adjustment in size and number of active photosynthetic centres may buffer changes in  $F_v/F_m$ . Moreover, this response was related to provenance in two of the three species investigated, revealing that susceptibility to photoinhibition is a trait under selection. Nevertheless, this behaviour was not always sufficient to counteract the negative effects of photoinhibition under chilling. The results otherwise confirm the 'opportunistic' behaviour of these species, which rely on distinct functional leaf populations to reduce the need for antioxidative mechanisms (García-Plazaola *et al.* 2000).

We found a lack of intraspecific differences regarding carbon assimilation. At the interspecific level, we conclude that the difference in response to chilling, as well as to the recovery, is the result of differences in ability to control stomatal opening. In particular, CE and CM had the capacity to adjust stomatal conductance in response to changing environmental conditions, whereas this capacity was lost in CS. Better stomatal control in CE and CM aims to down-regulate the photosynthetic process as a result of limitations imposed by photoinhibition under chilling.

Concerning leaf morphological control of the photosynthetic process, our analysis suggests that the functional relationships analysed can adapt to seasonal changes in *Cistus* spp., with predictable consequences for species leaf turnover strategies and, consequently, ability to withstand drought stress. Moreover, such a response seems to be independent from response to chilling and mainly originates from species-specific differences arising during the favourable period.

#### ACKNOWLEDGEMENTS

This research was partially supported by 'Avvio alla Ricerca 2015' prot. C26N15F3P4 from Sapienza University of Rome for 2015. The authors thank Prof. Gianluigi Bacchetta and the Sardinian Germplasm Bank (BG-SAR) for supplying seed material, and Alessandra Spoletini and Daniel Montagut for their valuable contribution in data collection. GP and FJCR also thank Miquel Ribas Carbó, Jaume Flexas and all their collaborators who made possible realisation of the "University Specialist course: Methods in Plant Ecophysiology" during which this collaboration started.

#### SUPPORTING INFORMATION

Additional Supporting Information may be found online in the supporting information tab for this article:

**Figure S1.** Trends in daily mean air temperature  $(T_{Mb} \circ C)$  (black dots). Saily mean minimum and maximum air temperature (grey triangles and squares, respectively). Different shaded areas refer to the four experimental periods (EPs). Black arrows indicate sampling days at end of each EP. Data from the meteorological station of the Botanical Garden of Sapienza University, Rome. More details on climate data are reported in Table 2.

**Table S1.** Results of standardised major axis (SMA) estimation for bivariate relationships between  $A_a$ ,  $A_m$  and  $\delta^{13}$ C and LMA, LDMC and LT for the considered species (see Fig. 2) across experimental periods (n = 144). Note that variables are log-transformed. Slopes and intercepts across and within

REFERENCES

- Adams W.W. III, Demmig-Adams B. (1995) The xanthophyll cycle and sustained thermal energy dissipation activity in Vinca minor and Euonymus kiautschovicus in winter. Plant, Cell and Environment, 18, 117–127.
- Aronne G., De Micco V. (2001) Seasonal dimorphism in the Mediterranean Cistus incanus L. subsp. incanus. Annals of Botany, 87, 789–794.
- Balaguer L., Martínez-Ferri E., Valladares F., Pérez-Corona M.E., Baquedano F.J., Castillo F.J., Manrique E. (2001) Population divergence in the plasticity of the response of *Quercus coccifera* to the light environment. *Functional Ecology*, 15, 124–135.
- Ball M.C., Hodges V.S., Laughlin G.P. (1991) Coldinduced photoinhibition limits regeneration of snow gum at tree-line. *Functional Ecology*, 5, 663–668.
- Catoni R., Gratani L., Varone L. (2012) Physiological, morphological and anatomical trait variations between winter and summer leaves of *Cistus* species. *Flora*. 207. 442–449.
- Cernusak L.A., Ubierna N., Winter K., Holtum J.A.M., Marshall J.D., Farquhar G.D. (2013) Environmental and physiological determinants of carbon isotope discrimination in terrestrial plants. *New Phytologist*, 200, 950–965.
- Correia O.A., Catarino F.M. (1994) Seasonal changes in soil-to-leaf resistance in *Cistus* sp. and *Pistacia lentiscus*. Acta Oecologica, 15, 289–300.
- Correia O., Martins A.C., Catarino F. (1992) Comparative phenology and seasonal nitrogen variation in mediterranean species of Portugal. *Ecologia Mediterranea*, 18, 7–18.
- de Dato G.D., Micali M., Jaoudéc R.A., Liberati D., De Angelis P. (2013) Earlier summer drought affects leaf functioning of the Mediterranean species *Cistus* monspeliensis L. Environmental and Experimental Botany, 93, 13–19.
- Díaz Barradas M.C., Zunzunegui M., García Novo F. (1999) Autecological traits of Halimium halimifolium in contrasting habitats under a Mediterranean type climate – a review. Folia Geobotanica, 34, 189– 208.
- Fioretto A., Papa S., Fuggi A. (2003) Litter-fall and litter decomposition in a low Mediterranean shrubland. *Biology and Fertility of Soils*, 39, 37–44.
- Flexas J., Gulías J., Jonasson S., Medrano H., Mus M. (2001) Seasonal patterns and control of gas exchange in local populations of the Mediterranean evergreen shrub *Pistacia lentiscus L. Acta Oecologica*, 22, 33–43.
- Flexas J., Diaz-Espejo A., Gago J., Gallé A., Galmés J., Gulías J., Medrano H. (2014) Photosynthetic limitations in Mediterranean plants: a review. *Environ*mental and Experimental Botany, **103**, 12–23.
- García-Plazaola J.I., Hernández A., Becerril J.M. (2000) Photoprotective responses to winter stress in evergreen mediterranean ecosystems. *Plant Biology*, 2, 530–535.
- Garnier E., Shipley B., Roumet C., Laurent G. (2001) A standardized protocol for the determination of specific leaf area and leaf dry matter content. *Functional Ecology*, 15, 688–695.

- González-Zurdo P., Escudero A., Babiano J., García-Ciudad A., Mediavilla S. (2016) Costs of leaf reinforcement in response to winter cold in evergreen species. *Tree Physiology*, 36, 273–286.
- Grant O.M., Incoll L.D. (2005) Photochemical efficiency is an important component of ecophysiological variation of *Cistus albidus* between habitats in south-east Spain. *Functional Plant Biology*, **32**, 107– 115.
- Grant O.M., Tronina L., García-Plazaola J.I., Esteban R., Pereira J.S., Chaves M.M. (2014) Resilience of a semi-deciduous shrub, *Cistus salvifolius*, to severe summer drought and heat stress. *Functional Plant Biology*, 42, 219–228.
- Gratani L., Bombelli A. (1999) Leaf anatomy, inclination, and gas exchange relationships in evergreen sclerophyllous and drought semideciduous shrub species. *Photosynthetica*, 37, 573–585.
- Gratani L., Crescente M.F. (1997) Phenology and leaf adaptive strategies of Mediterranean maquis plants. *Ecologia Mediterranea*, 23, 11–19.
- Griffith D.M., Quigley K.M., Anderson T.M. (2016) Leaf thickness controls variation in leaf mass per area (LMA) among grazing-adapted grasses in Serengeti. Oecologia, 181, 1035–1040.
- Guzmán B., Lledó M.D., Vargas P. (2009) Adaptive radiation in mediterranean Cistus (Cistaceae). PLoS ONE, 4, 1–13.
- Hallik L., Niinemets Ü., Wright I.J. (2009) Are species shade and drought tolerance reflected in leaf-level structural and functional differentiation in Northern Hemisphere temperate woody flora? New Phytologist, 184, 257–274.
- Harley P.C., Tenhunen J.D., Beyschlag W., Lange O.L. (1987) Seasonal changes in net photosynthesis rates and photosynthetic capacity in leaves of *Cistus salvifolius*, a European Mediterranean semi-deciduous shrub. Oecologia, 74, 380–388.
- Hernandez E.I., Pausas J.G., Vilagrosa A. (2011) Leaf physiological traits in relation to resprouter ability in the Mediterranean Basin. *Plant Ecology*, **212**, 1959–1966.
- Israr M., Jewella A., Kumarb D., Sahi S.V. (2011) Interactive effects of lead, copper, nickel and zinc on growth, metal uptake and antioxidative metabolism of Sesbania drummondii. Journal of Hazardous Materials, 186, 1520–1526.
- Larcher W. (2000) Temperature stress and survival ability of Mediterranean sclerophyllous plants. *Plant Biosystems*, 134, 279–295.
- Lauteri M., Scartazza A., Guido M.C., Brugnoli E. (1997) Genetic variation in photosynthetic capacity, carbon isotope discrimination and mesophyll conductance in provenances of *Castanea sativa* adapted to different environments. *Functional Ecology*, 11, 675–683.
- Liberati D. (2011) Adattamenti all'aridità e risposte ai cambiamenti climatici in tre specie arbustive di gariga. PhD thesis. Università degli Studi della Tuscia, Italy.
- Lloret F., de la Riva E.G., Pérez-Ramos I.M., Marañón T., Saura-Mas S., Díaz-Delgado R., Villar R. (2016) Climatic events inducing die-off in

cate significant differences between slopes and intercept at  $P \le 0.05$ .  $R^2$ , *P*-value and results for pooled data across species and experimental periods are also shown. Relationships were considered significant at  $P \le 0.05$ .

groups are shown. Different superscript lowercase letters indi-

Mediterranean shrublands: are species' responses related to their functional traits? *Oecologia*, **180**, 961–973.

- Long S.P., Nugawela A., Bongi G., Farage P.K. (1987) Chilling-dependent photoinhibition of photosynthetic CO<sub>2</sub> uptake. In: Biggins J. (Ed), *Progress in photosynthesis research*. Martinus Nijhoff, Dordrecht, the Netherlands, pp 131–138.
- Long S.P., Farage P.K., Aguilera C., Macharia J.M.N. (1992) Damage to photosynthesis during chilling and freezing, and its significance to the photosynthetic productivity of field crops. In: Barber J., Guerero M. G., Medrano H. (Eds), *Trends in photosynthesis research*. Intercept, Andover, UK, pp 345–356.
- Long S.P., Humphries S., Falkowski P.G. (1994) Photoinhibition of photosynthesis in nature. *Annual Review of Plant Physiology*, 45, 633–662.
- Lusk C.H., Reich P.B., Montgomery R.A., Ackerly D.D., Cavender-Bares J. (2008) Why are evergreen leaves so contrary about shade? *Trends in Ecology & Evolution*, 23, 299–303.
- Morales L.V., Coopman R.E., Rojas R., Escandón A.B., Flexas J., Galmés J., García-Plazaola J.I., Gago J., Cabrera H.M., Corcuera L.J. (2014) Acclimation of leaf cohorts expanded under light and water stresses: an adaptive mechanism of *Eucryphia cordifolia* to face changes in climatic conditions? *Tree Physiology*, 34, 1305–1320.
- Munné-Bosch S., Jubany-Marí T., Alegre L. (2003) Enhanced photo- and antioxidative protection, and hydrogen peroxide accumulation in droughtstressed *Cistus alusii* and *Cistus albidus* plants. *Tree Physiology*, 23, 1–12.
- Niinemets Ü. (1999) Components of leaf dry mass per area – thickness and density – alter leaf photosynthetic capacity in reverse directions in woody plants. *New Phytologist*, **144**, 35–47.
- Niinemets Ü. (2015) Is there a species spectrum within the world-wide leaf economics spectrum? Major variations in leaf functional traits in the Mediterranean sclerophyll Quercus ilex. New Phytologist, 205, 79–96.
- Niinemets Ü. (2016) Does the touch of cold make evergreen leaves tougher? *Tree Physiology*, 36, 267– 272.
- Niinemets Ü., Sack L. (2006) Structural determinants of leaf light-harvesting capacity and photosynthetic potentials. *Progress in Botany*, 67, 385–419.
- Nuñez-Olivera E., Martinez-Abaigar J., Escudero J.C. (1996) Adaptability of leaves of *Cistus ladanifer* to widely varying environmental conditions. *Functional Ecolory*. 10, 636–646.
- Oleksyn J., Reich P.B., Rachwal L., Tjoelker M.G., Karolewski P. (2000a) Variation in aboveground net primary production of diverse European *Pinus syl*vestris populations. Trees: Structure and Function, 14, 415–421.
- Oleksyn J., Zytkowiak R., Karolewski P., Reich P.B., Tjoelker M.G. (2000b) Genetic and environmental control of seasonal carbohydrate dynamics in trees of diverse *Pinus sylvestris* populations. *Tree Physiol*ogy, 20, 837–847.

#### Intraspecific Cistus responses to chilling

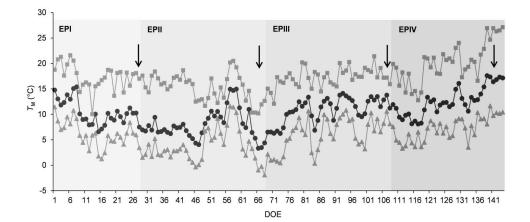
- Oliveira G., Peñuelas J. (2000) Comparative photochemical and phenomorphological responses to winter stress of an evergreen (*Quercus ilex* L.) and a semi-deciduous (*Cistus albidus* L.) Mediterranean woody species. Acta Occologica, 21, 97–107.
- Oliveira G., Peñuelas J. (2002) Comparative protective strategies of *Cistus albidus* and *Quercus ilex* facing photoinhibitory winter conditions. *Environmental* and *Experimental Botany*, 47, 281–289.
- Oliveira G., Peñuelas J. (2004) Effects of winter cold stress on photosynthesis and photochemical efficiency of PSII of the Mediterranean *Cistus* albidus L. and Quercus ilex L. Plant Ecology, **175**, 179–191.
- Poorter H., Niinemets Ü., Poorter L., Wright I.J., Villar R. (2009) Causes and consequences of variation in leaf mass per area (LMA): a meta-analysis. *New Phy*tologist, **182**, 565–588.
- Puglielli G., Crescente M.F., Frattaroli A.R., Gratani L. (2015) Leaf mass per area (LMA) as a possible predictor of adaptive strategies for two species of Sesleria (Poaceae): analysis of morphological, anatomical and physiological leaf traits. Annales Botanici Fennici, 52, 135–143.
- Puglielli G., Varone L., Gratani L., Catoni R. (2017a) Specific leaf area (SLA) variations drive acclimation of *Cistus salvifolius* in different light environments. *Photosynthetica*, 55, 31–40.
- Puglielli G., Spoletini A., Fabrini G., Gratani L. (2017b) Temperature responsiveness of seedling maximum relative growth rate in three Mediterranean Cistus species. Journal of Plant Ecology, 10, 331–339.
- Quintana J.R., Cruz A., Fernández-González F., Moreno J.M. (2004) Time of germination and establishment success after fire of three obligate seeders in a

Mediterranean shrubland of central Spain. Journal of Biogeography, 31, 241-249.

- Reich P.B. (2014) The world-wide 'fast-slow' plant economics spectrum: a traits manifesto. *Journal of Ecology*, **102**, 275–301.
- Reich P.B., Walters M.B., Ellsworth D.S. (1997) From tropics to tundra: global convergence in plant functioning. Proceedings of the National Academy of Sciences USA, 94, 13730–13734.
- Roderick M.L., Berry S.L. (2001) Linking wood density with tree growth and environment: a theoretical analysis based on the motion of water. *New Phytolo*gist, 149, 473–485.
- Saura-Mas S., Lloret F. (2007) Leaf and shoot water content and leaf dry matter content of Mediterranean woody species with different post-fire regenerative strategies. *Annals of Botany*, **99**, 545–554.
- Simões M., Madeira M., Gazarini L. (2009) Ability of *Cistus* L. shrubs to promote soil rehabilitation in extensive oak woodlands of Mediterranean areas. *Plant and Soil*, 323, 249–265.
- Valladares F., Pearcy R.W. (1997) Interactions between water stress, sun-shade acclimation, heat tolerance and photoinhibition in the sclerophyll *Heteromeles arbuitfolia*. *Plant, Cell and Environment*, **20**, 25–36.
- Varone L., Vitale M., Catoni R., Gratani L. (2015) Physiological differences of five Holm oak (*Quercus ilex* L.) ecotypes growing under common growth conditions were related to native local climate. *Plant Species Biology*, **31**, 196–210.
- Villar-Salvador P., Castro-Díez P., Pérez-Rontomé C., Montserrat-Martí G. (1997) Stem xylem features in three *Quercus* (Fagaceae) species along a climatic gradient in NE Spain. *Trees: Structure and Function*, 12, 90–96.

- Vitousek P.M., Field C.B., Matson P.A. (1990) Variation in foliar δ<sup>13</sup>C in Hawaiian Metrosideros polymorpha – a case of internal resistance. Oecologia, 84, 362–370.
- Warton D.I., Wright I.J., Falster D.S., Westoby M. (2006) Bivariate line fitting methods for allometry. *Biological Reviews*, 81, 259–291.
- Warton D.I., Duursma R.A., Falster D.S., Taskinen S. (2012) smatr3: an R package for estimation and inference about allometric lines. *Methods in Ecology* and Evolution, 3, 257–259.
- Wilson P.J., Thompson K.E.N., Hodgson J.G. (1999) Specific leaf area and leaf dry matter content as alternative predictors of plant strategies. *New Phytologist*, 143, 155–162.
- Wright I,J., Reich P.B., Westoby M., Ackerly D.D., Baruch Z., Bongers F., Cavender-Bares J., Chapin T., Cornelissen J,H.C., Diemer M., Flexas J., Gariner E., Groom P.K., Gulias J., Hikosaka K., Lamont B.B., Lee T., Lee W., Lusk C., Midgley J,J., Navas M.-L., Niinemets U., Oleksyn J., Osada N., Poorter H., Poot P., Prior L., Pyankov V.I., Roumet C., Thomas S.C., Tjoelker M.G., Veneklaas E.J., Villar R. (2004) The worldwide leaf economics spectrum. *Nature*, 428, 821–827.
- Zeliou K., Manetas Y., Petropoulou Y. (2009) Transient winter leaf reddening in *Cistus creticus* characterizes weak (stress-sensitive) individuals, yet anthocyanins cannot alleviate the adverse effects on photosynthesis. *Journal of Experimental Botany*, **60**, 3031–3042.
- Zunzunegui M., Díaz-Barradas M.C., Jáuregui J., Rodríguez H., Álvarez-Cansino L. (2016) Seasondependent and independent responses of Mediterranean scrub to light conditions. *Plant Physiology* and Biochemistry, **102**, 80–91.

**Fig. S1.** Trend of daily mean air temperature ( $T_M$ , °C) (black dots). The daily mean minimum and maximum air temperature are also shown (grey triangles and squares, respectively). Different shaded areas refer to the four experimental periods (EPs) established. Black arrows indicate the sampling days at the end of each EP. Data from the meteorological station of the Botanical Garden of Sapienza University of Rome. More details on climatic data are reported in Table 2.



**Table S1.** Results of the standardized major axis (SMA) estimation for the bivariate relationships between  $A_a$ ,  $A_m$  and  $\delta^{13}$ C and LMA, LDMC and LT for the considered species (labeled as in Figure 3) across experimental periods (n = 144). Note that variable are log-transformed. Slopes and intercepts across and within groups are shown. Different superscript lowercase letters indicate significant differences between slopes and intercept at  $P \le 0.05$ .  $R^2$ , *P*-value and the results for pooled data across species and experimental periods are also shown. The relationships were considered significant at  $P \le 0.05$ .

Species	Response variable	Covariate	Slope	Intercept	$R^2$	P value	Covariate	Slope	Intercept	$R^2$	P value	Covariate	Slope	Intercept	$R^2$	P value
CE	$\log(A_a)$	log(LMA)	1.96	-7.07a	0.12	0.15538	log(LT)	2.61	-12.99a	0.04	0.44307	log(LDMC)	-3.83	24.67a	0.48	1.39E-03
CS				-7.33b	0.01	0.67722			-13.32b	0.04	0.38416			24.25b	0.20	4.71E-02
СМ				-7.13a,b	0.51	0.00026			-13.12a,b	0.43	0.00115			24.50a,b	0.21	3.93E-02
Pooled			0.50	-0.17	0.04	0.07731		1.08	-4.11	0.15	0.00235		-0.68	6.21	0.03	2.15E-01
CE	$\log(A_m)$		-3.15	19.59a	0.42	0.00387		-4.18	29.10a	0.68	0.01111		-3.80a	26.59	0.72	7.4E-06
CS				19.23b	0.22	0.03679			28.76a	0.02	0.59113		-4.50a	30.26	0.42	2.1E-03
СМ				19.14b	0.56	9.19E-05			28.85a	0.52	2.31E-04		-10.80b	66.61	0.16	6.8E-02
Pooled			-2.22	14.88	0.39	1.20E-07		-2.37	18.20	0.27	2.19E-05		-3.05	21.93	0.20	4.04E-04
CE	$\delta^{13}\!C$		8.37	-73.08a	0.10	0.26854		10.75	-96.05a	0.37	0.02141		17.20	-133.02a	0.07	0.37288
CS				-71.76b	0.23	3.42E-02			-95.08b	0.48	0.00068			-131.32a,b	0.01	0.69807
CM				-73.30a	0.54	1.45E-04			-96.60a	0.50	0.00034			-132.82c	0.16	0.07200
Pooled			4.50	-54.11	0.22	1.96E-04		6.44	-70.50	0.33	5.19E-06		0.44	-35.06	5.00E-04	0.86750
CE	log(LMA)							1.25	-2.57a	0.53	0.00057		1.37a	-3.15	0.63	8.86E-05
CS									-2.61a	0.66	1.26E-05		1.72a,b	-5.16	0.42	0.00192
CM									-2.60a	0.89	1.60E-10		2.86b	-11.77	0.33	0.00660
Pooled								1.22	-2.30	0.75	< 2.2e-16		1.11	-1.73	0.40	6.70E-08

# Chapter 4

Short-term physiological plasticity: trade-off between drought and recovery responses in three Mediterranean *Cistus* species

## **Brief preface**

After winter chilling, *Cistus* spp. maximize their physiological and growth performances to a great extent during spring. Then, drought stress inevitably occurs. These species, being drought semi-deciduous, are known to respond to prolonged drought by shedding most of the leaves thus reducing their transpiring surface. However, the rainfall pattern within the Mediterranean Basin is predicted to change unpredictably in a climate change context. It is therefore likely that Mediterranean species would be subjected to short-term drought events. In such context, leaf shedding may be disadvantageous, in terms of species performance, if favorable conditions are restored in a relatively short time. Moreover, *Cistus* spp. strategy also implies a relatively high recovery capacity. Can therefore stress and recovery capacities equal each other during short-term drought stress and subsequent recovery in *Cistus* spp.? **Chapter 4** answers this question and highlight how this strategy allows these species to retain leaves during short-term drought events.

DOI: 10.1002/ece3.3484

Revised: 27 July 2017

# Short-term physiological plasticity: Trade-off between drought and recovery responses in three Mediterranean *Cistus* species

Accepted: 13 September 2017

Giacomo Puglielli 🕒 | Rosangela Catoni | Alessandra Spoletini | Laura Varone 🍦

Department of Environmental Biology, Sapienza University of Rome, P.le Aldo Moro 5, 00185 Rome, Italy

Loretta Gratani

#### Correspondence

Giacomo Puglielli, Department of Environmental Biology, Sapienza University of Rome, Rome, Italy. Email: giacomo.puglielli@uniroma1.it

#### Abstract

Short-term physiological plasticity allows plants to thrive in highly variable environments such as the Mediterranean ecosystems. In such context, plants that maximize physiological performance under favorable conditions, such as Cistus spp., are generally reported to have a great cost in terms of plasticity (i.e., a high short-term physiological plasticity) due to the severe reduction of physiological performance when stress factors occur. However, Cistus spp. also show a noticeable resilience ability in response to stress factors. We hypothesized that in Cistus species the short-term physiological response to stress and that to subsequent recovery can show a positive trade-off to offset the costs of the photosynthetic decline under drought. Gas exchange, chlorophyll fluorescence, and water relations were measured in C. salvifolius, C. monspeliensis, and C. creticus subsp. eriocephalus during an imposed experimental drought and subsequent recovery. Plants were grown outdoor in common garden conditions from seeds of different provenances. The short-term physiological response to stress and that to recovery were quantified via phenotypic plasticity index (Pl<sub>stress</sub> and PI<sub>recoverv</sub>, respectively). A linear regression analysis was used to identify the hypothesized trade-off  $PI_{stress}$ - $PI_{recovery}$ . Accordingly, we found a positive trade-off between  $PI_{stress}$  and  $PI_{recovery,}$  which was consistent across species and provenances. This result contributes in explaining the profit, more than the cost, of a higher physiological plasticity in response to short-term stress imposition for Cistus spp because the costs of a higher PI<sub>stress</sub> are payed back by an as much higher PI<sub>recovery</sub>. The absence of leaf shedding during short-term drought supports this view. The trade-off well described the relative variations of gas exchange and water relation parameters. Moreover, the results were in accordance with the ecology of this species and provide the first evidence of a consistent trade-off between the short-term physiological responses to drought and recovery phases in Mediterranean species.

#### KEYWORDS

gas exchange, local adaptations, phenotypic plasticity, resilience

This is an open access article under the terms of the Creative Commons Attribution License, which permits use, distribution and reproduction in any medium,

provided the original work is properly cited. © 2017 The Authors. *Ecology and Evolution* published by John Wiley & Sons Ltd.

Ecology and Evolution. 2017;1-10.

www.ecolevol.org

#### 1 | INTRODUCTION

As the rate of climate change is increasing, it might occur faster than the capacity of plant species to adapt (Ramírez-Valiente, Valladares, Gil, & Aranda, 2009). Phenotypic plasticity rather than genetic diversity is likely to play a crucial role in allowing short-term ecological response of plant species under rapid climate change (Gratani, 2014; Gratani et al., 2014; Puglielli, Crescente, Frattaroli, & Gratani, 2015; Vitasse, et al., 2010). Plasticity may even be adaptive, promoting species establishment and persistence under new climatic conditions (Ghalambor, McKay, Carroll, & Reznick, 2007; Nicotra, et al., 2010). However, some studies show that different environmental conditions can also drive to canalization processes (e.g., Lamy, et al., 2011; Valladares et al., 2002).

Rapid climate change represents a selective force that can drive genetic changes or induce phenotypic plasticity within populations (Jump & Peñuelas, 2005). However, in drought situations, phenotypic plasticity can succeed over evolutionary adaptation (Gimeno, Pías, Lemos-Filho, & Valladares, 2009; Nicotra, Hermes, Jones, & Schlichting, 2007), even blurring ecotypic divergence (Baquedano, Valladares, & Castillo, 2008; Santiso & Retuerto, 2017).

Among the plethora of plastic responses that plant species can exhibit in response to drought, short-term physiological plasticity in traits such as stomatal conductance and photosynthetic rate might be advantageous (Sultan, 2000). Drought represents one of the main limiting factors in Mediterranean ecosystems (Flexas et al., 2014) severely limiting the capacity for  $CO_2$  assimilation (Pastenes, Pimentel, & Lillo, 2005; Puglielli, Redondo-Gómez, Gratani, & Mateos-Naranjo, 2017). However, the plant capacity to face drought stress may depend as much as on the photosynthetic recovery (Varone & Gratani, 2015), which in turn depends on the degree and velocity of photosynthesis decline during water depletion (Chaves, Flexas, & Pinheiro, 2009). Such responses rely on short-term physiological plasticity to contrasting environmental conditions.

Short-term physiological plasticity is particularly important for widely distributed Mediterranean plant species, which represent a good model to investigate whether different provenances respond differently to water stress and recovery due to their short-term physiological plasticity (Santiso & Retuerto, 2017).

Mediterranean *Cistus* spp. show a relatively high physiological plasticity in response to drought (Bongers et al., 2017; Catoni, Gratani, & Varone, 2012; Grant et al., 2014) due to their ability to maximize growth and physiological performance during the favorable periods (Bongers et al., 2017; Puglielli, Spoletini, Fabrini, & Gratani, 2017). Accordingly, a negative trade-off between plant maximum photosynthetic rate in the favorable period and the ability to maintain photo-synthesis under adverse conditions has been recently demonstrated (Zhang, Sack, Cao, Wei, & Li, 2017). However, *Cistus* spp. also show a noticeable resilience in their ability to respond to stress factors (see Correia & Ascensão, 2017 for a synthesis; Puglielli, Cuevas Román, et al., 2017).

We therefore hypothesized that the short-term physiological response to stress and that to subsequent recovery, quantified via phenotypic plasticity index (PI, *sensu* Valladares et al., 2000), can show a positive trade-off in order to offset the costs of the photosynthetic decline under adverse conditions. We tested our hypothesis in the three widespread *Cistus* spp. (namely *C. creticus* subsp. *eriocephalus*, *C. monspeliensis*, and *C. salvifolius*) grown from seeds of different provenances under common garden conditions. In particular, we asked the following questions: (1) Can such trade-off be independent of the species and their strategies to cope with drought? (2) Can different provenances of the same species differ in terms of PI thus altering the expected trade-off?

Such evidences are particularly important for Cistus spp., considering that they are representative of the early successional stages in the Mediterranean Basin shrublands (Puglielli, Varone, Gratani, & Catoni, 2017). Shrubs' potential resilience to environmental changes deserves particular attention in those areas characterized by pronounced seasonal dynamics and threatened by climate change, such as the Mediterranean ones.

#### 2 | MATERIALS AND METHODS

# 2.1 | Plant material, study area, and experimental conditions

Seeds of Cistus monspeliensis (CM), C. salvifolius (CS), and C. creticus subsp. eriocephalus (CE) from different provenances (n = 100 seeds per species) were obtained from Sardinian Germplasm Bank (BG-SAR). In particular, CM seeds were collected in South Spain (referred as CMSp, Loc. Pantano Quebrajano, 37°37'57.7"N; 03°43'43.9"W, Andalucía) and in Sardinia (referred as CMS, Loc. Guspini, 39°32'32"N; 8°38'02"E, Medio Campidano). CS seeds were collected in southwest Spain (referred as CSSp, Loc. Huelva, 37°15'41"N; 6°57'54"W, Andalucia) and in Sardinia (referred as CSS, Loc. Portixeddu, 39°26'32"N; 8°24'37"E, Carbonia-Iglesias). CE seeds were collected in Sardinia (referred as CES, Loc. Portixeddu, 39°26'32"N; 8°24'37"E, Carbonia-Iglesias) and on the Italian mainland (referred as CEF, Loc. Foce del Garigliano, 41°13'23"N; 13°45'45"E, Caserta). The choice of CE seeds from the Italian mainland is because the species is not present in Spain. Details on seed germination protocols are reported in Puglielli, Spoletini et al. (2017).

The experiment was carried out under natural conditions inside the Botanical Garden of Sapienza University of Rome (41°53'33"N, 12°27'54"E, 17 m a.s.l.). For each species and provenance, two-yearold plants were selected. This plant age is important since the first 2 years after seedling establishment are critical for determining the successful recovery of *Cistus* spp. population in the natural environment (Quintana, Cruz, Fernández-González, & Moreno, 2004).

Until the onset of the experiment (on 12 July 2016, Day 0), 90 plants (i.e., 3 species × 2 provenances × 15 individuals per provenance) were arranged in a completely randomized design (CRD) and watered regularly to field capacity. We then marked 10 shoots per plant within each provenance which were used for subsequent measurements.

Plant water status, gas exchange, and chlorophyll fluorescence measurements were performed on Day 0 when all the plants were well watered. Thereafter, the water stress was imposed by withholding The remaining five plants per provenance were kept under daily irrigation. The water stress experiment was stopped when stomatal conductance in stressed plants was below 0.05 mol m<sup>-2</sup> s<sup>-1</sup> which is indicative of a severe water stress condition (Medrano, Escalona, Bota, Gulías, & Flexas, 2002). After this threshold, irrigation was restored, and the recovery phase was followed. The recovery was considered to have occurred when stomatal conductance was above 0.20 mol m<sup>-2</sup> s<sup>-1</sup>, which is a common value found for *Cistus* well-watered plants in pot experiments (Gallé, Florez-Sarasa, El Aououad, & Flexas, 2011; Puglielli, Redondo-Gómez, et al., 2017). On the whole, the experiment lasted 12 days (the last day is hereafter referred as Day 12).

During the experiment, mean maximum daily air temperature was  $34.5 \pm 0.7^{\circ}$ C, and mean minimum daily air temperature was  $22.3 \pm 2.1^{\circ}$ C. Relative humidity varied between 18 and 56%. Data were obtained from the meteorological station placed in the Botanical Garden of Sapienza University of Rome.

#### 2.2 | Plant water status

Water potential ( $\Psi_{Pd}$ , MPa) and relative water content (RWC<sub>Pd</sub>, %) were measured at predawn on three apical shoots belonging to different plants randomly selected from each provenance per sampling occasion.  $\Psi_{Pd}$  was measured by a pressure chamber (SKPM 1400, Sky Instruments, Powys, UK).

RWC<sub>Pd</sub> was calculated as:

$$[(FW-DW)/(TW-DW)] \times 100,$$

where FW was the apical shoot fresh weight; DW was the dry weight after drying at 80°C until constant weight was reached; and TW was the apical shoot weight after rehydration until saturation in distilled water for 24 hr at 4°C in the darkness.

Being a pot experiment, and considering the below-mentioned destructive measurements necessary to determine shoot gas exchange parameters,  $\Psi_{pdi}$  and RWC<sub>pd</sub> were only measured in the three main stages of the imposed stress: Day 0 (first day), Day 6 (maximum stress), and Day 12 (occurred recovery). This allowed us to limit excessive sampling of the available plant material.

# 2.3 | Shoot gas exchange and chlorophyll fluorescence

Gas exchange measurements were performed using an infrared gas analyzer in an open system (LCpro+, ADC, UK), equipped with a  $6.25 \text{ cm}^2$  leaf chamber (PLC, Parkinson Leaf Chamber). Measurements were carried out in the morning (10.00–11.00 a.m.) on all the leaves of three to five apical shoots belonging to different plants and randomly selected from each provenance per sampling occasion. The following parameters were determined: net photosynthesis per unit leaf area (µmol CO<sub>2</sub> m<sup>-2</sup> s<sup>-1</sup>), stomatal conductance (mol H<sub>2</sub>O m<sup>-2</sup> s<sup>-1</sup>)

transpiration (mmol  $H_2O m^{-2} s^{-1}$ ), and photosynthetic photon flux density (PPFD, µmol photons  $m^{-2} s^{-1}$ ). Gas exchange parameters were measured at ambient CO<sub>2</sub> (of 400 ppm) and leaf temperature (coefficient of variation during measurements of 1%). Relative humidity ranged between 50 and 60% during measurements, and PPFD was always above 1,500.

-WILEY

Measurements of chlorophyll fluorescence were carried out on the same apical shoots of gas exchange measurements, using a portable modulated fluorometer (OS5p, Opti-Sciences, USA).

Chlorophyll fluorescence measurements were carried out at midday at saturating PPFD (i.e., 1,500 µmol photons m<sup>-2</sup> s<sup>-1</sup>) ensuring a uniform light distribution on leaf surface while maintaining an inclination of the fluorometer pulse source at 45°. Prior to photosynthesis measurements, maximum quantum efficiency of PSII photochemistry  $(F_v/F_m)$  was measured on all the leaves of each apical shoot of each plant after 30 min of dark adaptation with leaf clips. Basal fluorescence  $(F_0)$  was obtained with a light pulse of ~0.1 µmol m<sup>-2</sup> s<sup>-1</sup>, while maximum fluorescence  $(F_m)$  with a light-saturating pulse (~8,000 µmol m<sup>-2</sup> s<sup>-1</sup>) for 0.8 s.  $F_v/F_m$  was calculated as  $(F_m-F_0)/F_m$ .

In each sampling occasion, after the completion of gas exchange and chlorophyll fluorescence measurements, the apical shoots were cut, and total leaf area (TLA, m<sup>2</sup>) was measured. The final dataset thus included net photosynthesis (A<sub>a</sub>, µmol CO<sub>2</sub> s<sup>-1</sup>), stomatal conductance (gs, mol  $H_2O s^{-1}$ ), and transpiration (E, mmol  $H_2O s^{-1}$ ) for the entire apical shoot estimated by multiplying the mean value of each gas exchange parameter per TLA, while  $F_v/F_m$  values per each apical shoot were obtained by averaging the  $F_v/F_m$  measured for all the leaves of each apical shoot. The choice to express gas exchange parameters normalized by TLA, or as average for the entire shoot in the case of  $F_{\rm v}/F_{\rm m}$ , was due to the necessity to exclude any difference in leaf number between species and provenances. In order to detect eventual leaf shedding, which is a common response of Cistus spp. under drought (Correia & Ascensão, 2017), the total number of leaves per shoot was counted in both stressed and control plants on 10 apical shoots from each provenance and per sampling occasion before physiological measurements

#### 2.4 | Data analysis

Pearson pairwise correlation coefficients and regression analysis were used to identify bivariate relationships between the considered traits at  $p \le .05$ .

The phenotypic plasticity index (PI, Valladares et al., 2000) was calculated for each provenance to quantify the degree of phenotypic plasticity in response to stress (PI<sub>stress</sub>) and recovery (PI<sub>recoven</sub>) for each of the considered traits. In particular, PI was calculated as: the [(maximum mean–minimum mean)/maximum mean]. For PI<sub>stress</sub>, the numerator was the difference between the mean value of the trait measured for stressed plants at Day 0 (i.e., first day of the experiment) and at Day 6 (i.e., day of maximum stress), and the denominator was the mean value of the trait measured at Day 0.

PI<sub>recovery</sub> was calculated by replacing the value of the trait measured at Day 0 with that measured at Day 12 (i.e., maximum recovery). Then,

 $PI_{recovery}$  was regressed against  $PI_{stress}$  via linear regression analysis (n = 36). In order to prove the predictive ability of the generated linear model, it was cross-validated by randomly assigning the data to fivefolds (n = 7-8 per fold). Each fold was removed, in turn, while the remaining data were used to refit the regression model and to predict at the deleted observations. Cross-validation was implemented through the function CVIm included in the R package DAAG (Maindonald & Braun, 2015).

Differences between provenances in  $Pl_{stress}$  and  $Pl_{recovery}$  were tested by one-way ANOVA. Differences were considered significant at  $p \le .05$ . One-way ANOVA was also used to test for within treatment differences in total leaf number per shoot between sampling days.

Moreover, to test if species shared a common pattern of drought stress response, a principal component analysis (PCA) per species by including all the considered physiological variables grouped by water treatment was carried out. Then, a two-way ANOVA per species on the PC explaining the highest proportion of variance (i.e., PC1) was performed in order to test the effect of the factors provenance (*Pr*), water treatment (WT), and their interaction (*Pr*\*WT). Multiple comparisons were analyzed by a Tukey test. Such approach was used in order to reduce multiple testing, considering that the use of emerging collective properties (expressed by PC1) as primary variable allows for an equally robust approach (Giuliani, 2017). PCA and two-way ANOVA were performed only on data of the day of maximum stress (Day 6) in order to evaluate if the factor provenance could affect PI estimates.

#### 3 | RESULTS

During stress imposition,  $\Psi_{Pd}$  decreased significantly reaching the lowest values at Day 6 for all the considered provenances, with values between -2.23 and -3.4 MPa. At Day 12,  $\Psi_{Pd}$  was on average 77% of that measured at Day 0. Pearson pairwise correlation coefficients were all significant highlighting a strong coordination among the physiological variables (mean  $R = 0.79 \pm 0.13$ ). gs,  $F_v/F_m$ , and RWC<sub>Pd</sub> declined in parallel with  $\Psi_{Pd}$  and recovered in Day 12 (Figure 1a-c). These relationships also held at the intraspecific level, even if CE and CM showed higher  $R^2$  for the relationships  $gs-\Psi_{Pd}$  and  $F_v/F_m-\Psi_{Pd}$  compared to CS. The latter, in turn, showed the highest  $R^2$  for the relationship RWC<sub>pd</sub>- $\Psi_{Pd}$  (Figure 1d-f).

The PCA returned two axes of variation for each species with percentages of explained variance between 78 and 80 for PC1 and between 11 and 14 for PC2. PC1 was in fact correlated (p < .05) with all the physiological variables (Table 1), independently of the species and the provenance, highlighting a reduced performance in stressed plants compared to control ones. On the other hand, PC2 showed an eigenvalue lower than 1, so it was discarded from farther analyses.

The two-way ANOVA showed that the factor Pr was significant only in CM (Table 2) even if the significant effect was not due to differences between provenances subjected to the same treatments. This was also true for the significant interaction  $Pr^*WT$  observed for CE and CS. Overall, as expected, WT accounted for most of the variance (Table 2).

No significant differences in mean PI were found between provenances during stress as well as during recovery. Accordingly, PI<sub>stress</sub> and PI<sub>recovery</sub> showed roughly the same magnitude (Table 3).

The absence of leaf shedding was observed in both control and stressed plants (Figure 2) with no significant differences throughout the experiment. A highly significant and positive relationship between  $PI_{stress}$  and  $PI_{recovery}$  across species was found, and the mean square error (MSE) obtained after cross-validation was 0.03 ± 0.01 (Figure 3).

#### 4 | DISCUSSION

A relatively high short-term plasticity was highlighted in the three species independent of the provenance. As such, the investigated provenances show a similar magnitude of decrease in the physiological leaf traits in response to drought as well as a similar increase in reaching the maximum recovery. The similar plastic behavior between provenances may be explained by considering that the physiological adjustments allow species to cope with short-term changes in environmental conditions (Bongers et al., 2017; Gratani et al., 2014; Puglielli, et al., 2015; Puglielli, Redondo-Gómez, et al., 2017 Sultan, 2000). The observed pattern of plasticity was not otherwise necessarily linked to a similar drought response. In fact, the three species show species-specific strategies in drought response. The relationships  $\Psi_{\rm Pd}$  versus gs, and  ${\rm RWC}_{\rm Pd}$  highlight that CE and CM are characterized by a greater stomatal control of the photosynthetic process (i.e., higher dependency of gs on  $\Psi_{Pd}$  changes, Flexas, Escalona, & Medrano, 1998), whereas CS strategy could rely to a greater extent on osmotic adjustments (i.e., lower dependency of RWC<sub>Pd</sub> on  $\Psi_{Pd}$  changes), according to Catoni, Gratani, Bracco, and Granata (2017).

Phenotypic plasticity has often been assumed to be beneficial under stress conditions (see Gratani, 2014 for a review), even if canalization often occurs at the expense of phenotypic plasticity in stressful environments (Valladares et al., 2002). The convergence in terms of the magnitude of phenotypic plasticity found between these congeneric species as well as between provenances in response to drought seems to integrate both views. The results are also in accordance with the ecology of Cistus spp. whose ability to counteract stress factors is constrained by their phenology (Correia & Ascensão, 2017). In fact, Cistus spp. are relatively short-lived species that tend to optimize resource acquisition by minimizing construction costs (Hernandez, Pausas, & Vilagrosa, 2011; Lloret, et al., 2016; Puglielli, Cuevas Román, et al., 2017; Saura-Mas & Lloret, 2007). As a consequence, they would rely on physiological plasticity more than morphological in order to counteract short-term stressful events. This statement is supported by the greater physiological than morphological plasticity found by Zunzunegui et al. (2009) for the semideciduous Halimium halimifolium in response to stress factors. A widely recognized characteristic of Cistus spp. is also their resilience ability (Correia & Ascensão, 2017; Gallé et al., 2011; Puglielli, Cuevas Román, et al., 2017) as they can maximize growth (Correia & Ascensão, 2017; Puglielli, Spoletini, et al., 2017) and improve their performance as soon as the favorable conditions are restored

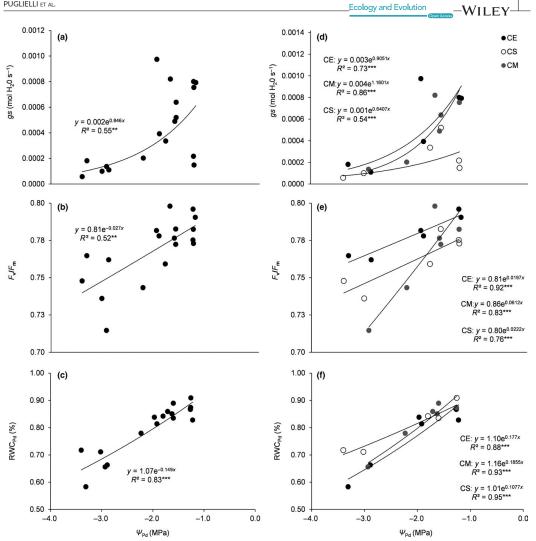


FIGURE 1 Relationship between predawn water potential ( $\Psi_{Pd}$ ) and (a) stomatal conductance (gs), (b) maximum quantum efficiency of PSII photochemistry (F<sub>v</sub>/F<sub>m</sub>), and (c) predawn relative water content (RWC<sub>pd</sub>) across species and days of experiment (n = 3 stressed plants per provenance). The panels d, e, and f display the same relationships within each species. The fitted equations as well as their R<sup>2</sup> are shown. \*\* and \*\*\* indicate p < .01 and .0001, respectively. CE, Cistus creticus subs. eriocephalus; CS, C. salvifolius, and CM, C. monspeliensis

(Bongers et al., 2017; Puglielli, Redondo-Gómez, et al., 2017; Puglielli, Cuevas Román, et al., 2017). A high degree of phenotypic plasticity has often been associated with strong performance under favorable conditions (Lortie & Aarssen, 1996; Valladares, Gianoli, & Gómez, 2007). However, the latter was recently related to a lower survival under drought for C. salvifolius (Bongers et al., 2017). This evidence suggests that there is an intrinsic cost deriving from the performance maximization during a favorable period and the ability of the species to face, or even survive, drought. Moreover, this is also in accordance with the results of the meta-analysis carried out by Zhang et al. (2017). Our results partly contradict these evidences in terms of physiological plasticity

patterns in the short-term. We found a strong positive relationship between  $\mathsf{PI}_{\mathsf{stress}}$  and  $\mathsf{PI}_{\mathsf{recovery}}$  with most of the points falling in the top right part or tightly around the 1:1 line in Figure 3, underlining that a tradeoff exists between the plastic response to stress and that to recovery. The only exception is represented by the combination PI<sub>stress</sub>-PI<sub>recovery</sub> found for gas exchange parameters in CS, which crossed the 1:1 line. We argue that such a response is related to the lower degree of stomatal control found for CS (i.e., a lower dependency of gs on  $\Psi_{\rm Pd}$  changes), which favors a high degree of recovery for gas exchange parameters when favorable conditions are restored. In fact, a lower stomatal control of the photosynthetic process in CS, compared to CE and CM, was

# 

	CE	CE			СМ	СМ		
	PC1	PC2	PC1	PC2	PC1	PC2		
% Variance	80	14	78	11	79	13		
A <sub>a</sub>	0.98	0.16	0.97	0.13	0.98	-0.11		
gs	0.94	0.25	0.93	0.34	0.98	-0.11		
Е	0.98	0.15	0.91	0.38	0.95	-0.09		
$F_v/F_m$	0.80	0.41	0.74	-0.57	0.57	0.80		
$\Psi_{\rm Pd}$	-0.87	0.46	-0.89	0.33	-0.87	0.34		
RWC <sub>Pd</sub>	0.80	-0.60	0.87	-0.07	0.90	0.17		

 $A_{\rm a}$ , net photosynthesis per unit leaf area; gs, stomatal conductance; E, transpiration;  $F_{\rm v}/F_{\rm m}$ , maximum quantum efficiency of PSII photochemistry;  $\Psi_{\rm Pd}$ , predawn water potential; and RWC\_{\rm Pd}, predawn relative water content.

The percentage of variance explained by each PC is also shown.

Bold values indicate a significant correlation between the variable and PCs.

 TABLE 2
 Results of the two-way ANOVA (F and p values) for the first principal component (PC1) extracted per each species (see Table 1)

Species	Response variable	Factors	F value	p Value
CE	PC1	Pr	1.58	.232
		WT	76.17	1.50E-06
		Pr*WT	9.04	.011
CS	PC1	Pr	1.78	.196
		WT	205.28	1.20E-12
		Pr*WT	6.79	.016
СМ	PC1	Pr	1.58	.232
		WT	76.17	1.50E-06
		Pr*WT	9.04	.011

The main effects of provenance (Pr), water treatment (WT), and the first-order interaction ( $Pr^*WT$ ) are shown. Bold values indicate p value <.05. Species are labeled as in Table 1.

also found to allow recovery during the transition between winter (i.e., chilling stress) and spring seasons (Puglielli, Cuevas Román, et al., 2017) and it was also reported by Correia and Catarino (1994) in response to drought. We can affirm that CS falls in such trade-off.

Our results support the conclusion that the highlighted trade-off can justify the costs of the greater plasticity in response to stress generally found for *Cistus* spp. (Bongers et al., 2017; Catoni et al., 2012; Grant et al., 2014). Also, the absence of leaf shedding during stress suggests that the observed trade-off may be involved in delaying leaf shedding during short-term stress periods, thus providing a profit for these species. These findings fit the ecological behavior of such species and call for further research on the physiological mechanisms that allow such responses. We argue that one of the mechanisms behind this trade-off is represented by leaf paraheliotropism, a key aspect of the adaptive strategies of *Cistus* spp. (Correia & Ascensão, 2017; Flexas et al., 2014; Gratani & Bombelli, 1999; Oliveira & Peñuelas, 2004; Werner, Correia, & Beyschlag, 1999, 2002), which are known to favor gas exchange

 
 TABLE 1
 Factor loadings for principal component analysis (PCA) carried out on the considered physiological traits for Cistus creticus subs. eriocephalus (CE), C. salvifolius (CS), and C. monspeliensis (CM)

**TABLE 3** Phenotypic plasticity index measured in response to stress (PI<sub>stress</sub>) and recovery (PI<sub>recovery</sub>) measured per each considered variable for *Cistus monspeliensis from* southwest Spain (CMSp) and from Sardinia (CMS), *C. salvifolius* from southwest Spain (CSSp) and from Sardinia (CSS), and *C. creticus* subsp. *eriocephalus* from Sardinia (CES) and from the Italian mainland (CEF)

	Pl <sub>stress</sub>	PI <sub>recovery</sub>	Pl <sub>stress</sub>	PI <sub>recovery</sub>
	CES	.,	CEF	,
A <sub>a</sub>	0.75	0.60	0.91	0.82
gs	0.77	0.54	0.86	0.89
Ε	0.73	0.58	0.90	0.91
$F_v/F_m$	0.08	0.02	0.07	0.03
$\Psi_{\text{Pd}}$	0.62	0.42	0.58	0.32
RWC <sub>Pd</sub>	0.33	0.28	0.20	0.21
Mean	0.55	0.41	0.59	0.53
	CSSp		CSS	
A <sub>a</sub>	0.71	0.72	0.63	0.80
gs	0.54	0.70	0.61	0.89
Ε	0.48	0.63	0.32	0.83
$F_v/F_m$	0.45	0.03	0.45	0.04
$\Psi_{\text{Pd}}$	0.58	0.40	0.63	0.53
RWC <sub>Pd</sub>	0.18	0.16	0.21	0.14
Mean	0.49	0.44	0.48	0.54
	CMSp		CMS	
A <sub>a</sub>	0.71	0.71	0.69	0.72
gs	0.73	0.75	0.72	0.79
Ε	0.60	0.66	0.78	0.74
$F_v/F_m$	0.27	0.07	0.27	0.07
$\Psi_{\text{Pd}}$	0.43	0.23	0.45	0.45
RWC <sub>Pd</sub>	0.11	0.09	0.23	0.26
Mean	0.48	0.42	0.52	0.51

 $A_{\rm a^*}$  net photosynthesis per unit leaf area; gs, stomatal conductance; E, transpiration;  $F_{\rm v}/F_{\rm m}$ , maximum quantum efficiency of PSII photochemistry;  $\Psi_{\rm pd^*}$  predawn water potential; and RWC\_{\rm Pd^\*} predawn relative water content. Mean values are also shown.

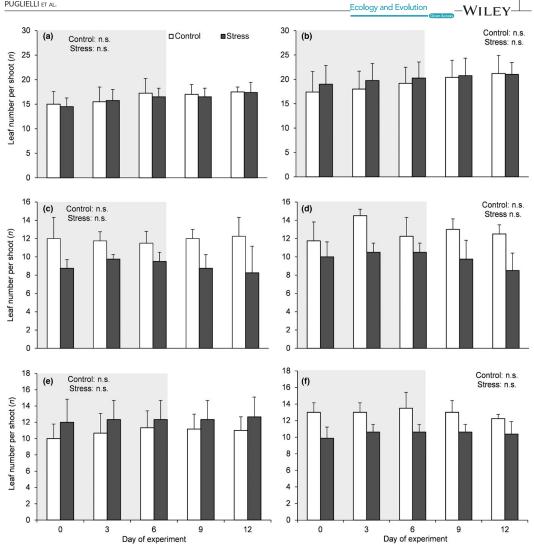


FIGURE 2 Mean values (±SD) of leaf number per shoot in: (a-b) Cistus monspeliensis from Sardinia and from southwest Spain, (c-d) C. creticus subsp. eriocephalus from Sardinia and from the Italian mainland, and (e-f) C. salvifolius from southwest Spain and from Sardinia. Differences were considered only within treatment (Control and Stress, white and gray bars, respectively) by considering sampling day as main factor (one-way ANOVA,  $p \le .05$ , n = 10). Shaded areas indicate the days of withholding irrigation

recovery in these species after drought stress suppression (Puglielli, Redondo-Gómez, et al., 2017). However, the underlying mechanisms of such response are beyond the scope of the present work.

In terms of the considered parameters,  $F_v/F_m$ , a measure of the degree of photoinhibition (Oliveira & Peñuelas, 2002), was the only one which was decoupled from the  $PI_{stress}$ - $PI_{recovery}$  trade-off. This is not surprising, as both physiological and morphological mechanisms are known to be less effective in allowing  $F_v/F_m$  recovery after drought stress in Cistus spp. (Correia & Ascensão, 2017). Otherwise, the results suggest that changes in  $F_v/F_m$  do not represent a major

factor in drought stress-induced photosynthesis depression as gas exchange parameters widely recovered after restoring irrigation, according to the result obtained for other Mediterranean species (Catoni et al., 2017; Flexas et al., 1998). Moreover, low  $\Psi_{\text{Pd}}$  does not always lead to severe reduction of  $F_v/F_m$  in Cistus leaves (Grant et al., 2014). We suggest that  $F_v/F_m$  response may be mostly related to very long-term drought events in these species. However, as  $F_v/F_m$  changes in Cistus spp. are also buffered by structural modifications of the light-harvesting complexes in leaves formed in different environmental conditions (Grant et al., 2014; Puglielli, Cuevas

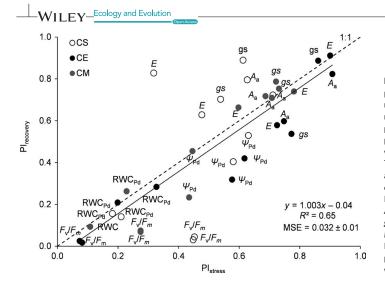


FIGURE 3 Relationship between the phenotypic plasticity index measured in response to stress (PI<sub>stress</sub>) and that to recovery (PI<sub>recovery</sub>) for the considered physiological traits. Values per each physiological parameter and provenance were used as experimental units (n = 36). The fitted equation, its R<sup>2</sup>, the 1:1 line as well as the mean square error (MSE) obtained after cross-validation (see Materials and Methods section) are shown. A<sub>a</sub>, net photosynthesis per unit leaf area; gs, stomatal conductance; E, transpiration;  $F_v/F_m$ , maximum quantum efficiency of PSII photochemistry;  $\Psi_{Pd}$ , predawn water potential; and RWC<sub>Pd</sub>, predawn relative water content

Román, et al., 2017),  $F_v/F_m$  interpretation can be much more complex. At any rate, our statements on the absence of a significant photoinhibition are confirmed by the lack of leaf shedding in stressed plants. Leaf shedding during summer in *Cistus* spp. is in fact caused by chronic photoinhibition, which is usually detected through deep  $F_v/F_m$  reduction (Werner et al., 1999, 2002).

In conclusion, our results confirmed the hypothesized trade-off between the extent of the plastic response to stress and that to recovery. The trade-off contributes in explaining the profit, more than the cost, of a higher physiological plasticity in response to short-term stress imposition for *Cistus* spp. Based on our evidence, the highlighted behavior is involved in avoiding premature leaf shedding in short-term stressful events. This may also represent a good strategy to hold the more costly summer leaves (compared to winter leaves, Puglielli G. & Varone L. unpublished) in order to maintain relatively high productivity to face more prolonged drought events. Species that are constrained to maximize their performance during the favorable period, such as *Cistus* spp., have to sustain a higher cost in terms of plasticity when drought occurs. We demonstrated that such cost is paid back in terms of a higher short-term plasticity in the recovery.

However, the relationship  $PI_{stress}$  versus  $PI_{recovery}$  seems to be parameter-specific and therefore deserves to be tested including a wide range of species and traits in order to get a deeper overview of the costs and/or profits arising from a greater plasticity in response to stress factors. This is particularly important considering that climate change will modify the frequency of stressful events (Giorgi & Lionello, 2008), calling for major attention on the resilience mechanisms of species inhabiting environments threatened by climate change, such as the Mediterranean Basin.

#### ACKNOWLEDGMENT

The authors want to thank Prof. Gianluigi Bacchetta and the Sardinian Germplasm Bank (BG-SAR) for supplying seed material, and the two

anonymous Reviewers and the Editors for their suggestions to improve the manuscript.

#### CONFLICT OF INTEREST

None declared.

#### AUTHOR CONTRIBUTIONS

All authors provided substantial contributions to conception and design, acquisition of data, or analysis and interpretation of data, drafted the article and revised it critically for important intellectual content, and gave final approval of the version to be published.

#### ORCID

Giacomo Puglielli 🕩 http://orcid.org/0000-0003-0085-4535

#### REFERENCES

- Baquedano, F., Valladares, F., & Castillo, F. J. (2008). Phenotypic plasticity blurs ecotypic divergence in the response of *Quercus coccifera* and *Pinus halepensis* to water stress. *European Journal of Forest Research*, 127, 495–506.
- Bongers, F. J., Olmo, M., Lopez-Iglesias, B., Anten, N. P. R, Villar, R. (2017). Drought responses, phenotypic plasticity and survival of Mediterranean species in two different microclimatic sites. *Plant Biology*, 19, 386–395. https://doi.org/10.1111/plb.12544
- Catoni, R., Gratani, L., Bracco, F., & Granata, M. U. (2017). How water supply during leaf development drives water stress response in *Corylus* avellana saplings. *Scientia Horticulturae-Amsterdam*, 214, 122–132.
- Catoni, R., Gratani, L., & Varone, L. (2012). Physiological, morphological and anatomical trait variations between winter and summer leaves of *Cistus* species. *Flora*, 207, 442–449.
- Chaves, M. M., Flexas, J., & Pinheiro, C. (2009). Photosynthesis under drought and salt stress: Regulation mechanisms from whole plant to cell. Annals of Botany (London), 103, 551–560.

- Correia, O., & Ascensão, L. (2017). Summer semi-deciduous species of the Mediterranean landscape: A winning strategy of *Cistus* species to face the predicted changes of the Mediterranean climate. In A. Ansari, S. S. Gill, & M. Naeem (Eds.), *Plant biodiversity: Monitoring, assessment and conservation* (pp. 195–217). Oxford, UK: CABI.
- Correia, O., & Catarino, F. M. (1994). Seasonal changes in soil-to-leaf resistance in Cistus sp. and Pistacia lentiscus. Acta Oecologica, 15, 289–300.
- Flexas, J., Diaz-Espejo, A., Gago, J., Gallé, A., Galmés, J., Gulías, J., ... Medrano, H. (2014). Photosynthetic limitations in Mediterranean plants: A review. *Environmental and Experimental Botany*, 103, 12–23.
- Flexas, J., Escalona, J. M., & Medrano, H. (1998). Down-regulation of photosynthesis by drought under field conditions in grapevine leaves. *Australian Journal of Plant Physiology*, 25, 893–900.
- Gallé, A., Florez-Sarasa, I., El Aououad, H., & Flexas, J. (2011). The Mediterranean evergreen Quercus ilex and the semi-deciduous Cistus albidus differ in their leaf gas exchange regulation and acclimation to repeated drought and re-watering cycles. Journal of Experimental Botany, 62, 5207–5216.
- Ghalambor, C. K., McKay, J. K., Carroll, S. P., & Reznick, D. N. (2007). Adaptive versus non-adaptive phenotypic plasticity and the potential for contemporary adaptation in new environments. *Functional Ecology*, 21, 394–407.
- Gimeno, T. E., Pías, B., Lemos-Filho, J. P., & Valladares, F. (2009). Plasticity and stress tolerance override local adaptation in the responses of Mediterranean holm oak seedlings to drought and cold. *Tree Physiology*, 29, 87–98.
- Giorgi, F., & Lionello, P. (2008). Climate change projections for the Mediterranean region. Global and Planetary Change, 63, 90–104.
- Giuliani, A. (2017). The application of principal component analysis to drug discovery and biomedical data. *Drug Discovery Today*, 22, 1069–1076.
- Grant, O.M., Tronina, Ł., García-Plazaola, J.I., Esteban, R., Santos Pereira, J., & Chaves, M.M. (2014). Resilience of a semi-deciduous shrub, *Cistus salvifolius*, to severe summer drought and heat stress. *Functional Plant Biology*, 42, 219–228.
- Gratani, L. (2014). Plant phenotypic plasticity in response to environmental factors. Advances in Botany. ID 208747. https://doi. org/10.1155/2014/208747
- Gratani, L., & Bombelli, A. (1999). Leaf anatomy, inclination, and gas exchange relationships in evergreen sclerophyllous and drought semideciduous shrub species. *Photosynthetica*, 37, 573–585.
- Gratani, L., Crescente, M. F., D'amato, V., Ricotta, C., Frattaroli, A. R., & Puglielli, G. (2014). Leaf traits variation in *Sesleria nitida* growing at different altitudes in the Central Apennines. *Photosynthetica*, 52, 386–396.
- Hernandez, E. I., Pausas, J. G., & Vilagrosa, A. (2011). Leaf physiological traits in relation to resprouter ability in the Mediterranean Basin. *Plant Ecology*, 212, 1959–1966.
- Jump, A. S., & Peñuelas, J. (2005). Running to stand still: Adaptation and the response of plants to rapid climate change. *Ecology Letters*, 8, 1010–1020.
- Lamy, J.-B., Bouffier, L., Burlett, R., Plomion, C., Cochard, H., Delzon, S. (2011). Uniform selection as a primary force reducing population genetic differentiation of cavitation resistance across a species range. *PLoS ONE*, 6, E23476.
- Lloret, F., de la Riva, E. G., Pérez-Ramos, I. M., Marañón, T., Saura-Mas, S., Díaz-Delgado, R., ... Villar, R. (2016). Climatic events inducing die-off in Mediterranean shrublands: Are species' responses related to their functional traits? *Oecologia*, 180, 961–973.
- Lortie, C. J., & Aarssen, L. W. (1996). The specialization hypothesis for phenotypic plasticity in plants. *International Journal of Plant Science*, 157, 484-487.
- Maindonald, J. H., & Braun, J. W. (2015). Data analysis and graphics data and functions package for R (DAAG). In J. H. Maindonald, & J. W. Braun (Eds.), *Data analysis and graphics using R.* Cambridge, UK: Cambridge University Press.

Medrano, H., Escalona, J. M., Bota, J., Gulías, J., & Flexas, J. (2002). Regulation of photosynthesis of C3 plants in response to progressive drought: Stomatal conductance as a reference parameter. *Annals of Botany (London)*, 89, 895–905.

WILEY

- Nicotra, A. B., Atkin, O. K., Bonser, S. P., Davidson, A. M., Finnegan, E. J., Mathesius, U., ... van Kleunen, M. (2010). Plant phenotypic plasticity in a changing climate. *Trends in Plant Science*, 15, 684–692.
- Nicotra, A. B., Hermes, J. P., Jones, C. S., & Schlichting, C. D. (2007). Geographic variation and plasticity to water and nutrients in *Pelargonium australe. New Phytologist*, 176, 136–149.
- Oliveira, G., & Peñuelas, J. (2002). Comparative protective strategies of Cistus albidus and Quercus ilex facing photoinhibitory winter conditions. Environmental and Experimental Botany, 47, 281–289.
- Oliveira, G., & Peñuelas, J. (2004). Effects of winter cold stress on photosynthesis and photochemical efficiency of PSII of the Mediterranean *Cistus albidus* L. and *Quercus ilex* L. *Plant Ecology*, 175, 179–191.
- Pastenes, C., Pimentel, P., & Lillo, J. (2005). Leaf movements and photoinhibition in relation to water stress in field-grown beans. *Journal of Experimental Botany*, 56, 425–433.
- Puglielli, G., Crescente, M. F., Frattaroli, A. R., & Gratani, L. (2015). Morphological, anatomical and physiological leaf trait plasticity of *Sesleria nitida* in open vs shaded conditions. *Polish Journal of Ecology*, 63, 10-22.
- Puglielli, G., Cuevas Román, F. J., Catoni, R., Moreno Rojas, J.M., Gratani, L., & Varone, L. (2017). Provenance effect on carbon assimilation, photochemistry and leaf morphology in Mediterranean Cistus species under chilling stress. *Plant Biology*, 19, 660–670.
- Puglielli, G., Redondo-Gómez, S., Gratani, L., & Mateos-Naranjo, E. (2017). Highlighting the differential role of leaf paraheliotropism in two Mediterranean Cistus species under drought stress and well-watered conditions. Journal of Plant Physiology, 213, 199–208.
- Puglielli, G., Spoletini, A., Fabrini, G., & Gratani, L. (2017). Temperature responsiveness of seedlings maximum relative growth rate in three Mediterranean Cistus species. Journal of Plant Ecology, 10, 331–339.
- Puglielli, G., Varone, L., Gratani, L., & Catoni, R. (2017). Specific leaf area (SLA) variations drive acclimation of *Cistus salvifolius* in different light environments. *Photosynthetica*, 55, 31–40.
- Quintana, J. R., Cruz, A., Fernández-González, F., & Moreno, M. J. (2004). Time of germination and establishment success after fire of three obligate seeders in a Mediterranean shrubland of central Spain. *Journal of Biogeography*, 31, 241–249.
- Ramírez-Valiente, J. A., Valladares, F., Gil, L., & Aranda, I. (2009). Population differences in juvenile survival under increasing drought are mediated by seed size in cork oak (Quercus suber L.). Forest Ecology and Management, 257, 1676–1683.
- Santiso, X., & Retuerto, R. (2017). Master of one trade: Arbutus unedo relies on plasticity to persist under habitats differing in water availability. Journal of Plant Ecology, 10, 869–881.
- Saura-Mas, S., & Lloret, F. (2007). Leaf and shoot water content and leaf dry matter content of Mediterranean woody species with different post-fire regenerative strategies. *Annals of Botany (London)*, 99, 545–554.
- Sultan, S. E. (2000). Phenotypic plasticity for plant development, function and life history. *Trends in Plant Science*, 5, 537–542.
- Valladares, F., Balaguer, L., Martinez-Ferri, E., Perez-Corona, E., Manrique, E. (2002). Plasticity, instability and canalization: Is the phenotypic variation in seedlings of sclerophyll oaks consistent with the environmental unpredictability of Mediterranean ecosystems? *New Phytologist*, 156, 457–467.
- Valladares, F., Gianoli, E., & Gómez, J. M. (2007). Ecological limits to plant phenotypic plasticity. New Phytologist, 176, 749–763.
- Valladares, F., Martinez-Ferri, E., Balaguer, L., Perez-Corona, E., Manrique, E. (2000). Low leaf-level response to light and nutrients in mediterranean evergreen oaks: A conservative resource-use strategy? New Phytologist, 148, 79–91.

- Varone, L., & Gratani, L. (2015). Leaf respiration responsiveness to induced water stress in Mediterranean species. *Environmental and Experimental Botany*, 109, 141–150.
- Vitasse, Y., Bresson, C. C., Kremer, A., Michalet, R., Delzon, S. (2010). Quantifying phenological plasticity to temperature in two temperate tree species. *Functional Ecology*, 24, 1211–1218.
- Werner, C., Correia, O., & Beyschlag, W. (1999). Two different strategies of Mediterranean macchia plants to avoid photoinhibitory damage by excessive radiation levels during summer drought. Acta Oecol, 20, 15–23.
- Werner, C., Correia, O., & Beyschlag, W. (2002). Characteristic patterns of chronic and dynamic photoinhibition of different functional groups in a Mediterranean ecosystem. *Functional Plant Biology*, 29, 999-1011.
- Zhang, Y.-J., Sack, L., Cao, K.-F., Wei, X.-M., & Li, N. (2017). Speed versus endurance tradeoff in plants: Leaves with higher photosynthetic

rates show stronger seasonal declines. *Scientific Reports*, 7, 42085. https://doi.org/10.1038/srep42085

Zunzunegui, M., Ain-Lhout, F., Díaz Barradas, M. C., Alvarez-Cansino, L., Esquivias, M. P., & García Novo, F. (2009). Physiological, morphological and allocation plasticity of a semi-deciduous shrub. Acta Oecologica, 35, 370–379.

How to cite this article: Puglielli G, Catoni R, Spoletini A, Varone L, Gratani L. Short-term physiological plasticity: Trade-off between drought and recovery responses in three Mediterranean *Cistus* species. *Ecol Evol*. 2017;00:1–10. https://doi.org/10.1002/ece3.3484

# Chapter 5

**General Discussion** 

The results highlight important aspects of the adaptive strategies of the three *Cistus* species. In particular, the mechanisms by which these species cope with air temperature changes during the early growth stage (Chapter 2) and with stress factors (in winter and summer, Chapter 3 and 4, respectively) were described, as well as the provenance-dependent patterns of response.

The findings are strengthened by considering that *Cistus* plants from different provenances were cultivated under common garden conditions thus excluding any environmental confounding effect. Moreover, the results are relative to the first two years after germination which are particularly important considering that *Cistus* spp. are obligate seeders (Moreira and Pausas 2012; Pausas and Schwilk 2012), meaning that they rely on seedling recruitment after disturbance (Pausas and Keeley 2014). Debate exists on the germination cues necessary to allow Cistus seed germination (Troia and Laguna 2015). Many Authors (Roy and Sonie 1992; Pela et al. 2000; Olmez et al. 2007a,b; Delgado et al. 2008; Tavşanoğlu and Çatav 2012) analyzed the role of fire in allowing Cistus seed scarification and subsequent germination. Nevertheless, high soil temperatures (e.g. 60°C) experienced by seeds at midday in summer under Mediterranean conditions, have been demonstrated to be otherwise effective (Troia and Laguna 2015). In fact, Cistus spp. seed germination is related to variable and open habitats (Troia and Laguna 2015) and high density stands of *Cistus* seedlings rise after germination (Correia and Ascensão 2017). Seedlings then have to cope with environmental factor variations during the establishment phase following germination. This is crucial for determining a successful recovery of a given population (Quintana et al. 2004) due to two main factors: (i) a narrow temporal (and temperature) window in which the species maximize growth after germination following a disturbance (Quintana et al. 2004) and (ii) the stress pressure exerted by winter low temperature and summer drought during seedling establishment (Quintana et al. 2004; Cochrane et al. 2015; El Aou-Ouad et al. 2015). Summer drought and low winter temperatures associated to high radiation pose serious limitations to the physiological performance of plant species inhabiting the Mediterranean basin (Gratani and Varone 2004; Catoni et al. 2012; Flexas et al. 2014; Niinemets and Keenan 2014).

As a result, plants have to maximize growth and physiological performance in a relatively short favorable period. Accordingly, during the favorable period, following heat-induced germination (see Materials and Methods section in Chapter 2), *Cistus* seedlings maximize growth in a short time reaching their asymptotic height in approximately 90 days with significant differences in the RGR<sub>max</sub>. The observed variations of RGR<sub>max</sub> were due to changes in mean daily air temperature (T<sub>M</sub>) for each of the considered provenances. In particular, the results highlighted that if RGR<sub>max</sub> is reached at a higher temperature, then the temperature responsiveness of RGR<sub>max</sub> is higher and the asymptotic height lower. Temperature is a major factor affecting plant distribution since it affects a

range of enzymatically catalyzed and membrane-associated processes and therefore plant allocation patterns (Lambers et al. 1998). Therefore, the highlighted trade-off well reflects the effects of the high temperature on plant size since the time to supply the assimilated to the growing organs decreases with increasing temperature resulting in an overall small size (Morison and Lawlor 1999). RGR<sub>max</sub> is a key trait in predicting species distribution in different environments (Vile et al. 2006) and is genetically determined (Lambers and Poorter 1992). The results showed a different temperature responsiveness of RGR<sub>max</sub> in the selected provenances. Considering that plant species in the natural environment are distributed across heterogeneous areas associated to climatic gradients, variations in environmental requirements and tolerances among populations is common (Moles et al. 2014; Cochrane et al. 2015). The obtained results are in line with these statements and reflect intraspecific adaptations to the sites of origin for *Cistus* spp. as a result of changes in the temporal (and temperature) window for seedling establishment. These results add a further evidence on the opportunistic strategies of *Cistus* spp. and the highlighted trade-off may be under selection.

Plant growth is the result of the optimal compromise between sink activity and resource acquisition (i.e. water and nutrients) (Cornelissen et al. 1992). Since in the experimental plan neither water nor nutrients were limiting, the observed trade-off can be indicative of the response ability of the considered species to temperature changes during the early growth stages. Such trade-off has, however, a cost in terms of seedling height. Given the functional role of plant height (Moles et al. 2009), a temperature increase may potentially alter the competitive ability of these species during the early growth stages according to their provenance.

Net photosynthetic rate decreases were observed in response to both low temperature in winter and drought in summer, according to previous studies (Larcher 2000; Gratani and Varone 2004; Zunzunegui et al. 2009; Flexas et al. 2014). Nevertheless, similar response patterns between provenances were highlighted. This result suggests that net photosynthesis (and related gas exchange parameters) may be subjected to a greater differentiation in the field (i.e. plastic traits). Even if little evidence is available to confirm this statement, this view is supported by differences in gas exchange parameters, such as stomatal conductance, found between *Cistus* spp. provenances in the field (Grant and Incoll 2005).

The results also showed interesting aspects concerning  $F_v/F_m$  and leaf morphological changes through the winter and spring season. In general, the behavior of  $F_v/F_m$  in response to low temperatures has aroused discordance in the literature relative to *Cistus* spp. In fact, both low (Zunzunegui et al. 1999, Oliveira and Peñuelas 2000, Grant and Incoll 2005) and high (García-Plazaola et al. 2000, Zeliou et al. 2009) photochemical efficiency has been found in *Cistus* leaves in response to low temperatures (Flexas et al. 2014). In addition, Gratani and Bombelli (1999), Oliveira and Peñuelas (2000) and Grant and Incoll (2005) showed an increase of LMA in response to low winter temperatures, which was ascribed as some degree of leaf hardening by Oliveira and Penuelas (2004). Based on their results and literature evidences, Oliveira and Penuelas (2004) speculated that *Cistus* spp. could rely on the production of distinct functional leaf types over the year to also reduce the need for antioxidant mechanisms, thus stressing a similar previous hypothesis from García-Plazaola et al. (2000). The experimental design implemented in Chapter 3 allowed to provide compelling evidence on such hypotheses. The results highlighted that these species rely on the formation of functionally different leaves through winter up to spring. In particular, changes in  $F_v/F_o$  are the main targets of such changes and buffer changes in  $F_v/F_m$  (see Chapter 3 for further discussion). Moreover,  $F_v/F_o$  variations were also provenance dependent in two of the three considered species reflecting that winter chilling may exert a selective pressure on photochemical parameters for Cistus spp. according to their provenance. Such conclusion is supported by the  $F_v/F_m$  variability found between *Cistus albidus* populations in the field (Grant and Incoll 2005). These results can also contribute to explain the disagreement on the  $F_{v}/F_{m}$  behavior in *Cistus* spp. in response to chilling. Furthermore, the modulation of the size and the number of reaction centers, as reflected by  $F_v/F_o$  changes (Israr et al. 2011), through climatically different conditions results in a low necessity for energy expenditures in modulating biochemical photoprotective mechanisms (which require ATP consumption). This is supported by the lack of morphological control of the photosynthetic process (on a mass basis) under suboptimal air temperatures. Considering that these are species with a short leaf life span, it is not worth reducing mass-based net photosynthesis with increased LMA under unfavorable conditions. In fact, a lower instantaneous productivity due to increased leaf stiffness plus a short leaf duration would result in a low total productivity over the leaf life span, making it unlikely for a leaf to maintain the costs of the leaves' economics (Reich et al. 1997, Ackerly 2004, Saura-Mas et al. 2009). The observed lack of coordination between morphology and physiology was not otherwise a consequence of stomatal limitations to the photosynthetic process, which are known to constrain leaf structure-function relationships (Niinemets 2015). This is attested by the lack of relationship LMA- $A_m$  even when stomatal conductance was not as low as under chilling (Chapter 2). When favorable conditions were restored, then the leaf structure-function relationships were in accordance with the leaf economic theories (Wright et al. 2004) and reflected an investment related to species-specific leaf turnover strategies (Chapter 3).

The results partially fill a gap of knowledge as the analysis of medium-term adjustments in leaf physiology and morphology and their relationship provides a clear evidence on the existence of functionally different leaves within the same leaf type (i.e. winter leaves in this case). The ecological advantage is represented by *Cistus* spp. ability to adapt leaf physiology and morphology according to environmental condition changes in order to maximize resource acquisition by minimizing leaf construction costs. Overall, the reported evidence agrees with the pioneer character of *Cistus* spp. and highlights an effective (and less costly) functional resilience mechanism during the transition from suboptimal to favorable environmental conditions, extending previous findings from literature (e.g. Werner and Maguas 2010).

*Cistus* spp. ability to rapidly recover after stress imposition has long been recognized (Correia and Ascensão 2017), in agreement with the findings reported in Chapter 4. So far, the consequences of drought have been described in plants in terms of phenotypic plasticity, evolutionary adaptation and genetic canalization (Díaz Barradas et al. 1999; Quero et al. 2006; Gimeno et al. 2009; Ramírez-Valiente et al. 2010; Lamy et al. 2011). However, few studies investigated adaptive responses of plants from different provenances (e.g. Gratani et al. 2003; Ramírez-Valiente et al. 2010; De la Mata et al. 2014; Varone et al. 2016; Santiso and Retuerto 2016). The drought and recovery responses of the three *Cistus* spp. shown in Chapter 4 were not dependent on the provenance. Furthermore, the drought and recovery responses, quantified via phenotypic plasticity index *sensu* Valladares et al. (2000), showed a positive trade-off across species and provenances. Such result highlights a convergence in the response to drought for the considered *Cistus* spp. A similar conclusion was drawn by Santiso and Retuerto (2016) which highlighted a high degree of plasticity in response to drought independently of the provenance for the Mediterranean *Arbutus unedo* grown under common garden conditions.

The observed convergence in drought and recovery responses can also be explained by considering the seasonal trend of photosynthesis for *Cistus* spp. When environmental conditions are favorable, *Cistus* spp. show higher photosynthetic rates than those recorded for evergreen sclerophyllous (Harley et al. 1987, Gratani and Bombelli 1999, Gratani and Varone 2004, Gratani and Varone 2006, Gulias et al. 2009, Gallé et al. 2011, Vilagrosa et al. 2014, Correia and Ascensão 2017, Gratani et al. 2017). Nevertheless, the higher the photosynthetic rate under favorable conditions is the higher its decrease when stress factors occur (Lortie and Aarssen, 1996; Valladares et al., 2007; Bongers et al. 2017; Zhang et al. 2017), posing a cost in terms of physiological plasticity for *Cistus* spp. (Lortie and Aarssen, 1996; Valladares et al., 2007). Despite this, a fast recovery of physiological parameters generally occurs after the first autumn rainfall (Werner et al. 1999, 2002; Gratani and Varone 2004; Zunzunegui et al. 2017a). The highlighted trade-off is therefore indicative of the instantaneous response capacity of *Cistus* spp. to stress suppression reflecting that

the physiological mechanisms during recovery are crucial to offset the costs of a high short-term physiological plasticity in response to drought, in agreement with the results of Zunzunegui et al. (2009) for the semi-deciduous *Halimium halimifolium*.

The expected relationship between stress and recovery responses had not been previously quantified. Moreover, it is widely recognized that species can differ in their drought response in terms of both decline and recovery of the physiological parameters, in particular stomatal conductance and photosynthetic rate (Chaves et al. 2009). As an example, a faster photosynthesis than stomatal conductance recovery upon re-watering after drought-induced suppression has been documented for rehydrated plants after exposure to different degrees of drought stress (Gallé et al. 2007; Perez-Martin et al. 2014; López-Jurado et al. 2016, Puglielli et al. 2017a). Gallé et al. (2007) suggested that such response might be species-specific or stress-specific. In the experiment, the recovery was considered to have occurred after a stomatal conductance threshold of 0.2 mol m<sup>-2</sup> s<sup>-1</sup> considering that such value is often encountered for well-watered plants of *Cistus* spp. in pot experiments (Gallé et al. 2011; Puglielli et al. 2017a). This means that at that given stomatal conductance, net photosynthesis recovery could not have occurred. However, the presented trade-off held across gas exchange parameters, species and provenances and was also independent of the species-specific strategies to cope with drought. Such considerations significantly increase the outcome of the study.

 $F_v/F_m$  was the only parameter decoupled from the highlighted trade-off due to a minor response of this parameter to short-term drought imposition. Werner et al. (1999, 2002) demonstrated that chronic photoinhibition (i.e.  $F_v/F_m$  does not recover at predawn when compared to midday values) is responsible for leaf shedding in *Cistus* spp. and usually, when water potential and stomatal conductance to CO<sub>2</sub> are very low, *Cistus* leaves show a strong photoinhibition (i.e.  $F_v/F_m$  drop). Leaf shedding surely represents an advantage during long-term drought events due to the necessity to reduce the transpiring surface and to down-regulate carbon assimilation (Correia and Ascensao 2017). On the contrary, an unpredictable drought event with a short duration should not result in early leaf shedding. During the experiment, leaf shedding was not observed for stressed plants.

It can be argued that the fast recovery capacity after restoring irrigation, together with a certain degree of  $F_v/F_m$  resistance to short-term drought, allows *Cistus* spp. to avoid the progression of chronic photoinhibition. As a consequence, early leaf shedding might be impeded during short-term drought events and this statement is supported by considerations on leaf construction costs. *Cistus* spp. display a specific leaf type to face summer drought, the so-called summer leaves. Such leaf type is emitted during late spring and is characterized (on average) by a greater LMA, leaf

thickness, tissue density and, in general, by a different carbon fixation strategy (Gratani and Bombelli 1999; Aronne and De Micco 2001; Catoni et al. 2012). Summer leaf features suggest that they are more costly than winter leaves (i.e. lower LMA, leaf thickness and tissue density), in agreement with the results obtained by Puglielli and Varone (unpublished). Therefore, the previous considerations suggest that it is worth retaining summer leaves by avoiding leaf shedding during short-term drought. This is an advantageous short-term strategy in allowing a positive carbon balance to be maintained until the onset of prolonged drought periods.

Apart from the main aspects discussed so far, it is interesting to notice that species-specific physiological patterns of response to stress, whether chilling or drought, were highlighted. In particular, it was found that C. monspeliensis and C. creticus subsp. eriocephalus showed a similar pattern of response to stress factors while C. salvifolius was always found to respond differently (see Chapters 3 and 4 for further discussion). Such differences are supported by the positioning of these three species in the tertiary CSR strategy scheme recently proposed by Pierce et al. (2017). In fact, while C. monspeliensis and C. creticus subsp. eriocephalus are only classified as stress tolerators (i.e. S), C. salvifolius is characterized by a S/CS strategy. The results, from a physiological point of view, can contribute to highlight the different response of C. salvifolius compared to the other species. Moreover, it should be considered that C. salvifolius is characterized by the most mesic distribution compared to C. monspeliensis and C. creticus subsp. eriocephalus, and it is the only studied species that can grow in the understory (see Zunzunegui et al. 2016 and Puglielli et al. 2017b for further discussion). It also colonizes a great variety of habitats (Farley and Mc Neilly 2000) and is the most widely spread species of the genus around the Mediterranean Basin (Puglielli et al. 2017b). Therefore, its wider geographical and ecological distribution in respect to the other two species somehow justifies its different physiological response to the main Mediterranean environmental cues, even if more studies are needed to clarify this issue.

78

## References

Ackerly DD (2004). Functional strategies of chaparral shrubs in relation to seasonal water deficit and disturbance. *Ecological Monographs* 74, 25–44.

Aronne G, De Micco V (2001). Seasonal dimorphism in the Mediterranean *Cistus incanus* L. subsp. *incanus*. *Annals of Botany* 87, 789–794.

Bongers, FJ, Olmo M, Lopez-Iglesias B, Anten NPR, Villar R (2017). Drought responses, phenotypic plasticity and survival of Mediterranean species in two different microclimatic sites. *Plant Biology* 19, 386–395.

Catoni R, Gratani L, Varone L (2012). Physiological, morphological and anatomical trait variations between winter and summer leaves of *Cistus* species. *Flora* 207, 442–449.

Chaves MM, Flexas J, Pinheiro C (2009). Photosynthesis under drought and salt stress: regulation mechanisms from whole plant to cell. *Annals of Botany* (London) 103, 551–560.

Cochrane JA, Hoyle GL, Yates CJ, Wood J, Nicotra AB (2015). Climate warming delays and decreases seedling emergence in a Mediterranean ecosystem. *Oikos* 124, 150–160.

Cornelissen JHC, Castro Diez P, Hunt R (1996). Seedling growth, allocation and leaf attributes in a wide range of woody plant species and types. *Journal of Ecology* 84, 755-765.

Correia O, Ascensão L (2017). Summer semi-deciduous species of the Mediterranean landscape: a winning strategy of *Cistus* species to face the predicted changes of the Mediterranean climate. In: Ansari A, Gill SS, Naeem M (eds.), *Plant Biodiversity: Monitoring, Assessment and Conservation*. CABI, Oxford, pp. 195–217.

De la Mata R, Merlo E, Zas R (2014). Among-population variation and plasticity to drought of atlantic, mediterranean, and interprovenance hybrid populations of maritime pine. *Tree Genetics and Genomes* 10, 1191–203.

Delgado JA, Serrano JM, López F, Acosta FJ (2008). Seed size and seed germination in the Mediterranean fire-prone shrub *Cistus ladanifer*. *Plant Ecology* 197, 269–276.

Díaz Barradas MC, Zunzunegui M, García Novo F (1999). Autecological traits of *Halimium halimifolium* in contrasting habitats under a Mediterranean type climate – A review. *Folia Geobotanica* 34, 189–208.

El Aou-Ouad H, Florez-Sarasa I, Ribas-Carbó M, Flexas J, Medrano H, Gulías J (2015). Tradeoffs between seedling growth, plant respiration and water-use efficiency in two Mediterranean shrubs *Rhamnus alaternus* and *Rhamnus ludovici-salvatoris*. *Photosynthetica* 53, 537–546.

Farley RA, McNeilly T (2000). Diversity and divergence in *Cistus salvifolius* (L.) populations from contrasting habitats. *Hereditas* 132, 183-192.

Flexas J, Diaz-Espejo A, Gago J, Gallé A, Galmés J, Gulías J, Medrano H (2014). Photosynthetic limitations in Mediterranean plants: a review. *Environmental and Experimental Botany* 103, 12–23.

Gallé A, Florez-Sarasa I, El Aououad H, Flexas J (2011). The Mediterranean evergreen *Quercus ilex* and the semi-deciduous *Cistus albidus* differ in their leaf gas exchange regulation and acclimation to repeated drought and re-watering cycles. *Journal of Experimental Botany* 62, 5207–5216.

Gallé A, Haldimann P, Feller U (2007). Photosynthetic performance and water relations in young pubescent oak (*Quercus pubescens*) trees during drought stress and recovery. *New Phytologist* 174, 799–810.

García-Plazaola JI, Hernández A, Becerril JM (2000). Photoprotective responses to winter stress in evergreen mediterranean ecosystems. *Plant Biology* 2, 530–535.

Gimeno TE, Pías B, Lemos-Filho JP, Valladares F (2009). Plasticity and stress tolerance override local adaptation in the responses of Mediterranean holm oak seedlings to drought and cold. *Tree Physiology* 29, 87–98.

Grant OM, Incoll LD (2005). Photochemical efficiency is an important component of ecophysiological variation of *Cistus albidus* between habitats in south-east Spain. *Functional Plant Biology* 32, 107–115.

Gratani L, Bombelli A (1999). Leaf anatomy, inclination, and gas exchange relationships in evergreen sclerophyllous and drought semideciduous shrub species. *Photosynthetica* 37, 573–585.

Gratani L, Varone L (2004). Adaptive photosynthetic strategies of the Mediterranean maquis species according to their origin. *Photosynthetica* 42, 551–558.

Gratani L, Varone L (2006). Long-time variations in leaf mass and area of Mediterranean evergreen broad-leaf and narrow-leaf maquis species. *Photosynthetica* 44, 161–168.

Gratani L, Meneghini M, Pesoli P, Crescente MF (2003). Structural and functional plasticity of *Quercus ilex* seedlings of different provenances in Italy. *Trees – Structure and Function* 17, 515–521.

Gratani L, Varone L, Crescente MF, Catoni R, Ricotta C, Puglielli G. 2017. Leaf thickness and density drive the responsiveness of photosynthesis to air temperature in Mediterranean species according to their leaf habitus. *Journal of Arid Environments* (in press).

Gulías J, Cifre J, Jonasson S, Medrano H, Flexas J (2009). Seasonal and inter-annual variations of gas exchange in thirteen woody species along a climatic gradient in the Mediterranean island of Mallorca. *Flora* 204, 169–181.

Harley PC, Tenhunen JD, Beyschlag W, Lange OL (1987). Seasonal changes in net photosynthesis rates and photosynthetic capacity in leaves of *Cistus salvifolius*, a European Mediterranean semi-deciduous shrub. *Oecologia* 74, 380–388.

Israr M, Jewella A, Kumarb D, Sahi SV (2011). Interactive effects of lead, copper, nickel and zinc on growth, metal uptake and antioxidative metabolism of *Sesbania drummondii*. *Journal of Hazardous Materials* 186, 1520–1526.

Lambers H, Chapin FS III, Pons TL (1998). *Plant Physiological Ecology*, third ed. Springer, New York.

Lambers H, Poorter H (1992). Inherent variation in growth rate between higher plants: a search for physiological causes and ecological consequences. *Advances in Ecological Research* 23, 187-261.

Lamy, J-B., Bouffier, L., Burlett, R., Plomion C, Cochard H, Delzon, S (2011). Uniform selection as a primary force reducing population genetic differentiation of cavitation resistance across a species range. *PLoS ONE* 6, E23476–E23476.

Larcher W (2000) Temperature stress and survival ability of Mediterranean sclerophyllous plants. *Plant Biosystems* 134, 279–295.

López-Jurado J, Balao F, Mateos-Naranjo E (2016). Deciphering the ecophysiological traits involved during water stress acclimation and recovery of the threatened wild carnation, *Dianthus inoxianus*. *Plant Physiology and Biochemistry* 109, 397–405.

Lortie CJ, Aarssen LW (1996). The specialization hypothesis for phenotypic plasticity in plants. *Internation Journal of Plant Science* 157, 484–487.

Moles AT, Perkins SE, Laffan SW, Flores-Moreno H, Awasthy M, Tindall ML, Sack L, Pitman A, Kattge J, Aarssen LW, *et al.* (2014). Which is a better predictor of plant traits: temperature or precipitation? *Journal of Vegetation Science* 25, 1167–1180.

Moles AT, Warton DI, Warman L, Swenson NG, Laffan SW, Zanne AE, Pitman A, Hemmings FA, Leishman MR (2009). Global patterns in plant height. *Journal of Ecology* 97, 923–932.

Moreira B, Pausas JG (2012). Tanned or burned: the role of fire in shaping physical seed dormancy. *PLoS One* 7 (12), e51523.

Morison JIL, Lawlor DW (1999) Interactions between increasing CO<sub>2</sub> concentration and temperature on plant growth. *Plant Cell and Environment* 22, 659–682.

Niinemets Ü (2015). Is there a species spectrum within the world-wide leaf economics spectrum? Major variations in leaf functional traits in the Mediterranean sclerophyll *Quercus ilex*. *New Phytologist* 205, 79–96.

Niinemets Ü, Keenan T (2014). Photosynthetic responses to stress in Mediterranean evergreens: Mechanisms and models. *Environmental and Experimental Botany* 103, 24 - 41.

Oliveira G, Peñuelas J (2000). Comparative photochemical and phenomorphological responses to winter stress of an evergreen (*Quercus ilex* L.) and a semi-deciduous (*Cistus albidus* L.) Mediterranean woody species. *Acta Oecologica* 21, 97–107.

Oliveira G, Peñuelas J (2004). Effects of winter cold stress on photosynthesis and photochemical efficiency of PSII of the Mediterranean *Cistus albidus* L. and *Quercus ilex* L. *Plant Ecology* 175, 179–191.

Olmez Z, Gokturk A, Temel F (2007a). Effects of some pretreatments on seed germination of nine different drought-tolerant shrubs. *Seed Science and Technology* 35, 75–87.

Olmez Z, Temel F, Gokturk A, Yahyaoglu Z (2007b). Effect of cold stratification treatments on germination of drought tolerant shrubs seeds. *Journal of Environmental Biology* 28, 447–453.

Pausas JG, Schwilk D (2012). Fire and plant evolution. New Phytologist 193, 301-303.

Pausas JG, Keeley JE (2014). Evolutionary ecology of resprouting and seeding in fire-prone ecosystems. *New Phytologist* 204, 55–65.

Pela Z, Gerasopoulos D, Maloupa E (2000). The effects of heat pretreatments and incubation temperature on germination of *Cistus creticus* seeds. *Acta Horticulturae* (ISHS) 541, 365–372.

Perez-Martin A, Michelazzo C, Torres-Ruiz JM, Flexas J, Fernández JE, Sebastiani L, Diaz-Espejo A (2014). Regulation of photosynthesis and stomatal and mesophyll conductance under water stress and recovery in olive trees: correlation with gene expression of carbonic anhydrase and aquaporins. *Journal of Experimental Botany* 65, 3143–3156.

Pierce S, Negreiros D, Cerabolini BEL, Kattge J, Díaz S, Kleyer M, Shipley B, Wright SJ, Soudzilovskaia NA, Onipchenko VG (2017). A global method for calculating plant CSR ecological strategies applied across biomes world-wide. *Functional Ecology* 31, 444–457.

Puglielli G, Redondo-Gómez S, Gratani L, Mateos-Naranjo E (2017a). Highlighting the differential role of leaf paraheliotropism in two Mediterranean *Cistus* species under drought stress and well-watered conditions. *Journal of Plant Physiology* 213, 199-208.

Puglielli G, Varone L, Gratani L, Catoni R (2017b). Specific leaf area (SLA) variations drive acclimation of *Cistus salvifolius* in different light environments. *Photosynthetica* 55, 31-40.

Quero JL, Villar R, Marañón T, Zamora R (2006). Interactions of drought and shade effects on seedlings of four *Quercus* species: physiological and structural leaf responses. *New Phytologist* 170, 819–834.

Quintana JR, Cruz A, Fernández-González F, Moreno JM (2004). Time of germination and establishment success after fire of three obligate seeders in a Mediterranean shrubland of central Spain. *Journal of Biogeography* 31, 241–249.

Ramírez-Valiente JA, Valladares F, Gil L, Aranda I (2010). Population differences in juvenile survival under increasing drought are mediated by seed size in cork oak (*Quercus suber* L.). *Forest Ecology and Management* 257, 1676–1683.

Reich PB, Walters MB, Ellsworth DS (1997) From tropics to tundra: global convergence in plant functioning. *Proceedings of the National Academy of Sciences*, USA 94, 13730–13734.

Roy J, Sonie L (1992). Germination and population dynamics of cistus species in relation to fire. *Journal of Applied Ecology* 29, 647–655.

Santiso X, Retuerto R (2016). Master of one trade: Arbutus unedo relies on plasticity to persist under habitats differing in water availability. *Journal of Plant Ecology* DOI:10.1093/jpe/rtw095.

Saura-Mas S, Shipley B, Lloret F (2009). Relationship between post-fire regeneration and leaf economics spectrum in Mediterranean woody species. *Functional Ecology* 23, 103–110.

Tavşanoğlu C, Çatav ŞS (2012) Seed size explains within-population variability in post-fire germination of *Cistus salvifolius*. *Annales Botanici Fennici* 49, 331–340.

Troia A, Laguna E (2015). On the pyrophytism in the Mediterranean area. *Journal of Arid Environments* 120, 1–3.

Valladares F, Martínez-Ferri E, Balaguer L, Pérez-Corona E, Manrique E (2000). Low leaf-level response to light and nutrients in Mediterranean evergreen oaks: a conservative resource-use strategy? *New Phytologist* 148, 79–91.

Valladares F, Gianoli E, Gómez JM (2007). Ecological limits to plant phenotypic plasticity. *New Phytologist* 176, 749–763.

Varone L, Vitale M, Catoni R, Gratani L (2016). Physiological differences of five Holm oak (*Quercus ilex* L.) ecotypes growing under common growth conditions were related to native local climate. *Plant Species Biology* 31, 196 – 210.

Vilagrosa A, Morales F, Abadia A, Bellot J, Cochardd H, Gil-Pelegrín E (2010). Are symplast tolerance to intense drought conditions and xylem vulnerability to cavitation coordinated? An integrated analysis of photosynthetic, hydraulic and leaf level processes in two Mediterranean drought-resistant species. *Environmental and Experimental Botany* 69, 233–242.

Vile D, Shipley B, Garnier E (2006). Ecosystem productivity can be predicted from potential relative growth rate and species abundance. *Ecology Letters* 9, 1061–1067.

Werner C, Máguas C (2010). Carbon isotope discrimination as a tracer of functional traits in a mediterranean macchia plant community. *Functional Plant Biology* 37, 467–477.

Werner C, Correia O, Beyschlag W (1999). Two different strategies of Mediterranean macchia plants to avoid photoinhibitory damage by excessive radiation levels during summer drought. *Acta Oecologica* 20, 15–23.

Werner C, Correia O, Beyschlag W (2002). Characteristic patterns of chronic and dynamic photoinhibition of different functional groups in a Mediterranean ecosystem. *Functional Plant Biology* 29, 999–1011.

Wright IJ, Reich P, Westoby M, Ackerly DD, Baruch Z, Bongers F, Cavender-Bares J, Chapin T, Cornelissen JHC, Diemer M *et al.* (2004). The worldwide leaf economics spectrum. *Nature* 428, 821–827.

Zeliou K, Manetas Y, Petropoulou Y (2009). Transient winter leaf reddening in *Cistus creticus* characterizes weak (stress-sensitive) individuals, yet anthocyanins cannot alleviate the adverse effects on photosynthesis. *Journal of Experimental Botany* 60, 3031–3042.

Zhang Y-J, Sack L, Cao K-F, Wei X-M, Li N (2017). Speed versus endurance tradeoff in plants: leaves with higher photosynthetic rates show stronger seasonal declines. *Scientific Reports* 7, 42085 http://dx.doi.org/10.1038/srep42085.

Zunzunegui M, Fernández B, Díaz Barradas MC, García Novo F (1999). Seasonal changes inphotochemical efficiency in leaves of *Halimium halimifolium*, a Mediterranean semideciduos shrub. *Photosynthethica* 17, 17–31.

Zunzunegui M, Ain-Lhout F, Díaz Barradas MC, Alvarez-Cansino L, Esquivias MP, García Novo F (2009). Physiological, morphological and allocation plasticity of a semi-deciduous shrub. *Acta Oecologica* 35, 370–379.

Zunzunegui M, Díaz-Barradas MC, Jáuregui J, Rodríguez H, Álvarez-Cansino L (2016). Season dependent and independent responses of Mediterranean scrub to light conditions. *Plant Physiology and Biochemistry* 102, 80–91.

# Chapter 6

Conclusions

Overall, the results highlight important aspects of *Cistus* spp. adaptive strategies to Mediterranean stress factors. The trade-offs and mechanisms presented fit the pioneer characters of these species resulting from their regenerative strategy as well as their ability to track favorable environmental periods. Moreover, the effect of provenance was found only for photochemical parameters under winter chilling and during early growth.

In particular, the different functional characteristics at the early growth stages (i.e. differences in  $RGR_{max}$ ) suggest that the duration of the favorable period, in terms of daily temperature changes, may exert a selective pressure for *Cistus* spp. The results also confirm that the short leaf longevity associated to low construction costs confer advantage to *Cistus* spp. in harsh habitats. Such characteristics determine how these species adapt leaf morphology and physiology to changes in prevailing environmental conditions. This is achieved by the production of functionally different leaves and was particularly evident during the transition from suboptimal air temperatures (under chilling) to more favorable environmental conditions (early spring). Intraspecific differences in photochemical parameters support this conclusion and also suggest that winter chilling can represent a selective pressure for photochemical parameters.

A marked plasticity of response to environmental changes for these species was highlighted. *Cistus* spp. plastic behavior was well reflected during short-term drought and subsequent recovery. In particular, resilience ability equated the stress induced physiological downregulation under stress. This result confirms that in the short-term such species can resume their activity during moderately favorable periods. Such strategy can confer the advantage of delaying leaf shedding of the more costly summer leaves (compared to winter leaves), which otherwise occurs under prolonged drought stress conditions. Furthermore, a general lack of intraspecific differences was found, suggesting a functional convergence across provenances in response to short-term drought.

In general, it is evident that *Cistus* spp. are affected by stress imposition but they can recover as soon as favorable conditions are restored. This is achieved through their ability to respond to climate unpredictability by adjusting, both in the short- and mid-term, their photosynthetic organs, morphologically and/or physiologically, in order to enhance their performance during favorable climatic conditions.

In view of the results, it is possible to hypothesize how the opportunistic behavior of *Cistus* spp. will constrain the species response to global climate change.

According to Giorgi and Lionello (2008), the projections of climate change in the Mediterranean Basin indicate that temperature rise and extreme temperature events will occur. As a result, the favorable seasonal periods may be shortened and the thermal amplitudes over the year may change stochastically. This puts *Cistus* spp. in a critical position. In particular, steep changes in terms of temperature during the favorable period can affect foliar structure-function relationships. The likely direct consequence would be an alteration of leaf turnover strategies with further consequences on the efficiency of nutrient re-translocation, a well-known process in *Cistus* spp. (Milla et al. 2004; Simões et al. 2012; Dias et al. 2012). This can ultimately affect their resilience ability due to limited resource availability for the leaves that will be emitted. Considering that litter fall is also one of the main input of organic matter and nutrients to the soil, this may have consequences for nutrient recycling and ecosystem functioning (Correia and Ascensão 2017).

According to the results of the growth analysis, an increase in air temperature during the favorable period may result in a reduced height due to a narrower temperature (and temporal) window in which to maximize RGR, with predictable consequences in terms of competitive ability.

On the contrary, concerning the drought response in the short-term, the highlighted trade-off suggests that *Cistus* spp. may be able to face the unpredictability of rain distribution more than the forecasted increase in air temperature. Nevertheless, if the duration and intensity of drought increases, then *Cistus* spp. have to cope with the inevitable photoinhibition and leaf shedding which has already been defined as a '*winning strategy*' to face climate change (Correia and Ascensão 2017).

In conclusion, the evidence strongly supports the idea that, at least during the first two years of growth, the opportunistic strategy of *Cistus* spp. is risky if favorable seasonal environmental conditions change markedly or too fast. This can threaten their competitive abilities with wider consequences in terms of vegetation succession, nutrient recycling and therefore Mediterranean ecosystem functioning.

The characterization of the response of plant species to the major targets of climatic change is important in order to highlight mechanisms that can be further investigated both experimentally and in the field. The findings of this thesis provide a conceptual framework, in terms of experimental designs, traits to be included and mechanisms that deserve to be applied by including other *Cistus* spp. in the field in order to extend the results at the genus level.

90

## References

Correia O, Ascensão L (2017). Summer semi-deciduous species of the Mediterranean landscape: a winning strategy of *Cistus* species to face the predicted changes of the Mediterranean climate. In: Ansari A, Gill SS, Naeem M (eds.), *Plant Biodiversity: Monitoring, Assessment and Conservation*. CABI, Oxford, pp. 195–217.

Dias T, Martins-Loução MA, Sheppard L, Cruz C (2012). The strength of the biotic compartment in retaining nitrogen additions prevents nitrogen losses from a Mediterranean maquis. *Biogeosciences* 9, 193–201.

Giorgi F, Lionello P (2008). Climate change projections for the Mediterranean region. *Global and Planetary Change* 63, 90–104.

Milla R, Maestro-Martínez M, Montserrat-Martí G (2004). Seasonal branch nutrient dynamics in two Mediterranean woody shrubs with contrasted phenology. *Annals of Botany* (London) 93, 671–680.

Simões MP, Madeira M, Gazarini L (2012). Biomass and nutrient dynamics in Mediterranean seasonal dimorphic shrubs: strategies to face environamental constrains. *Plant Biosystems* 146, 500–510.

## Acknowledgements

This research was partially supported by 'Avvio alla Ricerca 2015' prot. C26N15F3P4 from Sapienza University of Rome for 2015.

A special thank goes to:

- Professor **Gianluigi Bacchetta** and the Sardinian Germplasm Bank (BG-SAR) for supplying seed material;
- Professors Mari Cruz Diaz Barradas and Gilbert Neuner for their contribution as external Reviewers of the PhD thesis;
- Professor **Enrique Mateos-Naranjo** for his competent, altruistic and pleasant support during my Erasmus+ mobility at the University of Seville and, of course, for his sincere friendship.

## List of publications (\* indicates GP as the Corresponding Author)

#### Thesis chapters

(1) \***Puglielli G**, Spoletini A, Fabrini G, Gratani L (2017). Temperature responsiveness of seedlings maximum relative growth rate in three Mediterranean *Cistus* species. *Journal of Plant Ecology* 10, 331–339. (*IF 2016:* 1.754).

(2) \*Puglielli G, Cuevas Román FJ, Catoni R, Moreno Rojas JM, Gratani L, Varone L (2017). Provenance effect on carbon assimilation, photochemistry and leaf morphology in Mediterranean *Cistus* species under chilling stress. *Plant Biology* 19, 660–670. (*IF 2016: 2.106*).

(3) **\*Puglielli G**, Catoni R, Spoletini A, Varone L, Gratani L (2017). Short-term physiological plasticity: trade-off between drought and recovery responses in three Mediterranean *Cistus* species. *Ecology and Evolution* (in press). (*IF 2016*: 2.440).

### Other publications pertinent to the PhD project

(1) **Puglielli G**, Redondo-Gómez S, Gratani L, Mateos-Naranjo E (2017). Highlighting the differential role of leaf paraheliotropism in two Mediterranean *Cistus* species under drought stress and well-watered conditions. *Journal of Plant Physiology* 213, 199–208. (*IF 2016: 3.121*).

(2) **\*Puglielli G**, Varone L, Gratani L, Catoni R (2017). Specific leaf area (SLA) variations drive acclimation of *Cistus salvifolius* in different light environments. *Photosynthetica* 55, 31–40. (*IF* 2016: 1.507).

(3) Gratani L, Varone L, Crescente MF, Catoni R, Ricotta C, **Puglielli G** (2017). Leaf thickness and density drive the responsiveness of photosynthesis to air temperature in Mediterranean species according to their leaf habitus. *Journal of Arid Environments* (in press). (*IF 2016*: 1.835).

(4) **\*Puglielli G**, Varone L (2018). Inherent variation of functional traits in winter and summer leaves of seasonal dimorphic *Cistus* species: evidence of a 'within leaf cohort' spectrum. Submitted on *AoB Plants*.

(5) **Puglielli G,** Gratani L, Varone L (2018). Leaf rolling as indicator of water stress in *Cistus incanus* from different provenances. Submitted on *Photosynthetica*.

(6) \***Puglielli G**, Varone L, Gratani L (2018). Diachronic adjustments of functional traits scaling relationships to track environmental changes: revisiting *Cistus* species leaf cohort classification. Submitted on *Flora*.

## Other publications

(1) **Puglielli G**, Crescente MF, Frattaroli AR, Gratani L (2015). Morphological, anatomical and physiological leaf trait plasticity of *Sesleria nitida* in open vs shaded conditions. *Polish journal of Ecology* 63, 10–22. (*IF 2015*: 0.500).

(2) **Puglielli G**, Crescente MF, Frattaroli AR, Gratani L (2015). Leaf mass per area (LMA) as a possible predictor of adaptive strategies in two species of *Sesleria* (Poaceae): analysis of morphological, anatomical and physiological leaf traits. *Annales Botanici Fennici* 52, 135–143. (*IF* 2015: 0.893).

(3) Paolessi P, Nicoletti M, Catoni R, **Puglielli G**, Toniolo C, Gratani L (2015). *Cistus creticus* subsp. *eriocephalus*, as a model for studying plant physiological and metabolic responses to environmental changes. *Chemistry & Biodiversity* 12, 1862–1870. (*IF* 2016: 1.440).

(4) Di Cecco V, Catoni R, Puglielli G, Di Martino L, Frattaroli AR, Gratani L (2016). Ecophysiology of *Adonis distorta*, a high-mountain species endemic of the Central Apennines. *Lazaroa* 37, 125–134. (*IF 2016*: 0.407).

(5) Vasheka O, **Puglielli G**, Crescente MF, Varone L, Gratani L (2016). Anatomical and morphological leaf traits of three evergreen ferns (*Polystichum setiferum*, *Polypodium interjectum* and *Asplenium scolopendrium*). *American Fern Journal* 106, 258–268. (*IF 2016*: 0.857).

(6) Gratani L, Catoni R, **Puglielli G**, Varone L, Crescente MF, Sangiorgio S, Lucchetta F (2016). Carbon Dioxide (CO<sub>2</sub>) Sequestration and air temperature amelioration provided by urban parks in Rome. *Energy Procedia* 101, 408–415. (*IF: N.A., Indexed in Scopus*).

(7) Gratani L, Crescente MF, Varone L, **Puglielli G**, Catoni R, Bonito A (2017). Carbon storage by Mediterranean vegetation developing inside a protected area. *Rendiconti Lincei*. 28, 425–433. (*IF 2016*: 0.693).

#### Attendance to national and international congress and workshop

(1) Gratani L, Granata MU, Sartori F, Bracco F, **Puglielli G**, Catoni R (2015). Canopy carbon assimilation rate and related nut yield in *Corylus avellana* orchards under different irrigation systems. Atti del 110° Congresso della Società Botanica Italiana, "II international plant science conference (IPSC)". Pavia, 14-17 September 2015.

(2) Vasheka O, Crescente MF, **Puglielli G**, Varone L, Catoni R, Gratani L (2015). Morphological and anatomical differences of two ferns species growing under common light environments. Atti del 110° Congresso della Società Botanica Italiana, "II international plant science conference (IPSC)". Pavia, 14-17 September 2015.

(3) **Puglielli G**, Crescente MF, Frattaroli AR, Gratani L (2016). Anatomical basis of LMA variations drive to different photosynthetic and water storage strategies in two *Sesleria* species from mountain dry grasslands. European Geoscience Union (EGU) general assembly 2016. Vienna, 17-22 April 2016.

(4) **Puglielli G**, Redondo-Gómez S, Gratani L, Mateos-Naranjo E (2016). Assessment of the role of paraheliotropism in two Mediterranean *Cistus* species differing in leaf mass area (LMA) under drought stress and recovery. "Plant Biology Europe EPSO/FESPB Congress", Prague, 26-30 June 2016.

(5) Barcia-Piedras JM, Camacho M, Mateos-Naranjo E, **Puglielli G**, Pérez-Romero JA, Parra R, Rodríguez-Llorente I, Redondo-Gómez S (2016). Indoleacetic acid producing rhizobacteria improve both, growth and physiology, of the halophytic *Arthrocnemum macrostachyum*. "Anais da XXVII Reunião Latinoamericana de Rizobiologia", Londrina, 6-9 June 2016.

(6) Gratani L, Crescente MF, Catoni R, **Puglielli G**, Varone L (2016). The role of urban parks in lowering carbon dioxide concentration and air temperature: Rome, as a case study. SIEP-IALE International Congress "Challenges of Anthropocene and the role of Landscape Ecology" – Asti, 26-28 May 2016.

(7) Gratani L, Catoni R, **Puglielli G**, Varone L, Crescente MF, Sangiorgio S, Lucchetta F (2016). Carbon dioxide (CO<sub>2</sub>) sequestration and air temperature amelioration provided by urban parks in Rome. 71st Conference of the Italian Thermal Machines Engineering Association, ATI2016, – Torino, 14-16 September 2016. (8) Gratani L, Crescente MF, Varone L, Tarquini F, Puglielli G, Catoni R, Lucchetta F, Sangiorgio S (2016). Ecosystem services: the role of plants in urban parks. "111° Congresso della Società Botanica Italiana - III International Plant Science Conference (IPSC)" – Roma, 21-23 September 2016.

(9) Gratani L, **Puglielli G**, Tarquini F, Fabrini G (2016). Intra-specific growth strategies in three Mediterranean *Cistus* species. RIBES, una rete per la biodiversità: 10 anni di conservazione – Orto Botanico dell'Università degli Studi di Cagliari, Cagliari, 6 November 2016, p. 49.

(10) Gratani L, Crescente MF, Catoni R, **Puglielli G**, Varone L (2017). Plasticity of plant and leaf traits in response to environmental factors. Plant Traits 2.0 – S.B.I. – Gruppo di Lavoro per l'Ecologia. Università di Bologna, Bologna, 9-10 February 2017.

(11) Gratani L, Catoni R, **Puglielli G**, Tarquini F, Varone L (2017). Carbon dioxide sequestration capability of the Botanical Garden of Rome: environmental and economic benefits. Green Infrastructure: Nature Based Solutions for Sustainable and Resilient Cities. Orvieto, 4-7 April 2017, p. 22.

(12) Gratani L, Varone L, Catoni R, **Puglielli G**, Tarquini F (2017). The Botanical Garden of Rome: air amelioration quality by plant collections. 6° Global Botanic Gardens Congress. Geneva, Switzerland, 26-30 June 2017.

(13) **Puglielli G**, Cuevas Román FJ, Catoni R, Moreno Rojas JM, Varone L, Gratani L (2017). Do changes in leaf morphology control the photosynthetic process in Mediterranean *Cistus* spp. under suboptimal air temperature and subsequent recovery? IV International Plant Science Conference (IPSC) [112° Congresso della Società Botanica Italiana]. Parma, 20-23 September 2017. (*Oral communication*)

Chelli S, Marignani M, Barni E, *The Italian Plant Traits Consortium* (including **Puglielli G**) (2017). Plant Traits 2.0 in Italy: back to the future. IV International Plant Science Conference (IPSC) [112° Congresso della Società Botanica Italiana]. Parma, 20-23 September 2017.

## **Book chapters**

(1) Fabrini G, **Puglielli G**, Tarquini F, Gratani L (2016). Crop Wild Relative species in the Rome Germoplasm Bank: present state and future perspectives. In: Mariotti M., Magrini S. (eds.). The RIBES seed-banks for the conservation of the Crop Wild Relatives (CWR), Pp. 37-42. ISBN: 978-88-940844-2-9.

## **Project coordination**

Adaptive strategies of some *Cistus* species to Mediterranean stress factors. Sapienza University of Rome (Projects for early career scientists, 2015), protocol number: C26N15F3P4.