

Home Search Collections Journals About Contact us My IOPscience

Fluctuating hydrodynamics and mesoscopic effects of spatial correlations in dissipative systems with conserved momentum

This content has been downloaded from IOPscience. Please scroll down to see the full text.

2015 New J. Phys. 17 083039

(http://iopscience.iop.org/1367-2630/17/8/083039)

View the table of contents for this issue, or go to the journal homepage for more

Download details:

IP Address: 141.108.4.141

This content was downloaded on 24/08/2015 at 17:28

Please note that terms and conditions apply.

# **New Journal of Physics**

The open access journal at the forefront of physics



Published in partnership with: Deutsche Physikalische Gesellschaft and the Institute of Physics



#### **OPEN ACCESS**

#### RECEIVED

6 May 2015

REVISED

30 June 2015

ACCEPTED FOR PUBLICATION 13 July 2015

PURIISHED

19 August 2015

Content from this work may be used under the terms of the Creative Commons Attribution 3.0 licence.

Any further distribution of this work must maintain attribution to the author(s) and the title of the work, journal citation and DOI



#### **PAPER**

# Fluctuating hydrodynamics and mesoscopic effects of spatial correlations in dissipative systems with conserved momentum

A Lasanta<sup>1,3</sup>, A Manacorda<sup>1</sup>, A Prados<sup>2</sup> and A Puglisi<sup>1</sup>

- <sup>1</sup> Istituto dei Sistemi Complessi—CNR and Dipartimento di Fisica, Università di Roma Sapienza, P.le Aldo Moro 2, 00185, Rome, Italy
- <sup>2</sup> Física Teórica, Universidad de Sevilla, Apartado de Correos 1065, E-41080 Sevilla, Spain
- 3 Author to whom any correspondence should be addressed.

E-mail: alasanta@us.es

Keywords: fluctuation phenomena, stochastic processes, nonequilibrium, granular flow

#### **Abstract**

We introduce a model described in terms of a scalar velocity field on a 1D lattice, evolving through collisions that conserve momentum but do not conserve energy. Such a system possesses some of the main ingredients of fluidized granular media and naturally models them. We deduce non-linear fluctuating hydrodynamics equations for the macroscopic velocity and temperature fields, which replicate the hydrodynamics of shear modes in a granular fluid. Moreover, this Landau-like fluctuating hydrodynamics predicts an essential part of the peculiar behaviour of granular fluids, like the instability of homogeneous cooling state at large size or inelasticity. We also compute the exact shape of long range spatial correlations which, even far from the instability, have the physical consequence of noticeably modifying the cooling rate. This effect, which stems from momentum conservation, has not been previously reported in the realm of granular fluids.

#### 1. Introduction

Since the seminal paper of Einstein [1], it has been well known that the fluctuating behaviour of systems at the mesoscopic level reflects the hectic microscopic dynamics beneath. While the equilibrium behavior of mesoscopic fluctuations has been investigated and understood in detail [2, 3], a big effort is still being carried out to explore the fluctuating properties of non-equilibrium media [4]. These are known to lead, in great generality, to the emergence of spatial correlations and pattern self-organization [5, 6]. In this context, the crucial task of connecting microscopic and mesoscopic dynamics is considerably simplified when there exists a separation of scales, which makes it possible to introduce *slow* fields evolving under the so-called hydrodynamic equations [7].

An important class of systems exhibiting patterns includes two types of complex fluids: active matter [8, 9], such as bacteria or birds, and fluidized granular materials [10]. Interestingly, active and granular matter are often associated [11–14]. They are not only relevant for applied and biomedical sciences, but also offer fascinating challenges for kinetic theory [15]. Indeed, the lack of energy conservation in the microscopic dynamics makes them intrinsically out-of-equilibrium systems [16]. In granular and active fluids, the spectacular emergence of spatial patterns, particularly in vectorial fields such as momentum or orientation, is often understood in terms of hydrodynamic equations [17]. Furthermore, a relevant role is played by fluctuations, as an inevitable consequence of the relatively small number of their elementary constituents [18].

One of the most intensively investigated states in the realm of granular fluids is the homogeneous cooling state (HCS) [19, 20]. Therein, the granular temperature decays in time following Haff's law [21], whereas the system remains spatially homogeneous. Remarkably, the HCS is the reference state for the hydrodynamic description of granular fluids but it is unstable: for large enough inelasticity or system size, the scaled fluctuations of the transverse velocity increase (shear instability) and eventually density inhomogeneities arise (clustering instability) [22]. This instability for large system sizes makes it relevant to look into the finite size corrections to the physical quantities, like the cooling rate, since a 'thermodynamic limit' in which the system size is infinitely large cannot be taken without simultaneously making the inelasticity vanish. Notwithstanding, and to the best of

our knowledge, these finite size corrections have only been investigated for a system of smooth inelastic hard spheres very close to the shear instability [23].

In deriving mesoscopic transport equations from microscopic rules, analytical results are needed and simple models are good candidates for this [24, 25]. In this paper, we study a 1D lattice model which implements two main ingredients of granular fluids: inelastic collisions and momentum conservation. Given the simplicity and appealing physical picture of the model, this novel approach may help to improve our current understanding of the complex behaviour of granular fluids. To start with, we recover some of the main features of granular fluids: more specifically, the large size and inelasticity shear instability. In addition, we are able to compute exactly the shape of velocity correlations, which allows us to, first, extend the known results of fluctuating hydrodynamics [26] and, second, obtain the finite size corrections to the cooling rate. The latter has a non-trivial dependence on the inelasticity and system size: for a given inelasticity, it changes sign at a certain value of the system size that is smaller than the one corresponding to the shear instability.

Finally, we would like to stress that momentum conservation is a physical constraint that certainly has a recognized role in the appearance of long-range spatial correlations [6, 27]. However, since it complicates the description and the derivation of exact results, it is rarely considered in its entirety. Here, starting from the microscopic dynamics, we are able to rigorously derive the mesoscopic equations that describe the average and fluctuating behaviour at the hydrodynamic scale, taking into account momentum conservation in full.

# 2. Microscopic equations of the model

Fluctuating hydrodinamics in linear and nonlinear lattice diffusive models have been extensively studied in recent years, both in the conservative [28–31] and in the dissipative cases [32–34]. Inspired by [35], we consider a 1D lattice with N sites and given boundary conditions, either periodic or thermostatted, depending on the situation of interest. At a given time p, each site l possesses a velocity  $v_{l,p}$  and the total energy of the system is  $E_p = \sum_{l=1}^N v_{l,p}^2$ . In an elementary time step of the dynamics, with a probability discussed below, a pair of nearest neighbours (l, l+1) collides inelastically and evolves following the rule ( $0 < \alpha \le 1$ )

$$v_{l,p+1} = v_{l,p} - (1+\alpha)\Delta_{l,p}/2,$$
  $v_{l+1,p+1} = v_{l+1,p} + (1+\alpha)\Delta_{l,p}/2,$  (1)

having defined the relative velocity

$$\Delta_{l,p} = \nu_{l,p} - \nu_{l+1,p}. \tag{2}$$

Momentum is always conserved,  $v_{l,p} + v_{l+1,p} = v_{l,p+1} + v_{l+1,p+1}$ , while energy, if  $\alpha \neq 1$ , is not:  $v_{l,p+1}^2 + v_{l+1,p+1}^2 - v_{l,p}^2 - v_{l+1,p}^2 = (\alpha^2 - 1)\Delta_{l,p}^2/2 < 0$ .

The definition of the model implies that there is no mass transport, particles are at fixed positions and they only exchange momentum and kinetic energy. We are also disregarding the so-called kinematic constraint in [35], namely a colliding pair is chosen independently of the sign of its relative velocity. This can be understood as the velocity of the particles representing not their motion along the lattice axis but rather along a transversal one: in fact, the hydrodynamics derived here replicates transport equations for granular gases in d > 1 restricted to the shear (transverse) velocity field; see figure 1.

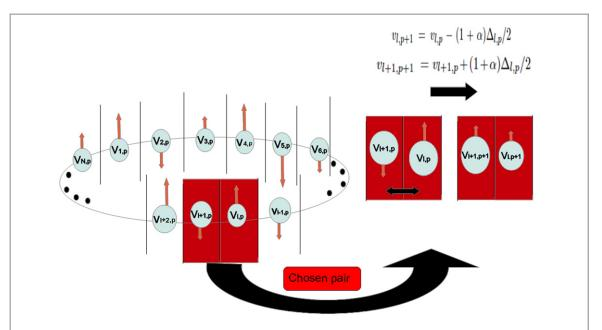
In the context of granular fluids, the model may be physically motivated as follows. We start from a d > 1 system that has been divided into 'slabs' that are perpendicular to the lattice direction. Specifically, each particle on the lattice represents one slab. In this sense, the parameter  $\alpha$  that appears in the collision rule (1) should not be confused with the usual restitution coefficient defined in granular media, since here  $\alpha$  stands for an *effective* inelasticity for the collisions between slabs. The connection with a 'real' granular fluid should be done at the level of the cooling rate that appears in the hydrodynamic equations; see section 3.

Now we write down the evolution equation for the velocities. At time p, the probability that the nearest-neighbours pair at sites (l, l+1) collide is assumed to be  $P_{l,p} \propto |\Delta_{l,p}|^{\beta}$ . Then,

$$v_{l,p+1} - v_{l,p} = -j_{l,p} + j_{l-1,p}, \qquad j_{l,p} = (1+\alpha)\Delta_{l,p}\delta_{y_p,l}/2,$$
 (3)

which is a discrete continuity equation for the (conserved) momentum, with  $j_{l,p}$  being the momentum current, that is, the flux of momentum from site l to site l+1 at the time step p. Therein,  $\delta_{y_p,l}$  is Kronecker's  $\delta$  and  $y_p$  is a random integer which selects the colliding pair with probability  $P_{l,p}$ . The evolution equation for the energy is obtained by squaring equation (3),

$$v_{l,p+1}^2 - v_{l,p}^2 = -J_{l,p} + J_{l-1,p} + d_{l,p}. \tag{4}$$



**Figure 1.** The model is defined on a lattice, each site being characterized by a velocity  $v_l$  and standing for a fluid slab. The dynamics proceeds via nearest-neighbour collisions as defined in the text, in which part of the energy is dissipated. This model resembles a sheared granular system at the mesoscopic level. To be specific, we show the sketch that corresponds to periodic boundary conditions.

Again, we have defined an energy current  $J_{l,p}$  from site l to site l+1 and the energy dissipation  $d_{l,p}$  at site l as

$$J_{l,p} = \left(v_{l,p} + v_{l+1,p}\right) j_{l,p}, \qquad d_{l,p} = \frac{\alpha^2 - 1}{4} \left(\delta_{y_p,l} \Delta_{l,p}^2 + \delta_{y_p,l-1} \Delta_{l-1,p}^2\right) < 0.$$
 (5)

The sink term  $d_{l,p}$  only vanishes in the elastic case  $\alpha = 1$ .

Stochastic simulations of the model are done as follows. At any Montecarlo step p, one site l is picked with probability  $P_{l,p} \propto |\Delta_{l,p}|^{\beta}$  and particles l and l+1 collide following the microscopic rules in equation (1). The simplest choice for  $P_{l,p}$  corresponds to  $\beta=0$ ; all the pairs are chosen with uniform probability,  $P_{l,p}=1/L$ , in which L is the number of pairs. This is often called in the literature the model of inelastic Maxwell molecules (MM) [35]. Note that L is basically equal to N but depends on the boundary conditions: for periodic boundary conditions, it is L=N, but if we consider the system coupled to two extra sites 0 and N+1, which introduce the appropriate boundary conditions, it is L=N+1. The periodic boundary conditions, sketched in figure 1, correspond to the free (undriven) evolution of the system and if l=N it is the pair (N,1) that collides.

In the following, we discuss the hydrodynamic limit, fluctuations and correlations for a particular choice of  $P_{l,p}$ . Specifically, we consider the case of MM: such a choice is dictated by the will of simplifying the presentation and making clear the essential points. We postpone a more complete and general discussion to a more technical and detailed paper, in preparation. The theoretical results are compared to the numerical simulations described above. A large enough value of L, which is indicated in the figures, has been used to ensure the hydrodynamic limit, and we have averaged over  $10^5$  realizations of the stochastic dynamics. Aside from MM, results for HS ( $\beta = 1$ ) are also shown in a few clearly marked cases.

#### 3. Hydrodynamic limit: average equations and fluctuations

Let us define, as usual, the following local averages over initial conditions and noise realizations:  $u_{l,p} \equiv \langle v_{l,p} \rangle$ ,  $E_{l,p} \equiv \langle v_{l,p}^2 \rangle$  and  $T_{l,p} \equiv E_{l,p} - u_{l,p}^2$ . Their evolution is obtained under a series of assumptions. With the choice of MM,  $y_p$  is a uniform distributed random integer, namely  $\langle \delta_{y_p,l} \rangle = 1/L$ , with L being the number of nearest neighbour pairs. In addition, when considering the average dissipation at site l, there appear moments like  $\langle v_{l,p} v_{l\pm 1,p} \rangle$ . To the lowest order, we assume that neighbouring velocities are uncorrelated, that is,  $\langle v_{l,p} v_{l\pm 1,p} \rangle = u_{l,p} u_{l\pm 1,p}$  (see appendix A).

Now we assume that  $u_{l,p}$  and  $E_{l,p}$  are smooth functions of space and time and introduce a continuum ('hydrodynamic') limit (HL) by defining macroscopic scales:  $\Delta x \sim L^{-1}$  and  $\Delta t \sim L^{-3}$ . Each spatial derivative introduces thus a factor  $L^{-1}$  in the continuum limit: therefore, the difference between the current terms in the balance equations is of the order of  $L^{-3}$ . On the other hand, the dissipation goes as  $(1 - \alpha^2)L^{-1}$ , which makes it useful to define the cooling rate as (see appendix A)

$$\nu = \left(1 - \alpha^2\right) L^2. \tag{6}$$

It is natural, on the scales defined by the HL, to define the mesoscopic fields u(x,t), E(x,t) and T(x,t), as well as the average mesoscopic currents  $j(x,t) = \lim_{L \to \infty} L^2 \langle j_{l,p} \rangle = -\partial_x u(x,t)$ ,  $J(x,t) = \lim_{L \to \infty} L^2 \langle J_{l,p} \rangle = -\partial_x u(x,t)$ ,  $J(x,t) = \lim_{L \to \infty} L^2 \langle J_{l,p} \rangle = -\partial_x u(x,t)$ , which depends only on the granular temperature but not on the average local velocity u(x,t), as expected on a physical basis. After computations detailed in appendix A, we get the HL of equations (3) and (4), which are  $\partial_t u(x,t) = -\partial_x j(x,t)$  and  $\partial_t E(x,t) = -\partial_x J(x,t) - \nu T(x,t)$  respectively. Then, we can write the average hydrodynamic evolution equations

$$\partial_t u = \partial_{xx} u, \qquad \partial_t T = -\nu T + \partial_{xx} T + 2(\partial_x u)^2$$
 (7)

over the length and time scales defined above. Note that, here, we have substituted  $1 + \alpha$  by 2, because  $\alpha^2 = 1 - \nu L^{-2}$ , and we have already neglected  $L^{-1}$  terms. These equations must be supplemented by appropriate boundary conditions for the situation of interest. Technical details are deferred to a later paper.

Let us consider the fluctuations of the microscopic currents and dissipation, that is,  $j_{l,p} = j_{l,p} + \xi_{l,p}$ ,  $J_{l,p} = j_{l,p} + \xi_{l,p}$ , and  $J_{l,p} = j_{l,p} + \xi_{l,p}$ . Tilde variables correspond to a partial average: they are averaged over the fast variables  $y_{l,p}$  but not over the slow ones  $v_{l,p}$ . Thus, for example,  $j_{l,p} = (1 + \alpha) \Delta_{l,p}/2L$ . It is clear that this choice guarantees that all noises  $\xi_{l,p}$ ,  $\eta_{l,p}$  and  $\theta_{l,p}$  have zero average. The noise correlations read  $\langle \xi \xi' \rangle \sim A_{\xi} \delta(x - x') \delta(t - t')$ ,  $\langle \eta \eta' \rangle \sim A_{\eta} \delta(x - x') \delta(t - t')$  and  $\langle \theta \theta' \rangle \sim A_{\theta} \delta(x - x') \delta(t - t')$  with amplitudes  $A_{\xi} = 2L^{-1}T(x,t)$ ,  $A_{\eta} = 4L^{-1}T(x,t)[T(x,t) + 2u^{2}(x,t)]$  and  $A_{\theta} = 3L^{-3}\nu^{2}T^{2}(x,t)$  (see appendix B). In the above relations, we have used the notation  $\xi \equiv \xi(x,t)$  and  $\xi' \equiv \xi(x',t')$ , and similar notations for  $\eta$ ,  $\eta'$ ,  $\theta$ ,  $\theta'$ . Thus, the current noises are delta correlated in space and time, and their amplitudes scale as  $L^{-1}$  with the system size L. On the other hand, the noise of the dissipation is subdominant with respect to the moment and energy currents, its amplitude being proportional to  $L^{-3}$ , and therefore it is usually negligible. Gaussianity for these noises can be easily demonstrated; see [32]. Interestingly, being in the presence of two fluctuating fields, correlations between different noises appear. Theoretical predictions for noise correlations, amplitudes and Gaussianity have been successfully tested in both MM and HS simulations; see appendices B and C.

#### 4. Solutions, HCS and instabilities

Here we focus our attention on the case of spatial periodic boundary conditions and an initial 'thermal condition':  $v_{l,0}$  is a random Gaussian variable with zero average and unit variance, that is,  $T_{l,0} \equiv T(x, 0) = 1$ . Starting from this condition, the system is expected to typically fall into the so-called homogeneous cooling state (HCS), in which the velocity and temperature fields remain spatially uniform, and the temperature decays in time. Indeed, the spatially homogeneous solution of the average hydrodynamic equation (7) reads

$$u(x, t) = 0,$$
  $T_{HCS}(x, t) = T(t = 0)e^{-\nu t}.$  (8)

The exponential decrease of the granular temperature is typical of MM, where the collision frequency is velocity-independent. It replaces the so-called Haff's law which was originally derived in the HS case, where  $T_{HCS} \sim t^{-2}$  because  $T \propto T^{3/2}$  [21].

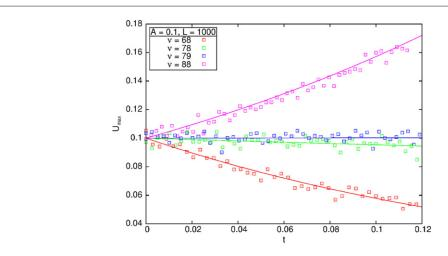
The HCS is known to be unstable: it breaks down in too large or too inelastic systems [36]. In our model and in the hydrodynamic limit, this condition is expected to be replaced by a condition of large  $\nu$ . The stability is studied by introducing rescaled fields  $U(x, t) = u(x, t)/\sqrt{T_{\text{HCS}}(t)}$  and  $\widetilde{T} = T(x, t)/T_{\text{HCS}}(t)$  and by linearizing the hydrodinamic equations near the HCS, i.e.  $T(x, t) = T_{\text{HCS}}(t) + \delta T(x, t)$  and  $U(x, t) = \delta U(x, t)$ . The analysis of linear equations becomes straightforward by space Fourier transforming, which gives

$$\partial_t \delta U(k, t) = \frac{\nu - 2k^2}{2} \delta U(k, t), \qquad \partial_t \delta \widetilde{T}(k, t) = -k^2 \delta \widetilde{T}(k, t). \tag{9}$$

Therefore,  $\delta U$  is unstable for wave numbers that verify  $\nu-2k^2>0$ . In the continuous variables we are using, the system size is 1, so that the minimum available wavenumber is  $k_{\min}=2\pi$ . Thus, there is no unstable mode for  $\nu$  (lengths) below a certain threshold  $\nu_c$  ( $L_c$ ), with

$$\nu_c = 8\pi^2, \qquad L_c = 2\pi\sqrt{2}\left(1 - \alpha^2\right)^{-1/2}.$$
 (10)

On the other hand, for  $\nu > \nu_c$  ( $L > L_c$ ), the HCS is unstable and modes with wave numbers verifying  $k < \sqrt{\nu/2}$  increase with time. This instability mechanism is identical to the one found in granular gases for shear modes



**Figure 2.** Rescaled velocity profile maximum  $U_{\text{max}} = U(x_M, t)$  as a function of time, where  $x_M = 1/4$ . Trajectories start from a sinusoidal average velocity profile  $u(x, 0) = u_0 \sin(2\pi x)$  (here  $u_0 = 0.1$ ), which gives hydrodynamic predictions  $U(x, t) = u_0 \sin(2\pi x) e^{(\nu - \nu_c)t/2}$  (drawn as solid lines).

[26]. Theoretical predictions and simulations results perfectly agree, as plotted in figure 2. It is important to stress that the amplification appears in the rescaled velocity U(x, t) and not in the velocity u(x, t). The same result is found and compares well with simulations in the HS case.

# 5. Spatial correlations and their effects in the HCS

Assuming space translation invariance, which is certainly valid in the HCS, we can write a hierarchy of equations for the spatial correlations defined as  $C_{k,p} = \langle v_{j,p} v_{j+k,p} \rangle$  at a distance of k sites, at time p:

$$C_{0,p+1} = C_{0,p} + (\alpha^2 - 1)L^{-1}(C_{0,p} - C_{1,p}),$$
(11)

$$C_{1,p+1} = C_{1,p} + \left(1 - \alpha^2\right) L^{-1} \left(C_{0,p} - C_{1,p}\right) + (1 + \alpha) L^{-1} \left(C_{2,p} - C_{1,p}\right),\tag{12}$$

$$C_{k,p+1} = C_{k,p} + (1+\alpha)L^{-1}\left(C_{k+1,p} + C_{k-1,p} - 2C_{k,p}\right), \quad 2 \leqslant k \leqslant \frac{L-1}{2},\tag{13}$$

$$C_{\frac{L+1}{2},p} = C_{\frac{L-1}{2},p}. (14)$$

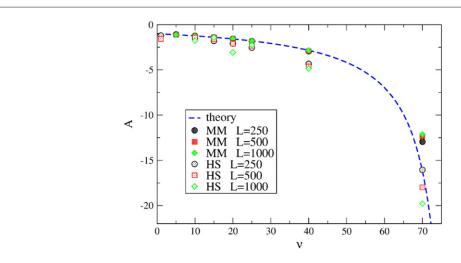
A striking consequence of momentum conservation is the sum rule  $C_{0,p}+2\sum_{k=1}^{(L-1)/2}C_{k,p}=0$ . Then we expect that correlations are of the order  $O(L^{-1})$ . For example, in the elastic limit  $\alpha=1$ , their equilibrium value is  $\langle v_j v_{j+l} \rangle = -T(L-1)^{-1}, \ \forall \ l \neq 0$ . We take equations (11) and (13) in the continuum limit, x=(k-1)/L and  $t=p/L^3$ , and retain only terms up to  $O(L^{-1})$ , obtaining

$$\frac{\mathrm{d}T(t)}{\mathrm{d}t} = -\nu \left[ T(t) - L^{-1}\psi(t) \right] + O\left(L^{-3}\right) \tag{15}$$

$$\partial_t D(x, t) = 2\partial_{xx} D(x, t) + O\left(L^{-2}\right). \tag{16}$$

Here, we have introduced the notations D(x, t) = LC(x, t) and  $\psi(t) = \lim_{x\to 0} D(x, t)$ . Expression (15) introduces a correction in the hydrodynamic average granular temperature, given by the nearest-neighbour-particle velocity correlation, whereas equation (16) is a diffusion equation for spatial correlations. Boundary conditions stem from equations (12) and (14), which give a reflecting boundary at x=1/2 and the sum rule for momentum conservation,  $T(t)+2\int_0^{1/2}D(x,t)=0$ . In the long time limit, we obtain the following scaled stationary solution

$$\widetilde{D}(x) = -A \cos \left[ \pi \sqrt{\frac{\nu}{\nu_c}} \left( 1 - 2x \right) \right], \quad A = \frac{\pi \sqrt{\frac{\nu}{\nu_c}}}{\sin \left( \pi \sqrt{\frac{\nu}{\nu_c}} \right)}, \tag{17}$$



**Figure 3.** Amplitude *A* of the rescaled correlation function defined in equation (17) as a function of the dissipation rate  $\nu$ , both for Maxwell molecules (MM) and hard spheres (HS). Trajectories start from a homogeneous mesoscopic velocity profile  $u(x, 0) \equiv 0$ . The theoretical prediction of equation (17) is also shown (line).

where  $\widetilde{D}(x) = \lim_{t \to \infty} D(x, t) / T_{HCS}(t)$ . Note that the Fourier transform of  $\widetilde{D}(x) + \delta(x)^4$  takes the form  $S(k) = \frac{k^2}{k^2 - \nu / 2}$  with  $k = 2\pi n$  and n is a positive integer, which has been derived for the correlations of the velocity shear mode in d > 1 from Landau-like granular fluctuating hydrodynamics; see for instance [26]. This result reinforces the motivation of our 1D model as a simple picture for the shear mode of the velocities in d > 1.

In figure 3, we compare the theoretical prediction in equation (17) for the MM case with numerical results. Remarkably, such prediction compares well also with HS simulations, where the analytical computation appears to be more challenging. In conclusion, the mechanism that induces spatial correlations in the system seems to be independent of the particular interaction model.

Equation (15) suggests that the Haff law has a finite size correction. We consider a perturbation around the HCS  $T(t) = T_{HCS}(t) + L^{-1}\delta T(t) + ...$  and  $D(x, t) = D_{HCS} + L^{-1}\delta D(x, t) + ...$  Making use of equation (15) and defining  $\delta \widetilde{T}(t) = \delta T(t)/T_{HCS}(t)$ , we obtain  $\frac{d}{dt}\delta \widetilde{T} = \nu \widetilde{\psi}_{HCS}$ , with

$$\widetilde{\psi}_{HCS} = \frac{\psi_{HCS}(t)}{T_{HCS}(t)} = -\pi \sqrt{\frac{\nu}{\nu_c}} \cot\left(\pi \sqrt{\frac{\nu}{\nu_c}}\right). \tag{18}$$

Hence, the granular temperature follows

$$T(t) = T_{\text{HCS}}(t) \left[ 1 + \frac{1}{L} \widetilde{\psi}_{\text{HCS}} \nu t + \mathcal{O}\left(L^{-2}\right) \right]. \tag{19}$$

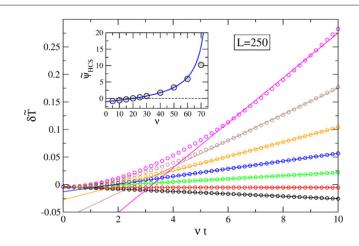
which is valid for not very long times (t not scaling with L). There is a critical dissipation value  $\nu_{\psi} = \nu_{c}/4 = 2\pi^{2}$  where  $\widetilde{\psi}_{HCS}$  changes sign, and this determines a change of the time-derivative of  $\delta \widetilde{T}$ . Thus, at finite (large) values of L, the temperature decays faster or slower than the Haff law if  $\nu < \nu_{\psi}$  or  $\nu > \nu_{\psi}$ , respectively. In figure 4, we compare the predicted Haff law finite size effect with the simulation results, obtaining excellent agreement.

#### 6. Summary

In conclusion, we have discussed the rigorous hydrodynamic limit of a lattice model for granular fluids with momentum conservation and energy dissipation. Macroscopic equations reproduce the realistic evolution of the velocity shear mode, which is diffusive, as well as that of the temperature field, which includes heat diffusion, inelastic dissipation and viscous heating. A crucial phenomenon of inelastic fluids, that is, the shear instability of the homogeneous cooling state, is recovered.

The model allows us to derive the evolution of  $\sim 1/L$  spatial correlations, which present non-trivial long-range extension due to momentum conservation and alter the temperature decay in an observable way. This opens new interesting paths of investigation, such as trying to relate the deviation from the Haff law found here with the renormalization of the cooling rate found in systems of smooth HS near the shear instability [23]. The

<sup>&</sup>lt;sup>4</sup> The delta function is needed to include the case of the autocorrelation  $\langle v_i^2 \rangle$ , since D(0) corresponds to  $\langle v_i v_{i+1} \rangle$ ; see the paragraph above equation (15).



**Figure 4.** Rescaled temperature  $\delta \widetilde{T}$  as a function of time, for  $\nu=10,\,20,\,\ldots,\,70$  (from bottom to top). Numerical values (circles) are plotted together with linear fits (lines) made on the second half of the trajectory. In the inset, we show the comparison between the fitted slopes in the main panel (points) and the theoretical ones from equation (19) (blue line), as a function of  $\nu$ . The horizontal black line at  $\widetilde{\psi}_{\text{HCS}}=0$  shows the transition at  $\nu_{\psi}=2\pi^2$ .

appearance of long-range correlations under non-equilibrium conditions for conserved fields is a feature well expected on general grounds [5, 6], but rarely derived in full analytical detail.

Finally, we stress the importance of considering finite size effects in granular systems, since large sizes are rarely realized in experiments. In addition, the HCS is unstable for large L, and therefore finite size corrections cannot be disregarded by considering an arbitrarily large system. These facts, together with the scarcity of studies about finite size effects in granular matter, makes it worthwhile to further investigate this point in the near future.

# Acknowledgments

Antonio Prados acknowledges the support of the Spanish Ministerio de Economía y Competitividad through grant FIS2014-53808-P. We would like to thank C A Plata, D Villamaina and A Baldassarri for useful discussions.

# Appendix A. Details for the derivation of the hydrodynamic equations

Average fields (over initial conditions and noise realizations) are defined as  $u_{l,p} \equiv \langle v_{l,p} \rangle$ ,  $E_{l,p} \equiv \langle v_{l,p}^2 \rangle$  and  $T_{l,p} \equiv E_{l,p} - u_{l,p}^2$ . The microscopic equations for the evolution of averages at time p at site l are obtained by averaging equations (3) and (4) of the main text, obtaining

$$u_{l,p+1} - u_{l,p} = -\langle j_{l,p} \rangle + \langle j_{l-1,p} \rangle,$$
 (20)

$$E_{l,p+1} - E_{l,p} = -\langle J_{l,p} \rangle + \langle J_{l-1,p} \rangle + \langle d_{l,p} \rangle. \tag{21}$$

Averages of currents and dissipation can be computed assuming the local equilibrium approximation (LEA), which is explicitly stated as

$$P_2(\nu_l, \nu_{l+1}; p) = \frac{1}{\sqrt{2\pi T_{l,p}}} \sqrt{2\pi T_{l+1,p}} e^{-\frac{(\nu_l - \mu_{l,p})^2}{2T_{l,p}} - \frac{(\nu_{l+1} - \mu_{l+1,p})^2}{2T_{l+1,p}}}.$$
 (22)

In the Maxwell molecules case ( $\beta = 0$ ), where one has  $\langle \delta_{\gamma_p,l} \rangle = 1/L$ , computations using the LEA give<sup>5</sup>

$$\langle j_{l,p} \rangle = \frac{1+\alpha}{2L} (u_{l,p} - u_{l+1,p}),$$
 (23a)

$$\langle J_{l,p} \rangle = \frac{1 + \alpha}{2L} \left( T_{l,p} - T_{l+1,p} + u_{l,p}^2 - u_{l+1,p}^2 \right), \tag{23b}$$

<sup>&</sup>lt;sup>5</sup> Note that, in the MM case, for obtaining the averages in equation (23*a*) the LEA is only used to write that  $\langle v_{l,p} v_{l\pm 1,p} \rangle = u_{l,p} u_{l\pm 1,p}$ , that is, we assume that velocities at adjacent sites are uncorrelated. This hypothesis is somehow similar to the *molecular chaos* assumption when writing the Boltzmann equation for a low-density fluid.

$$\langle d_{l,p} \rangle = \frac{\alpha^2 - 1}{2L} \left[ T_{l,p} + \frac{T_{l+1,p} + T_{l-1,p}}{2} + \left( u_{l,p} - \frac{u_{l+1,p} + u_{l-1,p}}{2} \right)^2 + \left( \frac{u_{l+1,p} - u_{l-1,p}}{2} \right)^2 \right]. \tag{23c}$$

The hydrodynamic limit consists of a change of spatial and time scales, from (l,p) to (x,t), related by size-dependent factors:

$$x = l/L, t = p/L^3. (24)$$

This implies for a generic function  $f_{l,p}$ 

$$f_{l+1,p} - f_{l,p} = \frac{1}{L} \frac{\partial}{\partial x} f(x, t) + \mathcal{O}\left(\frac{1}{L^2}\right), \tag{25}$$

$$f_{l,p+1} - f_{l,p} = \frac{1}{L^3} \frac{\partial}{\partial t} f(x, t) + \mathcal{O}\left(\frac{1}{L^6}\right), \tag{26}$$

which are introduced in equations (20) and (21) to get the final continuous equations in (x, t). Each discrete spatial derivative introduces a  $L^{-1}$  factor in the HL. Then, the difference between the current terms in the balance equations is of the order of  $L^{-3}$ , because the average currents  $\langle j_{l,p} \rangle$  and  $\langle J_{l,p} \rangle$  are of the order of  $L^{-2}$ . Those terms, therefore, perfectly balance the  $1/L^3$  dominant scaling on the left-hand side, i.e. the time-derivative. Since  $\langle d_{l,p} \rangle$  is of the order of  $(1 - \alpha^2)/L$ , to match the scaling  $1/L^3$  of the other terms, we define the *cooling rate* to be  $\nu = (1 - \alpha^2)L^2$ , which is assumed to be order 1 when the limit is taken. This choice automatically implies that when L increases one has that  $\alpha$  approaches unity, a further reason to expect the validity of the LEA.

By retaining only the highest order terms in the equations, we get expression (7) of the main text. It is interesting to note that our expansion in terms of  $L^{-1}$  is similar in spirit to the Chapman–Enskog expansion up to Navier–Stokes order, since we are keeping up to terms of the second order in the gradients (of the order of  $k^2$ , with k being the wave vector, in Fourier space). From a purely mathematical point of view, (7) becomes exact in the limit  $L \to \infty$ , but  $\nu = (1 - \alpha^2)L^2$  of the order of unity, as stated in the previous paragraph. Interestingly, the dissipation field  $d_{l,p}$  in equation (23c) admits an expansion in even powers of the gradients, as is also the case of granular fluids [37, 38]. However, in the above limit, the first terms in  $d_{l,p}$  including the gradients are of the order of  $L^{-2}$  as compared to the contribution  $-\nu T$  at the Navier–Stokes order, that is, they would only be considered at the so-called Burnett order.

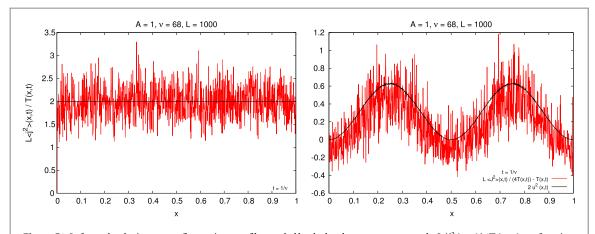
From a physical standpoint, equation (7) is approximately valid whenever the terms neglected upon writing it are negligible against the ones we have kept. Since the correlations  $\langle v_i v_{i\pm 1} \rangle$  are expected to be of the order of  $L^{-1}$  as compared to the granular temperature<sup>6</sup>, we must impose that  $L \gg 1$  and also  $t \ll L$ . On the other hand, the term proportional to the correlations in the evolution equation for the granular temperature is therefore of the order of  $(1 - \alpha^2)L^{-1}$ , which must be negligible against the second spatial derivative terms, of the order of  $L^{-2}$ . Then,  $(1 - \alpha^2)L \ll 1$  must be further imposed when the correlations are neglected in equation (7). This condition, although less restrictive than  $1 - \alpha^2 = \mathcal{O}(L^{-2})$ , also reinforces the validity of the LEA. On the other hand, when the correlations are fully taken into account, as is the case of equations (15) and (16) of the main paper, the value of  $\alpha$  is not restricted since the only assumption for writing them is that of homogeneity.

# Appendix B. Computation of the correlations of the hydrodynamic noise

Noises with respect to averages appear in the currents  $j_{l,p} = \tilde{j}_{l,p} + \xi_{l,p}$ ,  $J_{l,p} = \tilde{J}_{l,p} + \eta_{l,p}$ , and in the dissipation  $d_{l,p} = \tilde{d}_{l,p} + \theta_{l,p}$ , with noises  $\xi_{l,p}$ ,  $\eta_{l,p}$  and  $\theta_{l,p}$  defined to have zero average. The idea is that each term x is made of a  $\tilde{x}$  part which is an average over the fast noise (that is, the collisions, which are counted by the fast stochastic variable  $y_{l,p}$ ), but at fixed  $v_{l,p}$  whose evolution is assumed to be slower than noise.

To obtain the correlations of noise, we exploit a series of conditions. Explicit calculations are discussed here for the case of the momentum current noise  $\xi_{l,p}$ . It is clear that the definition  $\tilde{j}_{l,p} = (1 + \alpha) \Delta_{l,p}/2L$  corresponds to the above prescription for the noise. First, it is straightforward that  $\langle \xi_{l,p} \xi_{l',p'} \rangle = 0$  for  $p \neq p'$ , because  $y_p$  and  $y_{p'}$  are independent random numbers. Second, we take into account that  $\langle \delta_{y_p,l} \delta_{y_p,l'} \rangle = \delta_{l,l'} \langle \delta_{y_p,l} \rangle = \delta_{l,l'} \langle L$ , and the fact that all the other contributions are of the order of  $L^{-2}$ . Thus, for p = p' we have  $\langle \xi_{l,p} \xi_{l',p} \rangle = (1 + \alpha)^2 \langle \Delta_{l,p}^2 \rangle \delta_{l,l'}/4L + O(L^{-2})$ . At this point, the quasi-elasticity of the microscopic dynamics makes it possible to (i) substitute  $(1 + \alpha)/2$  by 1 and (ii) calculate  $\langle \Delta_{l,p}^2 \rangle$  by using the LEA, to obtain

<sup>&</sup>lt;sup>6</sup> For example, in the elastic case, the correlations  $\langle v_i v_{i+k} \rangle$  do not depend on the distance k in equilibrium, and therefore  $\langle v_i v_{i+k} \rangle = -T(L-1)^{-1}$ ,  $\forall k \neq 0$ . See section 5 for more details.



**Figure C1.** Left panel: velocity current fluctuations profile rescaled by the local temperature, namely  $L\langle j^2(x,t)\rangle/T(x,t)$  as a function of the continuum position x. The red lines correspond to the numerical result, whereas the black line gives the theoretical expected value  $L\langle j^2\rangle/T=2$ . Right panel: energy current fluctuations as a function of x. The numerical values of  $L\langle J^2(x,t)\rangle/4$  T(x,t)-T(x,t) (in red) are compared to the numerical evaluation of the its theoretical value in the local equilibrium approximation,  $2u^2(x,t)$  (in black).

$$\langle \xi_{l,p} \xi_{l',p'} \rangle \sim \frac{1}{L} 2T_{l,p} \, \delta_{l,l'} \, \delta_{p,p'}. \tag{27}$$

In the large size system,  $j_{l,p}$  scales as  $L^{-2}$  (see [32]). Therefore, the mesoscopic noise of the momentum current is defined as  $\xi(x,t) = \lim_{L \to \infty} L^2 \xi_{l,p}$ , and  $j(x,t) = \tilde{j}(x,t) + \xi(x,t)$ , in which, again,  $\tilde{j}(x,t) = \lim_{L \to \infty} L^2 \tilde{j}_{l,p}$ . Going to the continuous limit, remembering equation (24), and taking into account that  $\delta_{l,l'}/\Delta x \sim \delta(x-x')$  and  $\delta_{p,p'}/\Delta t \sim \delta(t-t')$  we get the noise amplitude of the velocity current in the main text. Identical considerations lead to the amplitude for the energy current noise. For the fluctuations of dissipation, the dissipation term is split again as  $d_{l,p} = \tilde{d}_{l,p} + \theta_{l,p}$ , with  $\langle d_{l,p} \rangle = \langle \tilde{d}_{l,p} \rangle$ . We know from the dissipation current definition that  $\langle \theta_{l,p} \theta_{l',p'} \rangle = 0$  for p = p'. Making use of the LEA and in the large size system  $d_{l,p}$  scales as  $L^{-3}$  and it is expected that the noise should have the same scaling. Going to the continuous limit and taking in account equations (24) and (27), the result in the main text is recovered.

The cross correlations between different noises are straightforwardly obtained, along similar lines, with the result

$$\langle \xi(x,t)\eta(x,t)\rangle = \langle \eta(x,t)\xi(x,t)\rangle = \frac{4T(x,t)u(x,t)}{L},$$

$$\langle \xi(x,t)\theta(x,t)\rangle = \langle \theta(x,t)\xi(x,t)\rangle = 0,$$

$$\langle \eta(x,t)\theta(x,t)\rangle = \langle \theta(x,t)\eta(x,t)\rangle = 0.$$
(28)

#### Appendix C. Numerical comparison for the amplitude of hydrodynamic noises

A comparison for the amplitudes of noise for the velocity and energy currents is shown in figure C1 . A case with the MM interaction ( $\beta=0$ ) is considered. The simulations are performed with periodic boundary conditions, therefore without energy injection, and starting with a non-homogeneous initial condition. The initial mesoscopic velocity profile and homogeneous granular temperature are  $u(x,0)=u_0\sin(2\pi x)$  and  $T(x,t)\equiv T_0$ , respectively, with  $u_0=T_0=1$ .

### References

- [1] Einstein A 1904 Zur allgemeinen molekularen theorie der wärme Ann. Phys. 14 354
- [2] Onsager L and Machlup S 1953 Fluctuations and irreversible processes *Phys. Rev.* 91 1505
- [3] Landau L D and Lifshitz E M 1980 Statistical Physics (Course of Theoretical Physics) vol 5 (Oxford: Pergamon Press)
- [4] Bertini L, Sole AD, Gabrielli D, Jona-Lasinio G and Landim C 2001 Fluctuations in stationary nonequilibrium states of irreversible processes *Phys. Rev. Lett.* 87 040601
- [5] Grinstein G, Lee D-H and Sachdev S 1990 Conservation laws, anisotropy, and self organized criticality in noisy nonequilibrium systems Phys. Rev. Lett. 64 1927
- [6] Garrido P L, Lebowitz J L, Maes C and Spohn H 1990 Long range correlations for conservative dynamics Phys. Rev. A 42 1954
- [7] Kipnis C and Landim C 1999 Scaling Limits of Interacting Particle Systems (Berlin: Springer-Verlag)
- [8] Ramaswamy S 2010 The mechanics and statistics of active matter Annu. Rev. Condens. Matter Phys. 1 323

- [9] Yeomans J M 2014 Active matter: Playful topology Nat. Mater. 13 1004
- [10] Jaeger H M, Nagel S R and Behringer R P 1996 Granular solids, liquids and gases Rev. Mod. Phys. 68 1259
- [11] Kumar N, Soni H, Ramaswamy S and Sood A K 2014 Flocking at a distance in active granular matter Nat. Commun. 5 4688
- [12] Baskaran A and Marchetti M C 2008 Enhanced diffusion and ordering of self-propelled rods Phys. Rev. Lett. 101 268101
- $[13]\ Narayan\ V, Ramaswamy\ S\ and\ Menon\ N\ 2007\ Long-lived\ giant\ number\ fluctuations\ in\ a\ swarming\ granular\ nematic\ Science\ 317\ 105$
- [14] Aranson I S, Snezhko A, Olafsen J S and Urbach J S 2008 Comment on long-lived giant number fluctuations in a swarming granular nematic *Science* 320 5876
- [15] Puglisi A 2014 Transport and Fluctuations in Granular Fluids (Berlin: Springer)
- [16] Goldhirsch I 1999 Scales and kinetics of granular Chaos 9 659
- [17] Marchetti M C, Joanny J-F, Ramaswamy S, Liverpool T B, Prost J, Rao M and Simha R A 2013 Hydrodynamics of soft active matter Rev. Mod. Phys. 85 1143
- [18] Chaté H, Ginelli F and Montagne R 2006 Simple model for active nematics: quasi-long-range order and giant fluctuations Phys. Rev. Lett. 96 180602
- [19] Pöschel T and Luding S (ed) 2001 Granular Gases Lecture Notes in Physics 564 (Berlin: Springer-Verlag)
- [20] Goldhirsch I 2003 Rapid granular flows Annu. Rev. Fluid Mech. 35 267
- [21] Haff P K 1983 Grain flow as a fluid-mechanical phenomenon J. Fluid Mech. 134 401–30
- [22] Goldhirsch I and Zanetti G 1993 Clustering instability in dissipative gases Phys. Rev. Lett. 70 1619
- [23] Brey J J, Dominguez A, de Soria M I G and Maynar P 2006 Mesoscopic theory of critical fluctuations in isolated granular gases Phys. Rev. Lett. 96 158002
- [24] Kipnis C, Marchioro C and Presutti E 1982 Heat flow in an exactly solvable model J. Stat. Phys. 27 65
- [25] Raymond J R and Evans M R 2006 Flocking regimes in a simple lattice model *Phys. Rev.* E 73 036112
- [26] van Noije T P C, Ernst M H, Brito R and Orza J A G 1997 Mesoscopic theory of granular fluids Phys. Rev. Lett. 79 411
- [27] Simha R A and Ramaswamy S 2002 Hydrodynamic fluctuations and instabilities in ordered suspensions of self-propelled particles Phys. Rev. Lett. 89 058101
- [28] Hurtado P I and Garrido P 2009 Test of the additivity principle for current fluctuations in a model of heat conduction Phys. Rev. Lett. 102 250601
- [29] Hurtado P I and Garrido P 2010 Large fluctuations of the macroscopic current in diffusive systems: a numerical test of the additivity principle Phys. Rev. E 81 041102
- [30] Hurtado P I and Garrido P 2009 Current fluctuations and statistics during a large deviation event in an exactly solvable transport model J. Stat. Mech. Theor. Exp. 2009 P02032
- [31] Hurtado P I and Krapivsky P L 2012 Compact waves in microscopic nonlinear difussion Phys. Rev. E 85 060103(R)
- [32] Prados A, Lasanta A and Hurtado P I 2012 Nonlinear driven diffusive systems with dissipation: fluctuating hydrodynamics *Phys. Rev.* E 86 031134
- [33] Prados A, Lasanta A and Hurtado P I 2011 Large fluctuations in driven dissipative media Phys. Rev. Lett. 107 140601
- [34] Prados A, Lasanta A and Hurtado P I 2013 Typical and rare fluctuations in nonlinear driven diffusive systems with dissipation Phys. Rev. E 88 022110
- [35] Baldassarri A, Marconi U M B and Puglisi A 2002 Influence of correlations on the velocity statistics of scalar granular gases EPL 58 14
- [36] McNamara S 1993 Hydrodynamic modes of a uniform granular medium Phys Fluids 5 3056
- [37] Brey J J, Dufty J W, Kim C S and Santos A 1998 Hydrodynamics for granular flow at low density Phys. Rev. E 58 4638
- [38] Brilliantov N and Pöschel T 2003 Hydrodynamics and transport coefficients for dilute granular gases Phys. Rev. E 67 061304