WILEY

Communications in

ss Spectrometro

doi/10.1002/rcm.9338 by University Di Roma La Sapienza, Wiley Online Library on [15/02/2023]. See the Terms

and Conditions (https://onlinelibrary

. wiley

conditions) on Wiley Online Library for rules of use; OA articles

are governed by the applicable Creative Commons

# RESEARCH ARTICLE

Revised: 17 June 2022

# Free N-heterocyclic carbenes from Brønsted acidic ionic liquids: Direct detection by electrospray ionization mass spectrometry

Chiara Salvitti <sup>1</sup> 💿 🏼	Federico Pepi <sup>1</sup>   Marta Managò <sup>1</sup>   Martina Bortolami <sup>2</sup>
Cinzia Michenzi <sup>2</sup> 💿	Isabella Chiarotto <sup>2</sup>   Anna Troiani <sup>1</sup>   Giulia de Petris <sup>1</sup>

<sup>1</sup>Dipartimento di Chimica e Tecnologie del Farmaco, Sapienza Università di Roma, Rome, Italy

<sup>2</sup>Dipartimento di Scienze di Base e Applicate per l'Ingegneria, Sapienza Università di Roma, Rome, Italy

### Correspondence

A. Troiani and C. Salvitti, Dipartimento di Chimica e Tecnologie del Farmaco, Sapienza Università di Roma, Piazzale Aldo Moro 5, 00185 Roma, Italy. Email: anna.troiani@uniroma1.it and chiara.salvitti@uniroma1.it

I. Chiarotto, Dipartimento di Scienze di Base e Applicate per l'Ingegneria, Sapienza Università di Roma, Via Castro Laurenziano 7, 00161 Roma, Italy. Email: isabella.chiarotto@uniroma1.it

Funding information

Sapienza Università di Roma (Progetti di Ateneo), Grant/Award Numbers: RM11816428291DFF, RM120172A8223162, AR22117A5C74B471 **Rationale:** The occurrence of *N*-heterocyclic carbenes in imidazolium-based ionic liquids has long been discussed, but no spectroscopic evidence has been reported yet due to their transient nature. The insertion of an ionizable acid group into the cation scaffold of an ionic liquid which acts as a charge tag allows for the direct detection of free carbenes by mass spectrometry.

**Methods:** Three different Brønsted acidic ionic liquids were synthesized: 1-methyl-3-carboxymethylimidazolium chloride (MAICI), 1-methyl-3-carboxymethylimidazolium acetate (MAIAc) and the corresponding 2-(3-methyl-1*H*-imidazol-3-ium-1-yl)acetate zwitterion (MAI – H). The speciation of these compounds was then analysed by electrospray ionization ion-trap mass spectrometry in the negative ion mode.

**Results:** The C2-H deprotonation of the imidazolium cation leading to the formation of the corresponding carbene is highly affected by the basic properties of the counter-anion. In the case of MAICI and MAI – H ionic liquids, no charged species corresponding to the free *N*-heterocyclic carbene was detected. On the contrary, in the presence of a sufficiently basic anion, such as acetate of MAIAc ionic liquid, an intense signal related to the free carbenic species was observed without the addition of an external base.

**Conclusions:** *In situ* formation of free *N*-heterocyclic carbenes from Brønsted acidic ionic liquids was demonstrated, highlighting the crucial role of anion basicity in promoting the C2-H proton abstraction from imidazolium cations with a carboxylic side chain.

# 1 | INTRODUCTION

In recent years, task-specific Brønsted acidic ionic liquids (BAILs) have become increasingly popular and widely used in industrial processes since, as non-volatile materials, they are considered less harmful and corrosive than traditional liquid acids.<sup>1.2</sup> The presence of carboxylic acid groups in the cation scaffold of BAILs represents indeed an important opportunity for the discovery of novel applications and new materials.  $^{\rm 3-5}$ 

Although BAILs are not liquid at room temperature and therefore cannot be used as reaction media,<sup>6</sup> they are still of great importance in organocatalysis.<sup>7</sup> Similarly to classic imidazolium-based ionic liquids

This is an open access article under the terms of the Creative Commons Attribution License, which permits use, distribution and reproduction in any medium, provided the original work is properly cited.

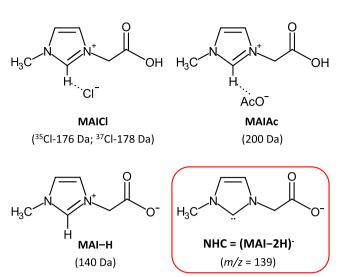
 $\ensuremath{\mathbb{C}}$  2022 The Authors. Rapid Communications in Mass Spectrometry published by John Wiley & Sons Ltd.

(ILs),<sup>8.9</sup> imidazolium BAILs can be a source of *N*-heterocyclic carbenes (NHCs) generated from acidic imidazolium cations by a C2-deprotonation reaction. Once formed, these species can act as basic or nucleophilic catalysts enabling innovative strategies to improve the effectiveness of chemical syntheses.<sup>10</sup>

Interestingly, in the presence of a sufficiently basic anion (e.g. acetate), the IL cation is supposed to form *in situ* catalytic amounts of NHC,<sup>11</sup> as also demonstrated by the excellent yields of products in NHC-catalysed reactions without the addition of an external deprotonating agent (e.g. strong bases).<sup>12,13</sup> Accordingly, the occurrence of endogenous free NHCs in room temperature ILs has long been experimentally and theoretically discussed.<sup>14</sup> Also, an electrochemical study probed the crucial effect of the temperature in shifting the cation–NHC equilibrium towards the generation of free carbene.<sup>15,16</sup> However, to date, no spectroscopic evidence for the direct formation of NHCs in neat ILs has been reported.

Other than the above-described chemical advantages of BAILs. the acidic carboxylic group inserted on the N-side chains of the cation can act as a 'charge tag' for the direct detection of NHCs in ILs by mass spectrometry (MS), otherwise blind to intrinsically neutral species.<sup>17-19</sup> In this context, the coupling of MS with soft ionization techniques, such as electrospray ionization (ESI), allows one to intercept elusive intermediates, and gently transfer them from solution to the gas-phase environment for structural and reactivity investigations.<sup>20-22</sup> Therefore, the chemistry of NHCs has been assessed in the gas phase, 23-27 also in the view of knowing their detailed reaction mechanism to gain desirable benefits for solution chemistry. Free NHCs can be obtained in the gas phase, as well as in solution, by adding strong bases<sup>28,29</sup> or eventually forcing a hydrogen transfer reaction by collisionally dissociating the ion pair of the parent IL.<sup>30</sup> Indirect evidence of the presence of NHCs in ILs was adduced by the addition of an aldehydic substrate to form the corresponding Breslow intermediate,<sup>13</sup> by trapping transient NHCs in stable metal complexes,<sup>31,32</sup> or by stabilizing this species through a hydrogen bond between the electron pair of the carbene and the C2-H hydrogen of a surrounding imidazolium cation.<sup>33</sup> In the latter case, diazolium ILs were successfully employed in the gas phase as a source of incipient NHCs since the flexibility of the chemical linker connecting the two heterocyclic heads (one carbenic and the other cationic) allows the folding of the molecular structure and the formation of an intramolecular hydrogen bond.34,35

We now report the straightforward detection of free NHCs in neat BAILs by mass spectrometric techniques. To this end, we have synthesized the following BAILs: 1-methyl-3-carboxymethylimidazolium chloride (MAICl), 1-methyl-3-carboxymethylimidazolium acetate (MAIAc) and the corresponding 2-(3-methyl-1*H*-imidazol-3-ium-1-yl)acetate zwitterion (MAI – H) (Scheme 1). Once interrogated by ESI-MS in the negative ion mode, these compounds show a speciation that provides clear experimental evidence for the formation of NHCs, strongly influenced by the basicity of the anion.



**SCHEME 1** BAILs synthesized in this work and their molecular mass (Da). In the inset, the structure of the carbene obtained by C2-H deprotonation and its *m/z* value are reported [Color figure can be viewed at wileyonlinelibrary.com]

# 2 | MATERIALS AND METHODS

# 2.1 | Chemicals and reagents

Starting compounds were commercially available (Sigma-Aldrich) and used as received. All solvents (HPLC-grade water, HPLC-grade acetonitrile) were purchased from Carlo Erba Reagents S.r.l. and used without further purification.

## 2.2 | Syntheses of ILs

### 2.2.1 | Procedure for synthesis of MAICI

MAICI was synthesized according to a literature procedure.<sup>6</sup> MAICI: Yield 80%. White solid, m.p. 210°C. <sup>1</sup>H NMR (400 MHz, CD<sub>3</sub>OD):  $\delta$  (ppm) = 8.96 (s, 1 H), 7.61 (s, 1 H), 7.59 (s, 1 H), 4.97 (s, 2 H) 3.98 (s, 3 H). <sup>13</sup>C NMR (101 MHz, CD<sub>3</sub>OD):  $\delta$  (ppm) = 168.9, 137.7, 123.6, 122.9, 50.6, 35.1.

### 2.3 | Procedure for synthesis of MAI – H

In a typical procedure, a mixture of MAICI (0.5 mmol) and triethylamine (0.55 mmol) in dichloromethane (1 mL) was stirred at room temperature for 24 h under nitrogen atmosphere. The solid was filtered and washed with the same solvent used for the synthesis ( $3 \times 1$  mL) to give the product.<sup>6</sup>

MAI – H: Yield 90%. White solid, m.p. 271°C (decomp). <sup>1</sup>H NMR (400 MHz, D<sub>2</sub>O):  $\delta$  (ppm) = 8.88 (s, 1 H), 7.55 (s, 1 H), 7.53 (s, 1 H), 4.87 (s, 2 H), 3.95 (s, 3 H). <sup>13</sup>C NMR (101 MHz, D<sub>2</sub>O):  $\delta$  (ppm) = 172.3, 136.8, 123.3, 123.1, 51.8, 35.6.

### 2.4 | Procedure for synthesis of MAIAc

An ionic exchange chromatography column was used to obtain hydroxide ion form of salts. A short glass column for chromatography of 0.18 m in length and 0.01 m in diameter was loaded with resin Amberlite<sup>®</sup> IRA-400 chloride (strongly basic gel-type resin, quaternary ammonium functionality) from Sigma-Aldrich. This column was packed using deionized distilled water and washed until free of chloride (checked with AgNO<sub>3</sub>). The column was then slowly treated with 20 mL of 1 M NaOH basic solution. The column was washed with deionized distilled water (3 imes 20 mL) until the eluent showed neutral pH. A solution of MAICI (1 mmol) in 2 mL of water was then introduced in the column containing the hydroxide exchange resin and then the resin was washed with water until 50 mL of solution was collected. The solvent was evaporated under reduced pressure and the resulting white solid was kept overnight under high vacuum. The white solid salt thus obtained was subjected to ion exchange with acetic acid (1.0 equiv.) in a stirring solution of anhydrous methanol (2 mL) for 6 h at room temperature. After completion, methanol was removed under reduced pressure to afford colourless crystalline solid.

MAIAc: Yield 80%. Colourless crystalline solid, m.p. 199–207. <sup>1</sup>H NMR (400 MHz, CD<sub>3</sub>OD):  $\delta$  (ppm) = 8.88 (s, 1 H), 7.56 (s, 1 H), 7.53 (s, 1 H), 4.77 (s, 2 H), 3.96 (s, 3 H), 2.01 (s, 3 H). <sup>13</sup>C NMR (101 MHz, CD<sub>3</sub>OD):  $\delta$  (ppm) = 174.2, 169.9, 137.5, 123.5, 122.6, 51.9, 34.9, 19.7.

# 2.5 | Procedure for synthesis of ethyl (E)-2-cyano-3-(4-methoxyphenyl)acrylateE

A mixture of *p*-anisaldehyde (0.5 mmol), ethyl cyanoacetate (0.5 mmol) and a 10% amount of MAI – H was stirred at room temperature in a 1.5 mL tube for 24 h under solvent-free conditions. Upon completion of the reaction (monitored using thin-layer chromatography), the reaction mixture solidified in the vial. Then the solidified mixture was washed with cold water (5 mL) to remove the catalyst and evaporated under reduced pressure to obtain the product.

Ethyl (*E*)-2-cyano-3-(4-methoxyphenyl)acrylate<sup>36</sup>: Yield 60%. Yellow crystalline solid, m.p. 79–81°C. <sup>1</sup>H NMR (200 MHz, CDCl<sub>3</sub>):  $\delta$  (ppm) = 8.16 (s, 1 H), 7.99 (d, J = 9.0 Hz, 2 H), 6.98 (d, J = 8.8 Hz, 2 H), 4.36 (q, J = 7.0 Hz, 2 H), 3.89 (s, 3 H), 1.38 (t, J = 7.0 Hz, 3 H). <sup>13</sup>C NMR (50.3 MHz, CDCl<sub>3</sub>):  $\delta$  (ppm) = 163.7, 162.9, 154.2, 133.5, 124.2, 116.1, 114.7, 99.2, 62.3, 55.6, 14.1.

All the products except MAIAc are known compounds and were identified by comparison of their spectroscopic data with those reported. The new compound was properly characterized by its spectroscopic data: <sup>1</sup>H NMR and <sup>13</sup>C NMR spectra (Figures S1–S4, supporting information).

NMR spectra were recorded at ambient temperature with a Bruker Avance spectrometer (400 MHz) or a Spinsolve 60 spectrometer operating at 60 MHz, using the solvent as internal standard. The chemical shifts ( $\delta$ ) are given in ppm relative to Communications in WILEY 3 of 8

tetramethylsilane. An SMP2 (Stuart Science) apparatus was employed to measure the melting points of the synthesized compounds.

# 2.6 | MS experiments

MS experiments were performed using an AmaZon SL ion trap (Bruker Daltonics, Bremen, Germany) equipped with ESI and atmospheric pressure chemical ionization (APCI) sources operating in the positive or negative ion mode. Typical experimental conditions were as follows: capillary,  $\pm 4$  kV; endplate offset,  $\pm 400$  V; nebulizer (N<sub>2</sub>), 5.0 psi; dry gas (N<sub>2</sub>), 2.5 L min<sup>-1</sup>; dry temperature, 200°C.

Other instrumental parameters, such as RF level, trap drive and the discharge current for the APCI process, were in turn optimized to ensure maximum ion transmission in the m/z range of interest. The acidic ILs MAICI, MAI – H and MAIAc were dissolved in a mixture of H<sub>2</sub>O and CH<sub>3</sub>CN (1:5, V/V) at millimolar concentration and infused into the ESI or APCI source by the onboard syringe pump at a flow rate ranging between 5 and 20  $\mu$ L min<sup>-1</sup> depending on the source mounted on the instrument. Full-scan mass spectra were acquired in the 50–800 m/z range as an average of 50 scans using Compass DataAnalysis software supplied with the instrument.

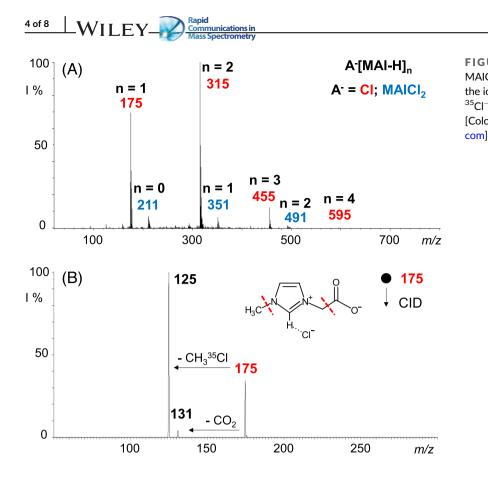
Low-energy collision-induced dissociation (CID) was performed by applying an excitation AC voltage to the end caps of the trap to induce multiple low-energy collisions of the trapped ions with helium buffer gas. The resonance excitation voltage was applied for 30 ms at an amplitude (indicated in the caption of selected CID spectra) that allowed a reduction of the parent ion intensity to 30–50%, a fragmentation delay of 10 ms and a standard cut-off of 27%. The ionic species of interest were isolated with a width of 1 m/z or greater to stabilize large-size cluster ions. The same parameters were set for any further step of isolation and fragmentation (MS<sup>n</sup>) inserted into the scan sequence to assess the complete dissociation pattern of the ionic species under investigation.

# 3 | RESULTS AND DISCUSSSION

The gas-phase behaviour of the task-specific MAICI IL has been investigated in the positive ion mode using ESI-MS techniques by Mota et al,<sup>37</sup> revealing aggregation phenomena characteristic of saline compounds<sup>38,39</sup> and analogous imidazolium-based ILs.<sup>30</sup> Similar ESI-(+) mass spectra were also obtained in our case and reported in Figure S5 (supporting information) since not being indicative of the presence of NHCs in the neat ILs under study.

On the contrary, it is of greatest interest to investigate the speciation of these salts in negative polarity, although commonly less explored than the positive one.<sup>40-42</sup>

Accordingly, the ESI-(–) mass spectrum of MAICI in the 50– 800 m/z range is characterized by ionic aggregates of the general formula A<sup>-</sup>[MAI – H]<sub>n</sub> with n = 1-4, showing chloride ion as a clustering anion A (Figure 1A). Ionic species of the type MAICl<sub>2</sub><sup>-</sup>[MAI – H]<sub>n</sub> (n = 0-2) result in a minor series of 36 Da right-



SALVITTI ET AL.

shifted with respect to the corresponding  $CI^{-}[MAI - H]_{n + 1}$  ionic peaks. Mass-to-charge attribution was verified by the characteristic <sup>35</sup>Cl/<sup>37</sup>Cl isotope pattern and CID experiments, describing these species as a series of [MAI – H] zwitterions coordinated to a Cl<sup>-</sup> core (Figure S6, supporting information). It is worth noting that no ion at m/z 139, corresponding to the negatively charged NHC [MAI – 2H]<sup>-</sup>, was detected in the MAICI mass spectrum. The chloride anion, in fact, is not able to deprotonate the C2 carbon of the MAI - H zwitterion neither in solution nor in the gas phase, as also demonstrated by the CID mass spectrum of the ionic species at m/z 175 corresponding to a charged cluster between the neutral MAI - H zwitterion and the chloride anion,  $CI^{-}[MAI - H]$ , displayed in Figure 1B. The cleavage of the imidazolium side chains, exemplified by the alternative loss of a  $CO_2$  (44 Da, fragment ion at m/z 131) or a  $CH_3^{35}Cl$  (50 Da, fragment ion at m/z 125) portion, prevails over the release of the H<sup>35</sup>Cl (36 Da) neutral counterpart since no  $[MAI - 2H]^-$  ion at m/z 139 was observed, even providing high collision energies. The same fragmentation channels were also probed for the <sup>37</sup>Cl-isotopologue, thus confirming the attribution of both product ions and the actual lack of the diagnostic ion at m/z 139 (Figure S7, supporting information).

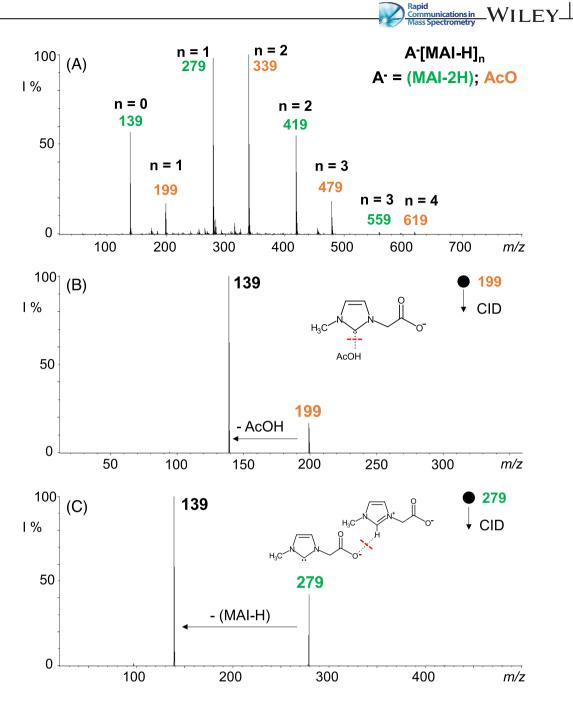
Since the pK<sub>a</sub> value for the deprotonation of C2-H is in the 21–23 range,<sup>43</sup> the only way to obtain a significant amount of carbene from MAICI is by adding a strong base to the IL solution,<sup>29,44</sup> such as potassium *tert*-butoxide (KOtBu; pK<sub>a</sub> = 17)<sup>45</sup> or 1,8-diazabicyclo[5.4.0]undecane (DBU; pK<sub>a</sub> = 13.5).<sup>46</sup> The latter is also considered a 'super base' in the gas phase, since its proton affinity (PA) exceeds 239 kcal mol<sup>-1</sup> (DBU, PA = 250.45 kcal mol<sup>-1</sup>),

thus allowing the measurement of important gas-phase thermochemical properties of NHCs.<sup>47</sup>

Interestingly, passing to the ESI-(–) mass spectrometric analysis of MAIAc IL under soft ionization conditions (Figure 2A), an intense ion at m/z 139,  $[MAI - 2H]^-$ , attributable to the free negatively charged carbene, was detected. To the best of our knowledge, this is the first time that a free carbene has been observed from a BAIL, such as MAIAc. The carbenic species  $[MAI - 2H]^-$  can reasonably originate from C2-H deprotonation of the MAI – H zwitterion performed in solution by the acetate anion (pK<sub>a</sub> AcOH = 4.76).<sup>48,49</sup>

Moreover, the fragmentation pattern of the ion at m/z 139 is consistent with that of  $[MAI - 2H]^-$  obtained by the DBU-deprotonation of MAI cation in MAICI (Figure S8, supporting information).

The MAIAc spectrum of Figure 2A also shows two series of ionic aggregates of the general formula  $A^{-}[MAI - H]_n$  ( $A^{-} = [MAI - 2H]^{-}$  with n = 1-3;  $A^{-} = AcO^{-}$  with n = 1-4), in which the MAI - H zwitterion is clustered by either  $AcO^{-}$  or  $[MAI - 2H]^{-}$ . A close inspection of the CID mass spectrum of the  $AcO^{-}[MAI - H]$  cluster ion at m/z 199 (Figure 2B) shows only a fragmentation channel consisting of the easy release of an AcOH (60 Da) portion giving rise to the negatively charged NHC  $[MAI - 2H]^{-}$  at m/z 139. Fragment ions originating from the breakage of the imidazole scaffold were indeed not observed, contrary to the corresponding ionic aggregate CI<sup>-</sup>[MAI - H] at m/z 175 (Figure 1B). Therefore, the ionic species at m/z 199 can be described as an acetic acid-carbene aggregate of the AcOH·[MAI - 2H]<sup>-</sup> type. Likewise, the CID spectra from larger clusters (m/z 339 and 479) show preferential loss of acetic acid over



**FIGURE 2** (A) ESI-(–) mass spectrum of the MAIAc IL, (B) ESI-(–) CID mass spectrum of the ion at *m*/*z* 199, fragmentation amplitude 0.12 V, and (C) ESI-(–) CID mass spectrum of the ion at *m*/*z* 279, fragmentation amplitude 0.35 V [Color figure can be viewed at wileyonlinelibrary.com]

that of zwitterion (Figure S9, supporting information). The 'naked'  $[MAI - 2H]^-$  ion in the ESI-(-) full-scan mass spectrum of MAIAc IL could in principle result from an in-source fragmentation process of the AcOH· $[MAI - 2H]^-$  precursor species, also considering the low excitation voltage necessary to dissociate the cluster ion at m/z 199 (see Figure 2B). The source voltages may indeed act on AcOH- $[MAI - 2H]^-$  ionic aggregate by further shifting the acid-base equilibrium towards the formation of  $[MAI - 2H]^-$ . Nevertheless, in the ESI-(-) mass spectrum of MAIAc, the intense ionic distribution of  $([MAI - 2H] \cdot [MAI - H]_n)^-$  (n = 0-3) cluster ions accounts for the formation of free carbene in solution and its solvation by n units of

MAI – H zwitterions. Considering the first cluster of the series, the  $([MAI – 2H] \cdot [MAI – H])^-$  ion at m/z 279, it is undoubtedly composed of a  $[MAI – 2H]^-$  carbene and a zwitterionic unit, as demonstrated by its CID mass spectrum reported in Figure 2C (see also Figure S9, supporting information).

A further question is whether the deprotonated carboxylic lateral chain of the MAI – H zwitterion can generate the corresponding carbene. However, the  $pK_a$  value for the acidic lateral chain of the MAI cation of 1.90, about 2.5 times lower than that of free acetate,<sup>6</sup> would exclude this possibility, in agreement with the experimental results. Predictably, the mass spectrum of the MAI – H solution in the

5 of 8

negative ion mode did not show any ionic signal owing to the neutral nature of MAI – H species, not even the ion at m/z 139, thus excluding the occurrence of a proton transfer reaction between two zwitterion moieties.

Finally, to obtain more information about the chemical properties of neutral MAI – H zwitterion, we used this compound as a catalyst in the Knoevenagel condensation. In this regard, we have recently highlighted two different mechanisms for this reaction depending on the chemical features of the IL.<sup>50</sup> In the presence of chloride-based ILs, such as MAICI, the condensation proceeds through a classic basecatalysed pathway characterized by the formation of an aldolic intermediate between the aldehyde and the activated methylene substrate. On the contrary, in the presence of acetate-based ILs, such as 1-butyl-3-methylimidazolium acetate, the incipient carbene drives the reaction to the final product by adding the aldehydic carbonyl and giving rise to the Breslow intermediate.

In this case, by reacting *p*-anisaldehyde, ethyl cyanoacetate and 10% mol of MAI – H zwitterion catalyst under the same experimental conditions previously used,<sup>36</sup> we only detected the negatively charged aldolic intermediate characteristic of the classic base-catalysed mechanism (Figure S10, supporting information). No Breslow intermediate between the  $[MAI - 2H]^-$  carbene and the aromatic aldehyde was intercepted, thus excluding even the possible shift of the equilibrium towards the NHC in the presence of *p*-anisaldehyde. The evolution of the aldolic intermediate into the corresponding ethyl (*E*)-2-cyano-3-(4-methoxyphenyl)acrylate was verified by its isolation in 60% yield and characterization by <sup>1</sup>H NMR, <sup>13</sup>C NMR and MS (Figures S4 and S11, supporting information). Other synthetic applications with the MAIAc catalyst synthesised in the work reported in this paper are currently underway.

# 4 | CONCLUSIONS

We have reported herein the direct evidence of a free NHC in a BAIL. Considering the deep-rooted use of NHCs in synthetic chemistry and catalysis, the question related to the presence of these reactive species in the reaction medium is still of utmost importance.

This experimental study demonstrates the possibility of using acetate anions to furnish proper amounts of stable NHCs from BAILs, possibly also with different acetate-based ILs opportunely designed for task-specific applications. The ESI-(–) mass spectrometric analysis of MAIAc IL allowed us to detect the presence of free NHC, pointing out that its generation in MAIX is strongly affected by the basicity of the anion (X = AcO or Cl). This result paves the way for the use of the novel MAIAc and other customized BAILs as catalysts in carbene-mediated reactions, avoiding the use of other bases with important benefits for organic synthesis, and highlights the usefulness of MS studies in the detection of highly reactive species.

# ACKNOWLEDGMENTS

This research was funded by Sapienza Università di Roma 'Progetti di Ateneo' (project nos. RM11816428291DFF, RM120172A8223162,

AR22117A5C74B471). C.S. thanks the Italian Ministry of University and Research (MUR) for a Researcher position (DM 1062, 10/08/2021) within the EU-funding National Operational Programme (PON) on Research and Innovation 2014–2020. Open Access Funding provided by Universita degli Studi di Roma La Sapienza within the CRUI-CARE Agreement.

# DATA AVAILABILITY STATEMENT

The data that supports the findings of this study are available in the supplementary material of this article.

# ORCID

Chiara Salvitti b https://orcid.org/0000-0002-9184-1299 Federico Pepi b https://orcid.org/0000-0001-6617-8192 Martina Bortolami b https://orcid.org/0000-0001-5740-6499 Cinzia Michenzi b https://orcid.org/0000-0002-1374-9526 Isabella Chiarotto b https://orcid.org/0000-0001-7165-3226 Anna Troiani b https://orcid.org/0000-0002-6412-9407 Giulia de Petris b https://orcid.org/0000-0002-3175-1347

### REFERENCES

- Sarma P, Dutta AK, Borah R. Design of -SO<sub>3</sub>H group functionalized Brønsted acidic ionic liquids (BAILs) as task-specific catalytic systems for organic reactions: A review of literature. *Catal Surv Asia*. 2017; 21(2):70-93. doi:10.1007/s10563-017-9227-0
- Wilkes JS. Properties of ionic liquid solvents for catalysis. J Mol Catal A. 2004;214(1):11-17. doi:10.1016/j.molcata.2003.11.029
- Cao S, Liu D, Ding H, Wang J, Lu H, Gui J. Task-specific ionic liquids as corrosion inhibitors on carbon steel in 0.5 M HCl solution: An experimental and theoretical study. *Corros Sci.* 2019;153:301-313. doi:10.1016/j.corsci.2019.03.035
- Han L, Choi H-J, Choi S-J, Liu B, Park D-W. Ionic liquids containing carboxyl acid moieties grafted onto silica: Synthesis and application as heterogeneous catalysts for cycloaddition reactions of epoxide and carbon dioxide. *Green Chem.* 2011;13(4):1023-1028. doi:10.1039/ c0gc00612b
- Stracke MP, Migliorini MV, Lissner E, Schrekker HS, Dupont J, Gonçalves RS. Imidazolium ionic liquids as electrolytes for manganese dioxide free Leclanché batteries. *Appl Energy*. 2009;86(9):1512-1516. doi:10.1016/j.apenergy.2008.11.014
- Fei Z, Zhao D, Geldbach TJ, Scopelliti R, Dyson PJ. Brønsted acidic ionic liquids and their zwitterions: Synthesis, characterization and pK<sub>a</sub> determination. *Chem Eur J*. 2004;10(19):4886-4893. doi:10.1002/ chem.200400145
- de María PD. 'Nonsolvent' applications of ionic liquids in biotransformations and organocatalysis. *Angew Chem Int Ed.* 2008; 47(37):6960-6968. doi:10.1002/anie.200703305
- Feroci M, Chiarotto I, Inesi A. Advances in the knowledge of Nheterocyclic carbenes properties. The backing of the electrochemical investigation. *Catalysts*. 2016;6(11):178. doi:10.3390/catal6110178
- Chiarotto I, Feroci M, Forte G, Orsini M, Inesi A. Proton-exchange equilibrium between bases and [BMIm][BF<sub>4</sub>]: An electrochemical procedure to evaluate the presence of carbenes for synthetic applications. *ChemElectroChem*. 2014;1(9):1525-1530. doi:10.1002/ celc.201402134
- Hopkison MN, Richter C, Schedler M, Glorius F. An overview of Nheterocyclic carbenes. Nature. 2014;510(7506):485-486. doi:10. 1038/nature13384
- Hollóczki O, Nyulászi L. Carbenes from ionic liquids. Top Curr Chem. 2014;351:1-24. doi:10.1007/128\_2012\_416

- Rodríguez H, Gurau G, Holbrey JD, Rogers RD. Reaction of elemental chalcogens with imidazolium acetate to yield imidazole-2-chalcogenones: Direct evidence for ionic liquids as proto-carbenes. *Chem Commun.* 2011;47(11):3222-3224. doi:10.1039/c0cc05223j
- Daud NMAN, Bakis E, Hallett JP, Weber CC, Welton T. Evidence for the spontaneous formation of *N*-heterocyclic carbenes in imidazolium based ionic liquids. *Chem Commun.* 2017;53(81):11154-11156. doi: 10.1039/c7cc06112a
- Chiarotto I, Mattiello L, Pandolfi F, Rocco D, Feroci M. NHC in imidazolium acetate ionic liquids: Actual or potential presence? Front Chem. 2018;6(AUG):355. doi:10.3389/fchem.2018.0035
- Chiarotto I, Feroci M, Inesi A. First direct evidence of N-heterocyclic carbene in BMIm acetate ionic liquids. An electrochemical and chemical study on the role of temperature. New J Chem. 2017;41(16): 7840-7843. doi:10.1039/c7nj00779e
- Feroci M, Chiarotto I, D'Anna F, Onano L, Rizzo C, Inesi A. Azolium and acetate ions in DMF: Formation of free N-heterocyclic carbene. A voltammetric analysis. *Electrochem Commun.* 2016;67:55-58. doi: 10.1016/j.elecom.2016.03.012
- Adlhart C, Chen P. Fishing for catalysts: Mechanism-based probes for active species in solution. *Helv Chim Acta*. 2000;83(9):2192-2196. doi:10.1002/1522-2675(20000906)83:9%3C2192::AID-HLCA2192%3E3.0.CO;2-G
- Limberger J, Leal BC, Monteiro AL, Dupont J. Charge-tagged ligands: Useful tools for immobilising complexes and detecting reaction species during catalysis. *Chem Sci.* 2015;6(1):77-94. doi:10.1039/ c4sc02151g
- Chisholm DM, McIndoe JS. Charged ligands for catalyst immobilisation and analysis. *Dalton Trans.* 2008;(30):3933-3945. doi: 10.1039/b800371h
- Coelho F, Eberlin MN. The bridge connecting gas-phase and solution chemistries. Angew Chem Int Ed. 2011;50(23):5261-5263. doi:10. 1002/anie.201008082
- Eberlin MN. Electrospray ionization mass spectrometry: A major tool to investigate reaction mechanisms in both solution and gas phase. *Eur J Mass Spectrom*. 2007;13(1):19-28. doi:10.1255/ejms.837
- Troiani A, de Petris G, Pepi F, et al. Base-assisted conversion of protonated D-fructose to 5-HMF: Searching for gas-phase green models. *ChemistryOpen*. 2019;8(9):1190-1198. doi:10.1002/open. 201900173
- Salvitti C, Chiarotto I, Pepi F, Troiani A. Charge-tagged N-heterocyclic carbenes (NHCs): Revealing the hidden side of NHC-catalysed reactions through electrospray ionization mass spectrometry. *ChemPlusChem*. 2021;86(2):209-223. doi:10.1002/cplu.202000656
- Tian Y, Lee JK. Gas phase studies of N-heterocyclic carbenecatalyzed condensation reactions. J Org Chem. 2015;80(13):6831-6838. doi:10.1021/acs.joc.5b01069
- Mesquida N, Alcalde E. Imidazolium scaffolds: Electrospray mass spectrometric observation of *N*-heterocyclic carbenes in positive-ion mode and halide ion adducts in negative-ion mode. *Int J Mass* Spectrom. 2007;262(1–2):80-87. doi:10.1016/j.ijms.2006.10.010
- Alcalde E, Mesquida N, Ibáňez A, Dinarès I. A halide-for-anion swap using an anion-exchange resin (a<sup>-</sup> form) method: Revisiting imidazolium-based anion receptors and sensor. *Eur J Org Chem.* 2011; 2012(2):298-304. doi:10.1002/ejoc.201101355
- Lyapchenko N, Frański R, Schroeder G, et al. Electrospray ionization and liquid secondary ion mass spectrometric study of N-heterocyclic carbenes and their 1,2,4-triazolium salt precursors. Int J Mass Spectrom. 2003;228(1):61-68. doi:10.1016/S1387-3806(03)00198-2
- Lalli PM, Rodrigues TS, Arouca AM, Eberlin MN, Neto BAD. Nheterocyclic carbenes with negative-charge tags: Direct sampling from ionic liquid solutions. RSC Adv. 2012;2(8):3201-3203. doi:10. 1039/c2ra01360f
- 29. Rodrigues TS, Lesage D, da Silva WA, et al. Charge-tagged Nheterocyclic carbenes (NHC): Direct transfer from ionic liquid

solutions and long-lived nature in the gas phase. J Am Soc Mass Spectrom. 2017;28(6):1021-1029. doi:10.1007/s13361-017-1637-8

- Li J, Wei W, Nye LC, et al. Zwitterionic clusters with dianion core produced by electrospray ionization of Brønsted acidic ionic liquids. *Phys Chem Chem Phys.* 2012;14(15):5115-5121. doi:10.1039/ c2cp24071h
- Kuhn MCA, Lapis AAM, Machado G, et al. Nickel-containing dicharged imidazolium ligand with high crystalline organization. Interception and characterization of a transient carbene/cation species. *Inorg Chim Acta*. 2011;370(1):505-512. doi:10.1016/j.ica. 2011.02.060
- Frański R, Gierczyk B, Schroeder G, Pieper S, Pringer A, Linscheid M. Electrospray ionization mass spectrometric study of mercury complexes of N-heterocyclic carbenes derived from 1,2,4-triazolium salt precursors. *Cent Eur J Chem.* 2007;5(1):316-329. doi:10.2478/ s11532-006-0050-0
- Wild M, Stolz F, Naumov S, Abel B. On the in situ formation of carbenes in ionic liquids. *Mol Phys.* 2021;119(17–18):e1974589. doi: 10.1080/00268976.2021.1974589
- Corilo YE, Nachtigall FM, Abdelnur PV, Ebeling G, Dupont J, Eberlin MN. Charge-tagged N-heterocyclic carbenes. RSC Adv. 2011; 1(1):73-78. doi:10.1039/c1ra00024a
- Paul M, Detmar E, Schlangen M, et al. Intermediates of Nheterocyclic carbene (NHC) dimerization probed in the gas phase by ion mobility mass spectrometry: C-H···:C hydrogen bonding versus covalent dimer formation. *Chem Eur J.* 2019;25(10):2511-2518. doi: 10.1002/chem.201803641
- Pandolfi F, Feroci M, Chiarotto I. Role of anion and cation in the 1-methyl-3-butyl imidazolium ionic liquids BMImX: The Knoevenagel condensation. *ChemistrySelect*. 2018;3(17):4745-4749. doi:10.1002/ slct.201800295
- Mota AAR, Gatto CC, Machado G, et al. Structural organization and supramolecular interactions of the task-specific ionic liquid 1-methyl-3-carboxymethylimidazolium chloride: Solid, solution, and gas phase structures. J Phys Chem C. 2014;118(31):17878-17889. doi:10.1021/ jp506363h
- Salvitti C, Pepi F, Troiani A, de Petris G. Intracluster sulphur dioxide oxidation by sodium chlorite anions: A mass spectrometric study. *Molecules*. 2021;26(23):7114. doi:10.3390/molecules26237114
- Salvitti C, Troiani A, de Petris G. Gas-phase reactivity of carbonate ions with sulfur dioxide: An experimental study of clusters reactions. J Am Soc Mass Spectrom. 2019;30(10):1964-1972. doi:10.1007/ s13361-019-02228-0
- Zhao Y-X, Liu Q-Y, Zhang M-Q, He S-G. Reactions of metal cluster anions with inorganic and organic molecules in the gas phase. *Dalton Trans.* 2016;45(28):11471-11495. doi:10.1039/C6DT01246A
- Troiani A, Rosi M, Garzoli S, Salvitti C, de Petris G. Effective redox reactions by chromium oxide anions: Sulfur dioxide oxidation in the gas phase. *Int J Mass Spectrom*. 2019;436:18-22. doi:10.1016/j.ijms. 2018.11.009
- 42. Salvitti C, Rosi M, Pepi F, Troiani A, de Petris G. Reactivity of transition metal dioxide anions MO<sub>2</sub><sup>-</sup> (M = Co, Ni, Cu, Zn) with sulfur dioxide in the gas phase: An experimental and theoretical study. *Chem Phys Lett.* 2021;776:138555. doi:10.1016/j.cplett.2021.138555
- Amyes TL, Diver ST, Richard JP, Rivas FM, Toth K. Formation and stability of N-heterocyclic carbenes in water: The carbon acid pKa of imidazolium cations in aqueous solution. J Am Chem Soc. 2004; 126(13):4366-4374. doi:10.1021/ja039890j
- Bortolini O, Chiappe C, Fogagnolo M, Massi A, Pomerlli CS. Formation, oxidation, and fate of the Breslow intermediate in the *N*heterocyclic carbene-catalyzed aerobic oxidation of aldehydes. *J Org Chem.* 2017;82(1):302-312. doi:10.1021/acs.joc.6b02414
- Madasu J, Shinde S, Das R, Patel S, Shard A. Potassium tert-butoxide mediated C-C, C-N, C-O and C-S bond forming reactions. Org *Biomol Chem.* 2020;18(41):8346-8365. doi:10.1039/d0ob01382j

- Kaupmees K, Trummal A, Leito I. Basicities of strong bases in water: A computational study. Croat Chem Acta. 2014;87(4):385-395. doi: 10.5562/cca2472
- Chen H, Justers DR, Cooks RG. Proton affinities of N-heterocyclic carbene super bases. Org Lett. 2005;7(18):3949-3952. doi:10.1021/ ol0514247
- Namazian M, Kalantary-Fotooh F, Noorbala MR, Searles DJ, Coote ML. Møller-Plesset perturbation theory calculations of the pK<sub>a</sub> values for a range of carboxylic acids. J Mol Struct THEOCHEM. 2006; 758(2–3):275-278. doi:10.1016/j.theochem.2005.10.024
- Schuchmann MN, Schuchmann H-P, von Sonntag C. The pK<sub>a</sub> value of the (carboxymethyl)peroxyl radical: The Taft \* constant of the -CH<sub>2</sub>O<sub>2</sub>• group. J Phys Chem. 1989;93(13):5320-5323. doi:10.1021/ j100350a055
- Salvitti C, Bortolami M, Chiarotto I, Troiani A, de Petris G. The Knoevenagel condensation catalysed by ionic liquids: A mass spectrometric insight into the reaction mechanism. *New J Chem.* 2021;45(38):17787-17795. doi:10.1039/d1nj03594k

### SUPPORTING INFORMATION

Additional supporting information can be found online in the Supporting Information section at the end of this article.

How to cite this article: Salvitti C, Pepi F, Managò M, et al. Free N-heterocyclic carbenes from Brønsted acidic ionic liquids: Direct detection by electrospray ionization mass spectrometry. *Rapid Commun Mass Spectrom*. 2022;36(17): e9338. doi:10.1002/rcm.9338