



http://pubs.acs.org/journal/aelccp

# Aprotic Sulfur—Metal Batteries: Lithium and Beyond

Daniele Meggiolaro,\* Marco Agostini,\* and Sergio Brutti\*



Downloaded via UNIVERSITA DI ROMA LA SAPIENZA on February 27, 2023 at 15:19:35 (UTC). See https://pubs.acs.org/sharingguidelines for options on how to legitimately share published articles.

**Cite This:** *ACS Energy Lett.* 2023, 8, 1300–1312



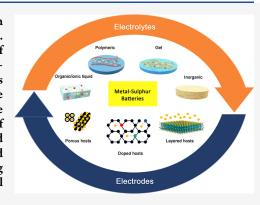
**ACCESS** I

Metrics & More

Article Recommendations

Supporting Information

ABSTRACT: Metal—sulfur batteries constitute an extraordinary research playground that ranges from fundamental science to applied technologies. However, besides the widely explored Li-S system, a remarkable lack of understanding hinders advancements and performance in all other metal—sulfur systems. In fact, similarities and differences make all generalizations highly inconsistent, thus unavoidably suggesting the need for extensive research explorations for each formulation. Here we review critically the most remarkable open challenges that still hinder the full development of metal-S battery formulations, starting from the lithium benchmark and addressing Na, K, Mg, and Ca metal systems. Our aim is to draw an updated picture of the recent efforts in the field and to shed light on the most promising innovation paths that can pave the way to breakthroughs in the fundamental comprehension of these systems or in battery performance.



Since their introduction on the market in the early 1990s, lithium-ion batteries have become the performance benchmark for any further radical improvements in the field of electrochemical energy storage. Alternative battery chemistries, such as Na-ion, K-ion, Mg-Ion, Ca-ion, Alion, as well as the exploitation of lithium metal plating/stripping at the negative electrodes coupled with intercalation at positive electrodes conversion at  $O_2$  gaseous electrodes, have been proposed, explored, demonstrated, debated, and in some cases criticized explored, demonstrated, debated, and in some cases criticized in progress worldwide to identify how different technologies can find effective applications in specific niche fields, thus replacing the current ubiquitous Li-ion battery benchmark.

In the past 10 years, the exploration of innovative chemistries for the exploitation of sulfur as the positive electrode active material in aprotic batteries has experienced a remarkable boom.  $^{3,7,20-30}$  Among all the possible variants, the Li-S formulation is the most advanced one and has been already demonstrated in pre-commercial prototypes.  $^{19,31,32}$  There are several advantages in the technological shift from lithium-ion battery chemistry to lithium—sulfur in terms of the volumetric and gravimetric specific energies and specific capacities as well as the costs. The theoretical gravimetric and volumetric specific capacities of a Li-S cell (1167 mAh g<sup>-1</sup> and 1216 mAh mL<sup>-1</sup>, normalized by the masses and volumes of the active materials at both electrodes) are respectively 11 and 3 times larger compared to the LiCoO<sub>2</sub>/graphite benchmarks or 7 and 2 times larger compared to a hypothetical advanced Li-ion battery formulation

of LiFePO<sub>4</sub>/silicon. Furthermore, a qualitative estimate of the costs of active materials in Li-S batteries (Li ~2.2 € g<sup>-1</sup>; S ~0.04  $\in$  g<sup>-1</sup>)<sup>33</sup> suggests figures close to the Li-ion formulations (LiCoO<sub>2</sub> ~1.3 € g<sup>-1</sup>; LiFePO<sub>4</sub> ~1.3 € g<sup>-1</sup>; graphite ~0.03 € g<sup>-1</sup>; silicon ~0.34  $\in$  g<sup>-1</sup>), thus making the energy stored per  $\in$  of active materials, i.e., expressed in terms of Wh  $\in_{AM}^{-1}$ , much more favorable for the sulfur-based battery chemistry compared to the Li-ion benchmark. This favorable landscape is partially counterbalanced by the remarkable volume variation that affects the Li-S active materials upon charge/discharge, i.e.,  $\sim -33\%$  of volume upon discharge, compared to the small changes occurring in any Li-ion battery formulation (-8% and -11% on discharge in the LiCoO<sub>2</sub>/graphite and LiFePO<sub>4</sub>/silicon cases, respectively).<sup>21,34</sup> This huge change in the active materials' volumes between the charged and discharged states of Li-S batteries unavoidably requires volume buffers inside the electrode architectures, 35,36 thus reducing the net density, deteriorating the volumetric performance, and increasing the energy cost. Overall, the successful commercialization of Li-S batteries requires finding an optimal balance among performance, long-term calendar life, and cost that is able to overcome the current Li-ion benchmark.

Received: November 3, 2022 Accepted: January 25, 2023



ACS Energy Letters http://pubs.acs.org/journal/aelccp Focus Review

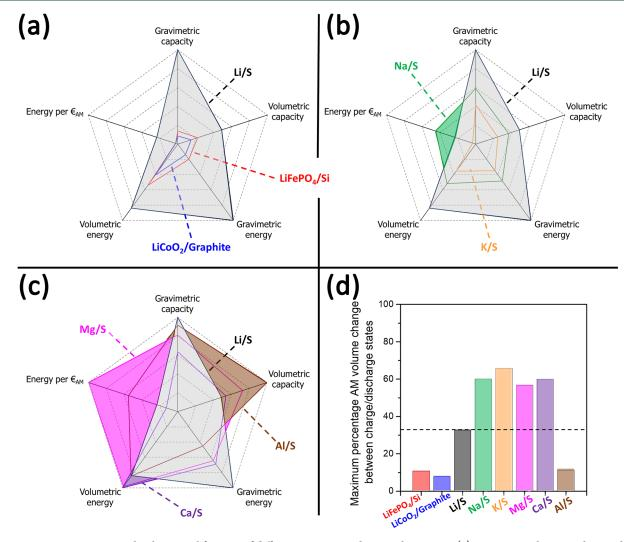


Figure 1. Comparisons among the theoretical features of different competitive battery chemistries. (a) Comparison between the Li-S battery chemistry and two Li-ion benchmarks:  $LiFePO_4/Si$  and  $LiCoO_2/graphite$ . (b) Comparison between the Li-S battery chemistry and the two monovalent ones, Na-S and K-S. (c) Comparison between the Li-S battery chemistry and the three multivalent ones, Mg-S, Ca-S, and Al-S. (d) Comparison of the maximum percentage of combined volume change suffered by both active materials between charge and discharge (the dashed line is the benchmark +33% volume change suffered simultaneously at the positive and negative sides of a Li-S cell in charge).

However, Li-S is not the only aprotic sulfur-based battery chemistry currently in the spotlight in fundamental research worldwide: also Na-S, K-S, Mg-S, Ca-S, and Al-S battery chemistries are currently challenging the battery research field. 7,23,25,27,37,38 To shed some light on this, the same comparative analysis outlined above for the Li-S case can be drawn also in these cases, thus highlighting the comparative merits of each battery chemistry. In Figure 1, the performance features and energy costs per active material mass are compared to the Li-ion and Li-S benchmarks, as well as the maximum volume variation suffered simultaneously by both active materials between charge/discharge. All quantities in the radar plots in panels (a)–(c) are in relative units benchmarked to (i) the gravimetric capacity of the Li-S battery chemistry (i.e., 1167 mAh g<sup>-1</sup> normalized by the sum of the masses of both active materials), (ii) the volumetric capacity of the Al-S battery chemistry (i.e., 2484 mAh mL<sup>-1</sup> normalized by the weighted sum of molar volumes of both active materials), (iii) the gravimetric energy of the Li-S battery chemistry (i.e., 2612 mWh g-1 normalized by the sum of the masses of both active materials), (iv) the volumetric energy of the Ca-S battery

chemistry (i.e., 3244 mWh mL<sup>-1</sup> normalized by the weighted sum of molar volumes of both active materials), and ( $\nu$ ) the energy stored per  $\varepsilon$  of active materials of the Mg-S battery chemistry (i.e., 16.1 Wh g<sup>-1</sup> normalized by the estimated cost of the sum of the masses of both active materials).

Overall, all the sulfur-based battery chemistries overcome both Li-ion benchmarks in all the theoretical performance figures and costs, with the only exception being the volumetric energy density of the K-S case. On the contrary, compared to the Li-S benchmark, the landscape is nuanced and requires a case-by-case discussion.

The Li-S battery chemistry largely outperforms both of the monovalent Na-S and K-S ones. However, the lower cost of sodium metal compared to lithium makes the energy stored per € of active materials more favorable in the Na-S battery formulation.

The same applies also for the multivalent Mg-S and Al-S cases, where the theoretical energy stored per € of active materials is respectively 4 and 2 times higher compared to the Li-S case thanks to the lower costs of Mg and Al. Generally speaking, multivalent sulfur—metal chemistries can also provide better

theoretical volumetric performance compared to Li-S, thanks to the higher densities of the metals. In fact, the specific volumetric capacities of Al-S, Mg-S, and Ca-S are respectively 2, 1.5, and 1.1 times larger than that of Li-S, whereas the volumetric energy densities of both Ca-S and Mg-S are  $\sim\!1.2$  times higher than that of Li-S. Overall, multivalent metal—sulfur battery chemistries overcome the Li-S benchmark in both costs and volumetric performance.

On the other hand, all Na-, K-, Mg-, and Ca-S battery chemistries suffer huge overall volume variation between charge/discharge considering both electrodes, as outlined in Figure 1d, approximately doubling the figures of the volume shrinking/expansion in the Li-S case. This is a remarkable drawback, as it necessarily requires the identification of strategies to handle the huge volume variation. On the opposite side, the Al-S case is remarkably better even compared to the Li-S one: apparently the theoretical electrodes' simultaneous volume variation in discharge is limited to  $\sim -11\%$ , a value 3 times smaller with respect to Li-S, thus matching the lithium-ion LiFePO<sub>4</sub>/silicon case. This remarkable feature originates from beneficial opposite trends of the active materials' densities compared to the other metals and metal sulfides: in fact, Al<sub>2</sub>S<sub>3</sub> has a lower density compared to all the other sulfides, whereas Al has a higher density compared to all other alkaline or alkalineearth metals.

All sulfur-based battery chemistries overcome both Li-ion benchmarks in all the theoretical performance figures and costs.

Given this promising and intriguing landscape, here we discuss critically the current understandings and technological demonstrations of metal—sulfur battery chemistries beyond the Li-S ones, thus including Na-S, K-S, Mg-S, Ca-S, and the remarkable Al-S.

#### ■ REDOX MECHANISM AND KEY CHALLENGES

Sulfur-based compounds have been extensively studied as high-capacity positive electrodes to be coupled with metal in metal—sulfur batteries. Although most of the research activity in the field has been focused on Li-based sulfur batteries, sulfur electrodes have also found applications with anodes different from the Li metal, such as others alkali metals (e.g., Na and K) and also multivalent metals (e.g., Ca, Mg, and Al). Generally speaking, an aprotic sulfur—metal battery is constituted by a porous composite positive electrode with a high content of sulfur (or sulfides), an aprotic electrolyte (either solid or liquid), and a negative metal electrode. Different from conventional intercalation/de-intercalation compounds, the electrochemical

reaction in metal-S batteries at the positive electrode is the conversion of the elemental sulfur  $S_8$  to the respective metal sulfide upon reduction, and the opposite on oxidation.

The fundamental theoretical features of the redox chemistry for different metal—sulfur cells are summarized in Table 1, including the theoretical operational voltage and the related gravimetric and volumetric energy densities. The Li-S battery chemistry has the largest gravimetric energy density; however, when considering the volumetric energy density, Ca and Mg outperform lithium, as well as Al. In contrast, Na-S and K-S cell chemistries show the smallest values. Despite the poor theoretical features compared to Li-S, however, the theoretical features of Na-S and K-S also outperform those of commercial Li-ion batteries (see above).

A pictorial representation of the most crucial points in the electrochemical reduction/oxidation of sulfur in aprotic metal cells and the positive electrode voltage profiles reported experimentally for all six metals, Li, Na, K, Mg, Ca, and Al, are shown in Figure 2. A detailed review of the most relevant aspects of the redox reactions in Li-S batteries is provided in the Supporting Information (SI); here we focus on the electrochemistry of beyond-lithium metal—sufur cells.

The electrochemical conversion of sulfur using different metallic counter-electrodes shares many similarities with the mechanism proposed in Li-S batteries (see the SI, section "Redox mechanism and key challenges in Li-S batteries"). However, the differences in the ionic sizes and physicochemical properties of the metal cations (e.g., polarizabilities, charge density, overall charge, electronegativity) can affect the reaction path and the kinetics of the process, as outlined qualitatively by the different shapes of the galvanostatic potential profiles shown in Figure 2c. First of all, the thermodynamic stabilities of polysulfides (PSs) are altered by the charge density and polarizability of the positive counterions, and the donor number (DN) of the electrolyte solvent further modifies the stability of different PSs. This interplay leads to different reaction pathways in the reduction/oxidation of sulfur in different metal/S cells. As an example, by using operando UV-vis techniques, the alteration in the thermodynamic stability of PSs with respect to cation size has been demonstrated experimentally, showing that short-chain PSs are more stabilized by large cations (e.g.,  $K^+$ ) than smaller ones (e.g.,  $Mg^{2+}$  and  $Al^{3+}$ ).  $^{45,47}$  Further proof of this has been obtained by operando XAS, UV-vis, and Raman spectroscopy. 48-50

Metal cation size also has a strong influence on the stability of various crystalline solid metal sulfides. Indeed, while in Li-S cells Li<sub>2</sub>S is the most stable solid product from cell discharge, Li<sub>2</sub>S<sub>2</sub> being a metastable product, in K-S cells  $K_2S_3$  has a higher thermodynamic stability than  $K_2S$  (–582 kJ/mol vs –410 kJ/mol), which makes the reduction reaction from  $K_2S_3$  to  $K_2S$  sluggish. This picture has been supported by different authors

Table 1. Comparison of the Fundamental Theoretical Features of Metal-Sulfur Batteries

Cell type	Theoretical redox reaction	Thermodynamic $emf(V)$	Gravimetric energy density (Wh kg <sup>-1</sup> )	Volumetric energy density (Wh $L^{-1}$ )
Li-S	$2Li + S = Li_2S$	2.6	2612	2723
Na-S	$2Na + S = Na_2S$	2.3	1262	1680
K-S	$2K + S = K_2S$	2.5	914	1149
Mg-S	Mg + S = MgS	1.8	1682	3195
Ca-S	Ca + S = CaS	2.4	1802	3244
Al-S	$2Al + 3S = Al_2S_3$	1.1	1185	2747

<sup>&</sup>lt;sup>a</sup>Gravimetric values are calculated with respect to the sum of the metal and sulfur masses.

ACS Energy Letters http://pubs.acs.org/journal/aelccp Focus Review

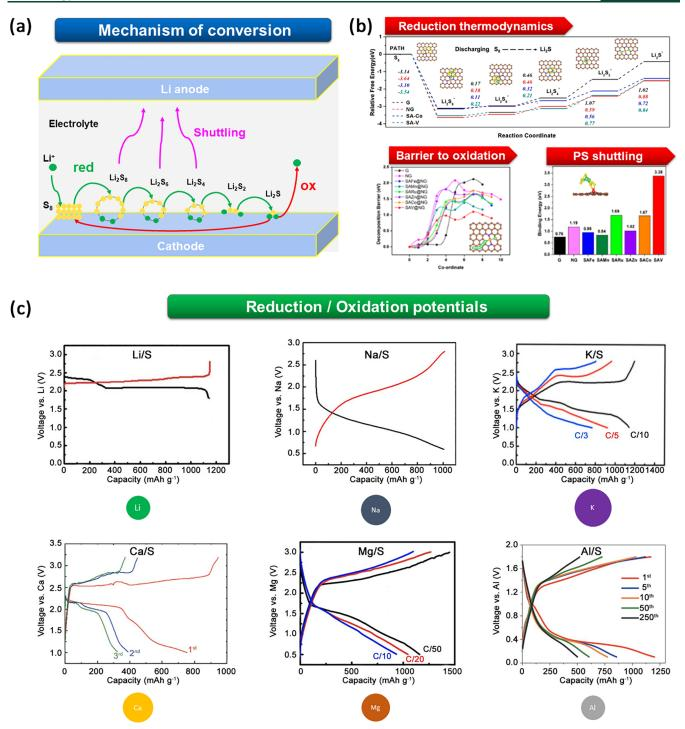


Figure 2. (a) Graphical outline of the conversion mechanism in Li-S batteries. (b) Challenges to the development of metal—sulfur batteries with a focus on Li metal: improve the kinetics of conversion through lowering the energy barrier to polysulfide (PS) reduction and Li<sub>2</sub>S oxidation, and reduce the PS shuttling by increasing the relative adsorption energies at the cathode. [Adapted with permission from ref 39. Copyright 2019 American Chemical Society.] (c) Experimental galvanostatic reduction/oxidation potential profiles of different metal—sulfur batteries. [Li: Adapted with permission from ref 40. Copyright 2015 Royal Society of Chemistry. Na: Adapted with permission from ref 41. Copyright 2016 Elsevier. K: Adapted with permission from ref 42. Copyright 2018 Elsevier. Ca: Reproduced with permission from ref 26. Copyright 2020 The Authors. Published by Wiley-VCH GmbH under Creative Commons license CC-BY 4.0. Mg: Adapted with permission from ref 43. Copyright 2016 American Chemical Society. Al: Adapted with permission from ref 44. Copyright 2019 Wiley.]

who confirmed the formation of  $K_2S_3$  phases at the end of discharge. S2,53 A similar unexpected mechanism is also observed in Na-S cells, where the stable product of discharge is  $Na_2S_2$  instead of  $Na_2S$ . Differently, Ca, Mg, and Al follow the expected mechanisms, as the stable products at the end of

discharge are CaS and MgS $^{54,55}$  and for Al the sesquisulfide Al $_2$ S $_3$ . $^{56}$  Focusing on Ca-S, Scafuri and co-workers showed that the reversible conversion of sulfur first to PS species and finally to CaS proceeds at room temperature through the two well-

defined plateaus, with a consistent part of the sulfur converted into CaS at the end of the first discharge.<sup>29</sup>

Metal—sulfur batteries constitute an extraordinary research playground that ranges from fundamental science to applied technologies.

All metal/S battery chemistries share similar drawbacks compared to Li-S: (i) PSs are formed and dissolved in the electrolyte; (ii) the formation of soluble PSs feeds a "shuttle" effect back and forth to the metal anode, wasting charge; and (iii) the precipitation/accumulation of insulating layers is promoted over the metal counter-electrodes. Compared to Li polysulfides (LiPs), Na- and K-PSs (NaPs and KPs) are more soluble in organic solvent-based electrolyte, with consequent higher mobility and a more severe shuttle effect, causing high inefficiency between the discharge/charge process. 57,58 In contrast, metal-sulfur batteries that exploit multivalent negative electrodes (Mg, Ca, and Al) show limited formation of soluble PSs and a reduced shuttle effect back and forth to the metal anode. In particular, for Ca-S batteries, the occurrence of a shuttle effect has been experimentally excluded by Scafuri and co-workers.<sup>29</sup> The main reason can be related to the solubility of Mg<sup>2+</sup>, Ca<sup>2+</sup>, and Al<sup>3+</sup> PSs in organic solvent electrolyte, which is lower than in alkali-based electrolyte, and also reduced mobility of these species. 44,48,59 Remarkably, the alteration of the electrochemical redox activity of sulfur impacts the reversibility of the metal-sulfur battery: apparently Mg-S, Ca-S, and Al-S cells are all free from the endless charges observed in Li-S, Na-S, and K-S cells without an appropriate passivation film over the metal surface (e.g., promoted by the degradation of sacrificial lithium nitrite).44,48

As they do for Li, density functional theory (DFT) simulations also provide deep insights into the mechanisms of conversion of other metal-S batteries. Simulation of the reduction reactions of Na- and Li-PS species on a V@WSe2 host highlighted that the rate-limiting step in the reduction of Na shows a higher barrier to reduction but a lower barrier to oxidation compared to Li, justifying the presence of Na2S2 as the only kinetic product. As observed for Li, the use of vanadium (V) as a single-atom catalyst dopant can improve the kinetics in both reduction and oxidation by lowering the barriers of the rate-limiting steps. Similar effects have been also predicted for the use of a VS2 anchoring material that, besides improving Na-PS retention at the cathode, would decrease the thermodynamic barriers to Na-PS reduction to Na2S2 and Na2S and to reoxidation.

DFT stability analysis of Mg-PS in Mg-S batteries predicts a monotonic decrease of the energy of formation moving from long-chain to short-chain Mg-PS (see Figure 2c). A combined experimental—theoretical work has demonstrated that the capacity degradation in Mg-S cells with Mg(HMDS)2—AlCl3 electrolyte is due to the irreversible formation of discharge products, e.g., MgS and Mg3S8, through a direct electrochemical deposition or a chemical disproportionation of intermediate polysulfides. The same study highlights that an improvement in the kinetics of the oxidation process can be obtained by using TiS2 as active electrocatalyst. Moving to Al-S batteries, Bhauriyal et al. provided important details about the charging and discharging processes in Al-S batteries by the analysis of S8(001)/[EMIM]AlClS4 and Al2S3(001)/[EMIM]AlClS4 inter-

facial systems by molecular dynamics simulations.  $^{63}$  The discharging process can proceed through the continuous reduction of S to  $\mathrm{Al_2S_3}$ -like products via a series of polysulfide intermediate species and involves the formation of various cationic and anionic intermediate species.

## ■ CHALLENGES FOR THE DEVELOPMENT OF A RELIABLE POSITIVE ELECTRODE MATERIAL

Due to its insulating nature and the remarkable volume expansion upon cycling, sulfur is used as an active electrode material in blends with conductive and binder components. The overall goal is to improve the interparticle cohesion between the active material and the conductive particles as well as the adhesion on the Al current collector. The most common fundamental approaches to rationally draw on paper and manufacture in the lab for sulfur-composite-based electrodes are shown in Figure 3a. The most relevant strategies and successful achievements in the design of innovative and effective positive electrodes for Li-S batteries are broadly reviewed in the SI (section "Challenges for the development of a reliable positive electrode material in Li-sulfur batteries"); in this section we focus on recent advancements to adapt the Li-S concepts to beyond-lithium metal—sulfur formulations.

All beyond-lithium—sulfur battery chemistries face challenges (e.g., PS solubility, shuttle effect) very similar to those already tackled by many research groups for Li-S cells; thus, similar concepts have been exploited to design and demonstrate effective positive electrodes and cell formulations. A carbonbased matrix has been the most used for room-temperature Na-S systems; various morphologies have been proposed to enhance the electron transfer, to facilitate the redox reactions, and to prevent the dissolution of active material and consequent shuttle effect. <sup>72</sup> Coaxial carbon structures based on microporous carbon sheaths embedded in carbon nanotubes have been designed to accommodate sulfur, however not totally preventing dissolution of Na-PSs in the electrolyte and capacity fading. The use of hollow carbon (HC) substrate has also being proposed to prevent shuttle effects: however, due to the radical spatial confinement of sulfur, such electrodes fail to exploit the entire capacity of sulfur.

In line with Li-S cells, carbon hosts have been re-designed to promote large sulfur loading and PSs binding by the inclusion of heteroatoms. 3D Ni-HC spheres concatenated in N-doped carbon nanofibers have been proposed to enhance electrochemical kinetics and facilitate Na-PS adsorption on the cathode, due to the formation of Ni-S bonds. 75 DFT simulations indicating the potential improvements in the conversion kinetics have been also demonstrated in N-doped graphene decorated with single-atom catalyst (Cr, Fe, Co). The presence of the transition-metal catalyst, beyond enhancing the interaction of Na-PS with the carbon matrix, also decreases the barrier to decomposition (see Figure 3b). 64 Experimentally, this has been demonstrated by the use of transition-metal (Fe, Cu, and Ni) nanoclusters on HC nanospheres, which have been shown to provide good cycling stability through increasing the Na-PS immobilization and activity (see Figure 3b).

Taking advantage of experience with Li-S batteries, metalorganic framework (MOF) networks have also been demonstrated in the design of electrodes suitable for Na-S cells. For example, a zeolitic imidazolate framework, i.e., MOFs ZIF67 and/or ZIF8, can be used to design nitrogen-doped networks for hosting sulfur active material in Na-S cells, reaching a stable capacity of 500 mAh  $\rm g^{-1}$  for over 250 cycles. <sup>76</sup> Polar groups can

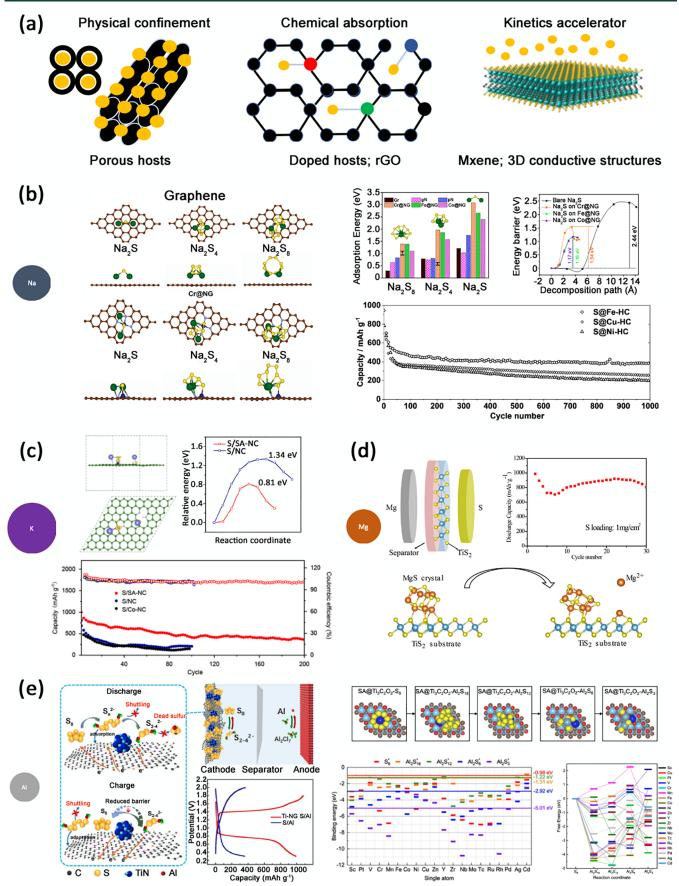


Figure 3. (a) Schemes of the fundamental morphological/structural concepts typically exploited to optimize the performance of a sulfur-composite electrode. (b) Na-S battery: geometric configurations of Na-PS on N-doped graphene (NG) and Cr-SAC NG (Cr@NG); Na-PS adsorption energies on Cr@NG, Fe@NG, and Co@NG; and relative barriers to decomposition. (Adapted with permission from ref 64.

Figure 3. continued

Copyright 2021 American Chemical Society.) On the bottom right is shown the cycle performance of a sulfur cathode based on transition-metal (M = Fe, Cu, and Ni) nanoclusters loaded onto hollow carbon (HC) nanospheres. [Adapted with permission from ref 65. Copyright 2019 Wiley.] (c) K-S battery: equilibrium structure, charge difference analysis, and barrier to dissociation of  $K_2S$  on sulfur host based on Co single atoms on N-doped carbon (SA-NC), with the relative cycling performance. [Adapted with permission from ref 66. Copyright 2021 American Chemical Society.] (d) Mg-S battery: schematics of the Mg-S cell with a  $TiS_2$ -coated separator that activates the decomposition of MgS, with the related cycling performance of the Mg-S cell. [Adapted with permission from ref 62. American Chemical Society 2020.] (e) Left: schematics for the working principle of a TiN-NG:S//Al battery and relative charge/discharge profile. [Adapted with permission from ref 67. Copyright 2022 Elsevier.] Right: binding energies of  $S_8$  and  $Al_2S_n$  PSs on different  $SA@Ti_3C_2O_2$  nanosheets and relative free energy of conversion. [Adapted with permission from ref 68. Copyright 2021 American Chemical Society.]

be used to modify carbon networks and enhance binding energies with Na-PS through polar—polar interactions. For example, carbon nanofibers can be modified using high sulfur catalytic Fe-based species which can lower the Na<sub>2</sub>S oxidation energy barrier, improving its reversibility and consequently the cycling stability towards Na. Sulfides can also act as polar catalysts in Na-S cells. An example is given by a composite synthesized including MoS<sub>2</sub> in a nitrogen-doped carbon network, which increased both capacity retention and rate capability, with a Na-S cell able to deliver 360 mAh g<sup>-1</sup> for over 2800 cycles at 2C rate.

DFT calculations indicate that other sulfide compounds, such as VS<sub>2</sub> and As<sub>2</sub>S<sub>3</sub>, show satisfactory binding energies vs Na-PS, and they are able to mitigate the shuttle effects. Similarly to sulfides, nitrides such as Fe<sub>2</sub>N have been shown to catalyze the Na-PS conversion. The chemical and structural synergistic immobilization of Na-PSs in the cathode structure has been realized through the use of aluminum oxyhydroxide (AlOOH) nanosheets decorated with a sulfur/carbon black nanocomposite (S@CB@AlOOH). A coupled experimental—theoretical work indicated that AlOOH catalyzes the redox conversion of the higher-order PSs (Na<sub>2</sub>S<sub>n</sub>, 6  $\leq$  n  $\leq$  8) to the lower-order PSs (Na<sub>2</sub>S<sub>n</sub>,  $1 \leq$  x  $\leq$  2), boosting the performance of the conversion in Na-S batteries.

The use of M-Xene has been also proved in Na-S cells, employing  ${\rm Ti_3C_2T_x}$  nanosheets as sulfur host material. The assynthesized composite showed reduced delivered capacity with a good cycling stability, while the doping of M-Xene brought about better cycling performance.

Both Li-S and Na-S battery chemistries being at the center stage of research in the past 10 years, a great number of electrode configurations have been reported for both systems. DFT calculations have been carried out on double-transition-metal (DTM) MXenes,  $Mo_2TiC_2T_2$  (T = O and S), by analyzing their interactions with  $S_8/Na_2S_n$  (n=1,2,4,6, and 8). Both of these materials exhibit moderate Na-PS adsorption energies, and they are expected to effectively inhibit  $Na_2S_n$  dissolution and shuttling. Furthermore, the calculated Gibbs free energies of the rate-determining step for sulfur reduction and the energy barriers to  $Na_2S$  decomposition are found to be significantly lower than those in a vacuum, suggesting that the use of these MXenes is beneficial in boosting both Na-PS reduction and  $Na_2S$  reoxidation in discharge and charge, respectively. 82

Differently, research on electrode configurations for K-S or cells with multivalent metals is more recent and in most cases results in applications of electrodes previously developed for Na and Li systems. Mesoporous carbon was used to develop the first K-S cell, <sup>83</sup> while the analyses were reported of a series of different host materials based on PAN (polyacetonitrile), <sup>84</sup> microporous carbon, <sup>85</sup> and carbon nanofibers. <sup>86</sup> Ye et al. reported a combined experimental—theoretical work on K<sub>2</sub>S

oxidation on a sulfur host with Co single atoms (Co-SAC) immobilized on nitrogen-doped carbon (NC). Apparently, a synergistic beneficial effect originates from Co-S and N-K lateral interactions and promotes the catalysis of the K<sub>2</sub>S oxidation. Analysis of the barrier to decomposition calculated by DFT shows that Co-SAC has a reduced transition-state energy, significantly lower than that for NC, consistent with the better cycling stability observed experimentally (see Figure 3c).<sup>66</sup> As for Li and Na, researchers started to apply hosts with higher electronic conductivity, for example, those based on MXene;<sup>87</sup> however, sulfur-host-based graphene, oxide, and MOF networks have yet to be applied in K-S systems.

Mg-S positive electrodes are typically based on open-scaffold hosts with different porosity and surface area, like activated carbon cloth,<sup>88</sup> MOFs,<sup>89</sup> carbon black,<sup>90</sup> and graphene.<sup>91</sup> As found with other metal-sulfur batteries, nitrogen doping of carbon has been shown to be an effective strategy to increase Mg-PS immobilization at the cathode and to improve the sluggish kinetics of reduction.<sup>28</sup> Similarly, M-Xene-based host architectures, i.e., Co<sub>3</sub>S<sub>4</sub>@MXene and CoO-MXene, have been shown to increase the Mg-PS retention by providing good Mgion mobility with consequent beneficial effects on the reduction kinetics. 92 Mo<sub>x</sub>S<sub>y</sub> has been also used in Mg-S cells, 93 as well as TiS<sub>2</sub>, that proved to be able to activate the conversion of loworder MgS<sub>x</sub> and MgS, supplying up to 900 mAh·g<sup>-1</sup> with good cycling retention (see Figure 3d). 62 More generally, the concept of the use of functionalized layers of separators to bind dispersed PS has been proposed and demonstrated for Li-S cells, 94 and it is surely a valid strategy that can be applied to all metal-sulfur formulations.

Turning to Ca-S cells, due to the lack of a reliable electrolyte, the entire mechanism and positive electrode chemistry are less understood; apparently both the shuttle effect and PS dissolution are less pronounced compared to those in Li, Na, and K systems. As far as we know, all reports about Ca-S cells have exploited simple sulfur—carbon composites at the positive side by applying mesoporous carbon materials.<sup>37</sup> On the contrary, in the case of Al-S systems, where the shuttle effect of PS is remarkable, the majority of publications have exploited sulfur host structures based, for example, on activated carbon, <sup>48</sup> MOFs, 44 M-Xenes, 68 and doped graphene. 67 Ai et al. developed a TiN@N-doped graphene catalyst for use as the sulfur cathode in Al-S batteries, which suppressed the Al-PS shuttle effect, improved the redox kinetics, and reduced the decomposition barrier, being able to deliver  $\sim$ 993 mAh g<sup>-1</sup> in the first cycle and to maintain a capacity of  $\sim$ 500 mAh g<sup>-1</sup> after 200 cycles (see Figure 3e).67 On the computational side, an extensive DFT study was carried out by Wang et al. in order to unravel the anchoring properties of SAC-decorated (SA@Ti<sub>3</sub>C<sub>2</sub>O<sub>2</sub>) M-Xenes by screening several SAC metals. Their analysis showed that SAC = Y, Nb, Mo, and Tc are potential candidates for highACS Energy Letters http://pubs.acs.org/journal/aelccp Focus Review

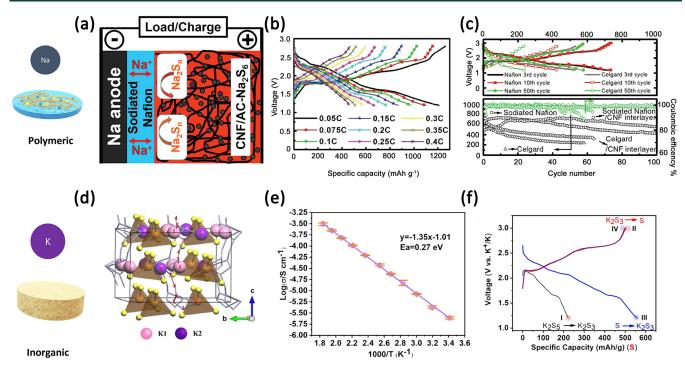


Figure 4. (a) Schematic representation of a Na-S cell using a Nafion/polymer-based electrolyte and (b, c) the corresponding electrochemical performance. [Adapted with permission from ref 100. Copyright 2015 Wiley.] (d) Pictorial scheme of the structure of a potassium superionic conductor and (e, f) its experimental validation as a solid-state ceramic electrolyte in K-S batteries. [Adapted with permission from ref 24. Copyright 2022 Wiley.]

performance cathodes, showing good adsorption energies for Al-PS and low reaction barriers (see Figure 3e). <sup>68</sup>

#### ■ TOWARDS A SUITABLE ELECTROLYTE FOR REVERSIBLE SULFUR ELECTROCHEMISTRY

As discussed in the previous sections and in the SI for Li-S cells, extensive efforts have been devoted to the design of positive electrode host matrices able to suppress the metal-PS species in the electrolyte through the addition of doped-carbon and polar materials with strong binding energies. Another approach to suppress metal-PS shuttling is the development of electrolytes able to suppress metal-PS dissolution based on tailored liquid solutions, polymer membranes, or inorganic ceramic ionic conductors. However, despite the good qualitative comprehension of the fundamental mechanism of PS dissolution, the fundamental thermodynamics and kinetics of this bundle of processes are still unknown. Particularly, the solubility of many PSs in many solvents is not known, partly due to the difficulty to isolate them, and their disproportionation and interconversion are only poorly outlined in the literature.

Overall, the key points to understand the behavior of PSs within the electrolyte are (i) the way PS intermediates interact with the solvent molecules and the metal-ion salt, (ii) the effect of salt addition on solvation structure and dynamics, and (iii) the effect of PS chain length on the structure and dynamics.

Contrary to Li-S batteries, in Na-S batteries long-chain PS dianions (n > 4) are thermally unstable and PS mainly exists as radical monoanions, small dianions, and ion pairs (n = 2 and 3). According to DFT calculations, the primary reduction product of  $S_8$  is the radical anion, which decomposes at the operating temperature of Na-S batteries exoergonically to  $S_2^-$  and  $S_3^-$  radicals together with the neutral species  $S_6$  and  $S_5$ , respectively. The  $S_8^-$  radical is predicted to disproportionate to  $S_8$  and  $S_8^{2-}$ , followed by the dissociation to two  $S_4^-$  radicals. By

recombination reactions, these species further interact and react. However, PS dianions larger than  $S_4^{2-}$  are thermally unstable at 320 °C, and smaller dianions as well as radical monoanions dominate in Na<sub>2</sub>S<sub>n</sub> (n = 2-5) melts instead. <sup>95</sup>

In line with the fundamental understanding of the role played by the liquid electrolyte in aprotic liquid metal—sulfur batteries, from the experimental point of view three major concepts of electrolytes have been developed—sparingly solvating electrolyte (SSE), moderating solvating electrolyte (MSE), and highly solvating electrolyte (HSE)—that can suppress and promote PS conversion. A compact review of the most relevant achievements to develop effective electrolytes for Li-S cells is given in the SI (section "Towards a suitable electrolyte for reversible Lisulfur electrochemistry").

Moving to Na-S cells, electrolytes are mainly designed closely matching those used in Li-S cells. Typical sodium salts used are NaClO<sub>4</sub>, NaCF<sub>3</sub>SO<sub>3</sub>, and NaPF<sub>6</sub>, while organic solvents are TEGDME, DOL/DME 1:1 mixture, and others glymes. As already discussed, the most relevant drawback of the use of liquid electrolytes with ethereal solvents is the high solubility of Na-PS. As a consequence, in these electrolytes, the electrochemical kinetics of sulfur is maximized as well as the impact of the shuttle effect of NaPS, with consequent poor reversibility. Similar to Li-S cells, also for Na-S, additives to the electrolytes have been proposed to mitigate Na-PS shuttling. In one case NaNO3 was investigated but did not have the prolonged and beneficial effect of LiNO3 in Li-S cells. 98 Ionic-liquid-based liquid electrolytes have also been proposed for Na-S cells and showed good performance and cycling stability, likely due to the poor Na-PS solubility in highly ionic media.9

Regarding hybrid configurations, gel polymer electrolytes have been investigated in different configurations, including NaCF<sub>3</sub>SO<sub>3</sub> and/or NaClO<sub>4</sub> dissolved in ether-based electrolyte and embedded in polyacrylonitrile nanofibers, poly(ethylene

oxide), poly(vinylidene difluoride), and Nafion membrane.  $^{100-102}$  These electrolyte configurations can achieve an ionic conductivity of  $10^{-4}$  or  $10^{-3}$  S cm $^{-1}$  at room temperature with an unavoidable loss in the overall Na-S cell performance. On the other hand, the shuttle effect and Na-PS solubility are strongly reduced.

Turning to solid-state-based electrolytes, polymer-based systems have been demonstrated in metal-S batteries beyond lithium; examples of the use of polymeric electrolytes for Na-S batteries are shown in Figure 4a—c. Nafion-based electrolytes apparently allow a good reversibility of the Na-S conversion reactions (see Figure 4b). Voltage profiles are remarkably altered compared to those with liquid electrolytes (see Figure 2c) as the conversion mechanism in solid electrolytes mitigates the formation of long-chain polysulfides, thus leading to improvements in the delivered capacity compared to that in liquid electrolytes (see Figure 4c).

Solid-state room-temperature Na-S cells have also been demonstrated using ceramic electrolytes; similarly to the case of polymeric electrolytes, suppression of the Na-PS solubility enhances the reversibility but the unavoidable small conductivity hinders good rate performance. 103-105 Overall the optimal configuration in solid-state electrolyte is obtained with a Na-salt with a low lattice energy and a polymer with high dielectric constant to improve its dissociation and the transport of solvated Na<sup>+</sup> cations; in this way Na<sup>+</sup> cations are poorly bound to counterions while polymers' polar groups weakly coordinate both anions and cations. Furthermore, the use of polymers offers advantages of flexibility, good resistance in electrode volume during cycling, shape modulation, and good interfacial contact. A major disadvantage is the low electronic conductivity at room temperature that requires increasing the operational temperature, at least 60 °C, or increasing the amorphous phase in the polymeric matrix. 103

Turning next to K-S electrochemistry, the research efforts still being at early stages, all the proposed liquid electrolyte concepts are still derived from the other Li-S and Na-S cell chemistries. 25,52,53,84

Very recently a solid-state electrolyte able to prevent K-dendrite formation has been proposed based on a W-doped  $K_3SbS_4$  superionic conductor (see Figure 4d–f). The high conductivity of  $1.4 \times 10^{-4}$  S cm<sup>-1</sup> at 40 °C, among the best reported in the state-of-the-art, and the advantage of solid-state electrolyte, blocking both K-dendrite growth and PS shuttle, demonstrated the possibility of good cycling performance. <sup>105</sup>

Differently from the alkali metal—sulfur cells, the traditional Grignard reagents and conventional magnesium ion electrolytes are nucleophilic and not compatible with sulfur; thus, their design cannot follow those reported for non-aqueous Mg-ion batteries. In this respect the major drawback to building a stable Mg-S cell lies in the difficult task of designing an appropriate electrolyte. The first rechargeable Mg-S cell was reported in 2011 with the design of a non-nucleophilic electrolyte, synthesized with AlCl<sub>3</sub> and hexamethyldisilazide magnesium chloride (HMDSMgCl). Other more recent non-nucleophilic Mg-electrolytes are still under development but in most cases are still facing the unsatisfactory reversibility of the Mg plating/stripping, and therefore their application to sulfur electrodes is premature.

In line with magnesium, also the Ca-S electrochemistry faces the lack of a reliable electrolyte for the Ca plating/stripping. A first reported example of Ca-S electrolyte involved dissolving  $Ca(ClO_4)_2$  salt in  $CH_3CN$  solvent. Despite delivering a good

capacity, the Ca-S cell suffered from the continuous growth of a passivation layer on the Ca surface, reducing the cycle life. This drawback has been partially addressed recently by Manthiram using a dual-cation electrolyte with lithium ions. They recently, new complex electrolytes have been demonstrated for the plating/stripping of calcium metal in aprotic media at room temperature; hopefully, new experimental validations of these formulations in Ca-S cells will soon appear in the relevant literature. Capacitation of the second capacitation of the second capacitation of the second capacitation of the second capacitation.

Similarities and differences make generalizations in metal—sulfur batteries highly inconsistent, thus suggesting the unavoidable need for extensive research exploration specific for each formulation.

In passing it is important to mention that the development of either Mg-S or Ca-S battery formulations requires tackling the facile tendency towards the formation of ionically nonconductive anodic passivation layers; this is a major factor that can restrict electrolyte selection and optimization for both systems.

Electrolytes are also a key challenge in Al-S batteries, as the electrolytes designed for Li and Na based on organic solvents are not suitable. A first example of an Al-S cell was reported in 2016 based on ionic-liquid electrolyte, i.e., 1-ethyl-3-methylimidazolium chloride ([EMI]Cl) and aluminum chloride (AlCl<sub>3</sub>), however with poor cycling performance. <sup>109</sup> Generally speaking, there is a relevant research activity towards the identification of novel electrolytes for Al-ion batteries. <sup>110</sup> It is likely that these innovative formulations will find applications in Al-S cells soon.

#### ■ METAL-SULFUR BATTERIES: A SUMMARY

The theoretical figures of the performance of metal—sulfur batteries are extraordinary and promise the possiblity to develop a variety of innovative battery chemistries, plausibly adapted to the requirements for different applications. However, besides the largely explored Li-S system, a remarkable lack of understanding hinders advancement and effective performance demonstration in all metal—sulfur systems. In fact, numerous similarities and differences make all generalizations in metal—sulfur batteries highly inconsistent, thus suggesting the unavoidable need for extensive research exploration specific for each formulation.

Overall, general concepts are still valid, and the most relevant challenges are similar:

- 1. the development of a composite electrode with high sulfur loading, optimized buffer volumes, and excellent electronic conductivity;
- 2. the limitation of metallic PSs in the electrolyte; and
- 3. the protection of the metal surface by a strong limitation of the shuttle effect.

Tuning the electrode meso-morphologies as well as the surface composition and moieties is a key strategy to simultaneously tackle all these challenges.

On the other hand, the impact of each of these open problems is different in the different metal—sulfur formulations, in particular due to the different thermodynamic landscape. In

fact, molecular polysulfide stability and solubility compete with the clusterization driving forces as well as with the thermodynamic stability of the crystalline polysulfide. All these thermodynamic features are unavoidably strongly altered by the use of different metal counterions, with different polarizability, size, and charge density. Therefore, the development of suitable innovative positive electrodes and electrolytes for metal-sulfur batteries beyond lithium is still based on random explorations or serendipity-driven intuition rather than a rational understating of the thermodynamic and kinetic fundamentals of these multinary systems. In particular a clear comparative study of the thermodynamics of reduction/ oxidation of multi-phase systems with different metal-sulfur compositions is missing, based either on purely macroscopic thermodynamic modeling or on microscopic ab initio methods. This lack of understanding is further weakened by the unavailability of reliable models available to mimic the dynamics and the reactivity of electrolyte/sulfur and metal/electrolyte interfaces in multi-phase systems like in any metal-sulfur battery. In this respect, wide and systematic computational and experimental research efforts are strongly needed to shed light on and rationalize the reactivity of the different metal-sulfur systems at the positive electrode side as well as in the electrolyte.

As a last point of discussion, it is important to underline that the success of these battery paradigms based on metal negative electrodes also requires a highly reversible metal plating/stripping process, in terms of almost unitary electrochemical and chemical yields as well as in terms of good preservation of the metal morphologies. In all metal—sulfur battery chemistries, this last topic is marginally studied in comparison to positive electrodes and electrolytes, as well as the analysis of formation cycles, gas release, thermal/electrical/mechanical abuse, and realistic cycle-life assessments. Thus, metal—sulfur batteries constitute an extraordinary research playground that ranges from fundamental science to applied innovations.

#### ASSOCIATED CONTENT

#### Supporting Information

The Supporting Information is available free of charge at https://pubs.acs.org/doi/10.1021/acsenergylett.2c02493.

Additional review sections: "Redox mechanism and key challenges in Li-S batteries", "Challenges for the development of a reliable positive electrode material in Li-sulfur batteries", and "Towards a suitable electrolyte for reversible Li-sulfur electrochemistry" (PDF)

#### AUTHOR INFORMATION

#### **Corresponding Authors**

Sergio Brutti — Dipartimento di Chimica, Università di Roma La Sapienza, 00185 Roma, Italy; Consiglio Nazionale delle Ricerche, Istituto dei Sistemi Complessi, 00185 Roma, Italy; GISEL-Centro di Riferimento Nazionale per i Sistemi di Accumulo Elettrochimico di Energia, INSTM, 50121 Firenze, Italy; orcid.org/0000-0001-8853-9710; Email: sergio.brutti@uniromal.it

Daniele Meggiolaro — Computational Laboratory for Hybrid/ Organic Photovoltaics (CLHYO), Istituto CNR di Scienze e Tecnologie Chimiche (SCITEC-CNR), 06123 Perugia, Italy; orcid.org/0000-0001-9717-133X;

Email: daniele.meggiolaro@cnr.it

Marco Agostini — Dipartimento di Chimica e Tecnologia del Farmaco, Università di Roma La Sapienza, 00185 Roma, Italy; Email: marco.agostini@uniroma1.it

Complete contact information is available at: https://pubs.acs.org/10.1021/acsenergylett.2c02493

#### **Notes**

The authors declare no competing financial interest.

#### **Biographies**

Daniele Meggiolaro received the Ph.D. in Chemistry at "La Sapienza" University of Rome (Italy) in 2015. Currently, he is a researcher at Consiglio Nazionale delle Ricerche (CNR-SCITEC) in Perugia (Italy). His research activity is focussed on the computational modeling of innovative materials for photovoltaics and energy storage, particularly perovskite solar cells and Li-ion batteries.

Marco Agostini received the Ph.D. in Materials Science at "La Sapienza" University of Rome (Italy) in 2014, working in the group of Prof. Bruno Scrosati. From 2016 to 2020 he worked at the Chalmers University of Technology, and since 2022 he is a tenure track researcher at the "La Sapienza" University of Rome (Italy).

Sergio Brutti received the Ph.D. in Chemical Science at "La Sapienza" University of Rome (Italy) in 2004, and in his early career he was mentored by Prof. Giovanni De Maria, Prof. Bruno Scrosati, Prof. Peter G. Bruce, and Prof. David G. Pettifor in Italy and in the UK. Since 2020 he is an Associate Professor of Physical Chemistry at "La Sapienza" University of Rome (Italy).

#### ACKNOWLEDGMENTS

This study was carried out within the MOST — Sustainable Mobility Center and received funding from the European Union Next-GenerationEU (PIANO NAZIONALE DI RIPRESA E RESILIENZA (PNRR) — MISSIONE 4 COMPONENTE 2, INVESTIMENTO 1.4 — D.D. 1033 17/06/2022, CN00000023). This manuscript reflects only the authors' views and opinions; neither the European Union nor the European Commission can be considered responsible for them. The Italian Government (Ministero per la Transizione Ecologica and Ministero per lo Sviluppo Economico) is also acknowledged for the financial support through the "Ricerca di Sistema Elettrico".

#### REFERENCES

- (1) Zhang, H.; Li, C.; Eshetu, G. G.; Laruelle, S.; Grugeon, S.; Zaghib, K.; Julien, C.; Mauger, A.; Guyomard, D.; Rojo, T.; Gisbert-Trejo, N.; Passerini, S.; Huang, X.; Zhou, Z.; Johansson, P.; Forsyth, M. From Solid-Solution Electrodes and the Rocking-Chair Concept to Today's Batteries. *Angew. Chem., Int. Ed.* **2020**, *59* (2), 534–538.
- (2) Johansson, P.; Rozier, P.; Palacín, M. R. Na-Ion Batteries State of the Art and Prospects. *Prospects For Li-ion Batteries And Emerging Energy Electrochemical Systems*; World Scientific Publishing Co. Pte. Ltd., 2018; Vol. 4, pp 161–235. DOI: 10.1142/9789813228146 0004
- (3) Huang, X.; Sun, J.; Wang, L.; Tong, X.; Dou, S. X.; Wang, Z. M. Advanced High-Performance Potassium—Chalcogen (S, Se, Te) Batteries. *Small* **2021**, *17* (6), 2004369.
- (4) Park, J.; Hwang, J. Y.; Kwak, W. J. Potassium-Oxygen Batteries: Significance, Challenges, and Prospects. *J. Phys. Chem. Lett.* **2020**, *11*, 7849–7856.
- (5) Rodríguez-Pérez, I. A.; Yuan, Y.; Bommier, C.; Wang, X.; Ma, L.; Leonard, D. P.; Lerner, M. M.; Carter, R. G.; Wu, T.; Greaney, P. A.; Lu, J.; Ji, X. Mg-Ion Battery Electrode: An Organic Solid's Herringbone Structure Squeezed upon Mg-Ion Insertion. *J. Am. Chem. Soc.* **2017**, *139* (37), 13031–13037.

- (6) Lipson, A. L.; Pan, B.; Lapidus, S. H.; Liao, C.; Vaughey, J. T.; Ingram, B. J. Rechargeable Ca-Ion Batteries: A New Energy Storage System. *Chem. Mater.* **2015**, *27* (24), 8442–8447.
- (7) Klimpel, M.; Kovalenko, M. V.; Kravchyk, K. V. Advances and Challenges of Aluminum-Sulfur Batteries. *Commun. Chem.* **2022**, 5 (1), 77.
- (8) Magaino, S.; Soga, M.; Sobue, K.; Kawaguchi, A.; Miyazaki, H.; Sasaki, Y. Deposition and Dissolution Mechanism of Lithium on Aluminum Substrate. *Electrochemistry* **1999**, *67* (9), 903–911.
- (9) Xu, C.; Chen, Y.; Shi, S.; Li, J.; Kang, F.; Su, D. Secondary Batteries with Multivalent Ions for Energy Storage. Sci. Rep. 2015, 5, 14120.
- (10) Ponrouch, A.; Bitenc, J.; Dominko, R.; Lindahl, N.; Johansson, P.; Palacin, M.R. Multivalent Rechargeable Batteries. *Energy Storage Mater.* **2019**, 20 (April), 253–262.
- (11) Tikekar, M. D.; Choudhury, S.; Tu, Z.; Archer, L. A. Design Principles for Electrolytes and Interfaces for Stable Lithium-Metal Batteries. *Nat. Energy* **2016**, *1*, 16114.
- (12) Shen, X.; Liu, H.; Cheng, X.-B.; Yan, C.; Huang, J.-Q. Beyond Lithium Ion Batteries: Higher Energy Density Battery Systems Based on Lithium Metal Anodes. *Energy Storage Mater.* **2018**, *12*, 161–175.
- (13) Mahne, N.; Fontaine, O.; Ottakam Thotiyl, M.; Wilkening, M.; Freunberger, S. Mechanism and Performance of Lithium-Oxygen Batteries a Perspective. *Chem. Sci.* **2017**, *8*, 6716–6729.
- (14) Grande, L.; Paillard, E.; Hassoun, J.; Park, J.-B.; Lee, Y.-J.; Sun, Y.-K.; Passerini, S.; Scrosati, B. The Lithium/Air Battery: Still an Emerging System or a Practical Reality? *Adv. Mater.* **2015**, *27* (5), 784–800.
- (15) Bi, X.; Wang, R.; Amine, K.; Lu, J. A Critical Review on Superoxide-Based Sodium—Oxygen Batteries. *Small Methods* **2019**, 3 (4), 1800247.
- (16) Ferro, P.; Bonollo, F. Materials Selection in a Critical Raw Materials Perspective. *Mater. Des.* **2019**, *177*, 107848.
- (17) Burke, M. J.; Stephens, J. C. Political Power and Renewable Energy Futures: A Critical Review. *Energy Res. Soc. Sci.* **2018**, *35*, 78–93.
- (18) European Commission. Methodology for Establishing the EU List of Critical Raw Materials. Publications Office of the European Union, 2017.
- (19) Zhao, M.; Li, B.-Q.; Zhang, X.-Q.; Huang, J.-Q.; Zhang, Q. A Perspective toward Practical Lithium-Sulfur Batteries. ACS Cent. Sci. 2020, 6 (7), 1095–1104.
- (20) Bruce, P. G.; Freunberger, S.; Hardwick, L. J.; Tarascon, J.-M. Li- $O_2$  and Li-S Batteries with High Energy Storage. *Nat. Mater.* **2012**, *11* (1), 19–29.
- (21) Drvarič Talian, S.; Kapun, G.; Moškon, J.; Vizintin, A.; Randon-Vitanova, A.; Dominko, R.; Gaberšček, M. Which Process Limits the Operation of a Li-S System? *Chem. Mater.* **2019**, *31*, 9012.
- (22) Lei, Y.; Wu, C.; Lu, X.; Hua, W.; Li, S.; Liang, Y.; Liu, H.; Lai, W.-H.; Gu, Q.; Cai, X.; Wang, G.; Dou, S.-X. Streamline Sulfur Redox Reactions to Achieve Efficient Room-Temperature Sodium—Sulfur Batteries. *Angew. Chem., Int. Ed.* **2022**, *61* (16), e202200384.
- (23) Wang, Y.; Huang, X. L.; Liu, H.; Qiu, W.; Feng, C.; Li, C.; Zhang, S.; Liu, H. K.; Dou, S. X.; Wang, Z. M. Nanostructure Engineering Strategies of Cathode Materials for Room-Temperature Na-S Batteries. *ACS Nano* **2022**, *16* (4), 5103–5130.
- (24) Shao, J.; Zheng, J.; Qin, L.; Zhang, S.; Ren, Y.; Wu, Y. K<sub>3</sub>SbS<sub>4</sub> as a Potassium Superionic Conductor with Low Activation Energy for K-S Batteries. *Angew. Chem., Int. Ed.* **2022**, *61* (20), e202200606.
- (25) Vijaya Kumar Saroja, A. P.; Xu, Y. Carbon Materials for Na-S and K-S Batteries. *Matter* **2022**, 5 (3), 808–836.
- (26) Li, Z.; Vinayan, B. P.; Diemant, T.; Behm, R. J.; Fichtner, M.; Zhao-Karger, Z. Rechargeable Calcium—Sulfur Batteries Enabled by an Efficient Borate-Based Electrolyte. *Small* **2020**, *16* (39), 2001806.
- (27) Wei, C.; Tan, L.; Zhang, Y.; Xi, B.; Xiong, S.; Feng, J.; Qian, Y. Highly Reversible Mg Metal Anodes Enabled by Interfacial Liquid Metal Engineering for High-Energy Mg-S Batteries. *Energy Storage Mater.* **2022**, *48*, 447–457.
- (28) Lee, M.; Jeong, M.; Nam, Y. S.; Moon, J.; Lee, M.; Lim, H.-D.; Byun, D.; Yim, T.; Oh, S. H. Nitrogen-Doped Graphitic Mesoporous

- Carbon Materials as Effective Sulfur Imbibition Hosts for Magnesium-Sulfur Batteries. *J. Power Sources* **2022**, *535*, 231471.
- (29) Scafuri, A.; Berthelot, R.; Pirnat, K.; Vizintin, A.; Bitenc, J.; Aquilanti, G.; Foix, D.; Dedryvere, R.; Arcon, I.; Dominko, R.; Stievano, L. Spectroscopic Insights into the Electrochemical Mechanism of Rechargeable Calcium/Sulfur Batteries. *Chem. Mater.* **2020**, 32 (19), 8266–8275.
- (30) Appiah, W. A.; Li, H.; Lampkin, J.; García-Lastra, J. M. Towards Understanding Aluminum Sulfur Batteries with Imidazolium-Based Electrolytes: A Phenomenological Model. *J. Power Sources* **2022**, *529*, 231254.
- (31) Dörfler, S.; Althues, H.; Härtel, P.; Abendroth, T.; Schumm, B.; Kaskel, S. Challenges and Key Parameters of Lithium-Sulfur Batteries on Pouch Cell Level. *Joule* **2020**, *4* (3), 539–554.
- (32) Leonet, O.; Doñoro, Á.; Fernández-Barquín, A.; Kvasha, A.; Urdampilleta, I.; Blázquez, J. A. Understanding of Crucial Factors for Improving the Energy Density of Lithium-Sulfur Pouch Cells. *Front. Chem.* **2022**, *10*, 888750.
- (33) Merck | Italy | Life Science Products & Service Solutions. https://www.sigmaaldrich.com/IT/en?gclid=CjwKCAjw6fyXBhBgEiwAhhiZssCBrVwnsVJ3FDG7KpJD9i8OIjQj9cigaK7maRVV2kW9Mtc8zLEvcRoCwfcQAvD\_BwE (accessed 2022-08-19).
- (34) Waluś, S.; Offer, G.; Hunt, I.; Patel, Y.; Stockley, T.; Williams, J.; Purkayastha, R. Volumetric Expansion of Lithium-Sulfur Cell during Operation Fundamental Insight into Applicable Characteristics. *Energy Storage Mater.* **2018**, *10*, 233–245.
- (35) Wang, D. W.; Zeng, Q.; Zhou, G.; Yin, L.; Li, F.; Cheng, H. M.; Gentle, I. R.; Lu, G. Q. M. Carbon–Sulfur Composites for Li-S Batteries: Status and Prospects. *J. Mater. Chem. A Mater.* **2013**, *1* (33), 9382–9394.
- (36) Pope, M. A.; Aksay, I. A. Structural Design of Cathodes for Li-S Batteries. *Adv. Energy Mater.* **2015**, *5* (16), 1500124.
- (37) See, K. A.; Gerbec, J. A.; Jun, Y.-S.; Wudl, F.; Stucky, G. D.; Seshadri, R. A High Capacity Calcium Primary Cell Based on the Ca-S System. *Adv. Energy Mater.* **2013**, 3 (8), 1056–1061.
- (38) Yu, X.; Boyer, M. J.; Hwang, G. S.; Manthiram, A. Room-Temperature Aluminum-Sulfur Batteries with a Lithium-Ion-Mediated Ionic Liquid Electrolyte. *Chem* **2018**, *4* (3), 586–598.
- (39) Zhou, G.; Zhao, S.; Wang, T.; Yang, S.-Z.; Johannessen, B.; Chen, H.; Liu, C.; Ye, Y.; Wu, Y.; Peng, Y.; Liu, C.; Jiang, S. P.; Zhang, Q.; Cui, Y. Theoretical Calculation Guided Design of Single-Atom Catalysts toward Fast Kinetic and Long-Life Li-S Batteries. *Nano Lett.* **2020**, *20* (2), 1252–1261.
- (40) Yu, X.; Manthiram, A. A Class of Polysulfide Catholytes for Lithium–Sulfur Batteries: Energy Density, Cyclability, and Voltage Enhancement. *Phys. Chem. Chem. Phys.* **2015**, *17* (3), 2127–2136.
- (41) Fan, L.; Ma, R.; Yang, Y.; Chen, S.; Lu, B. Covalent Sulfur for Advanced Room Temperature Sodium-Sulfur Batteries. *Nano Energy* **2016**, *28*, 304–310.
- (42) Yu, X.; Manthiram, A. A Reversible Nonaqueous Room-Temperature Potassium-Sulfur Chemistry for Electrochemical Energy Storage. *Energy Storage Mater.* **2018**, *15*, 368–373.
- (43) Yu, X.; Manthiram, A. Performance Enhancement and Mechanistic Studies of Magnesium-Sulfur Cells with an Advanced Cathode Structure. ACS Energy Lett. 2016, 1 (2), 431–437.
- (44) Guo, Y.; Jin, H.; Qi, Z.; Hu, Z.; Ji, H.; Wan, L.-J. Carbonized-MOF as a Sulfur Host for Aluminum—Sulfur Batteries with Enhanced Capacity and Cycling Life. *Adv. Funct Mater.* **2019**, 29 (7), 1807676.
- (45) Zou, Q.; Liang, Z.; Du, G.-Y.; Liu, C.-Y.; Li, E. Y.; Lu, Y.-C. Cation-Directed Selective Polysulfide Stabilization in Alkali Metal-Sulfur Batteries. *J. Am. Chem. Soc.* **2018**, *140* (34), 10740–10748.
- (46) Pang, Q.; Kundu, D.; Cuisinier, M.; Nazar, L. F. Surface-Enhanced Redox Chemistry of Polysulphides on a Metallic and Polar Host for Lithium-Sulphur Batteries. *Nat. Commun.* **2014**, *5*, 4759.
- (47) Bieker, G.; Wellmann, J.; Kolek, M.; Jalkanen, K.; Winter, M.; Bieker, P. Influence of Cations in Lithium and Magnesium Polysulphide Solutions: Dependence of the Solvent Chemistry. *Phys. Chem. Chem. Phys.* **2017**, *19* (18), 11152–11162.

- (48) Gao, T.; Li, X.; Wang, X.; Hu, J.; Han, F.; Fan, X.; Suo, L.; Pearse, A. J; Lee, S. B.; Rubloff, G. W.; Gaskell, K. J; Noked, M.; Wang, C. A Rechargeable Al-S Battery with an Ionic-Liquid Electrolyte. *Angew. Chem., Int. Ed.* **2016**, *55* (34), 9898–9901.
- (49) Robba, A.; Vizintin, A.; Bitenc, J.; Mali, G.; Arčon, I.; Kavčič, M.; Žitnik, M.; Bučar, K.; Aquilanti, G.; Martineau-Corcos, C.; Randon-Vitanova, A.; Dominko, R. Mechanistic Study of Magnesium-Sulfur Batteries. *Chem. Mater.* **2017**, *29* (21), 9555–9564.
- (50) Lu, Y.; Wang, C.; Liu, Q.; Li, X.; Zhao, X.; Guo, Z. Progress and Perspective on Rechargeable Magnesium—Sulfur Batteries. *Small Methods* **2021**, *5* (5), 2001303.
- (51) Yuan, X.; Zhu, B.; Feng, J.; Wang, C.; Cai, X.; Qiao, K.; Qin, R. Electrochemical Insights, Developing Strategies, and Perspectives toward Advanced Potassium—Sulfur Batteries. *Small* **2020**, *16* (42), 2003386
- (52) Wang, L.; Bao, J.; Liu, Q.; Sun, C.-F. Concentrated Electrolytes Unlock the Full Energy Potential of Potassium-Sulfur Battery Chemistry. *Energy Storage Mater.* **2019**, *18*, 470–475.
- (53) Hwang, J.-Y.; Kim, H. M.; Yoon, C. S.; Sun, Y.-K. Toward High-Safety Potassium-Sulfur Batteries Using a Potassium Polysulfide Catholyte and Metal-Free Anode. *ACS Energy Lett.* **2018**, 3 (3), 540–541.
- (54) Ryu, H.; Kim, T.; Kim, K.; Ahn, J.-H.; Nam, T.; Wang, G.; Ahn, H.-J. Discharge Reaction Mechanism of Room-Temperature Sodium-Sulfur Battery with Tetra Ethylene Glycol Dimethyl Ether Liquid Electrolyte. *J. Power Sources* **2011**, *196* (11), 5186–5190.
- (55) Yu, X.; Boyer, M. J.; Hwang, G. S.; Manthiram, A. Toward a Reversible Calcium-Sulfur Battery with a Lithium-Ion Mediation Approach. *Adv. Energy Mater.* **2019**, *9* (14), 1803794.
- (56) Bian, Y.; Li, Y.; Yu, Z.; Chen, H.; Du, K.; Qiu, C.; Zhang, G.; Lv, Z.; Lin, M.-C. Using an AlCl <sub>3</sub> /Urea Ionic Liquid Analog Electrolyte for Improving the Lifetime of Aluminum-Sulfur Batteries Using an AlCl <sub>3</sub> /Urea Ionic Liquid Analog Electrolyte for Improving the Lifetime of Aluminum-Sulfur Batteries. *ChemElectroChem* **2018**, *5* (23), 3607–3611.
- (57) Lu, X.; Bowden, M. E.; Sprenkle, V. L.; Liu, J. A Low Cost, High Energy Density, and Long Cycle Life Potassium-Sulfur Battery for Grid-Scale Energy Storage. *Adv. Mater.* **2015**, *27* (39), 5915–5922.
- (58) Wu, T.; Jing, M.; Yang, L.; Zou, G.; Hou, H.; Zhang, Y.; Zhang, Y.; Cao, X.; Ji, X. Controllable Chain-Length for Covalent Sulfur—Carbon Materials Enabling Stable and High-Capacity Sodium Storage. *Adv. Energy Mater.* **2019**, *9* (9), 1803478.
- (59) Zhao-Karger, Z.; Zhao, X.; Wang, D.; Diemant, T.; Behm, R. J.; Fichtner, M. Performance Improvement of Magnesium Sulfur Batteries with Modified Non-Nucleophilic Electrolytes. *Adv. Energy Mater.* **2015**, 5 (3), 1401155.
- (60) Scafuri, A.; Berthelot, R.; Pirnat, K.; Vizintin, A.; Bitenc, J.; Aquilanti, G.; Foix, D.; Dedryvere, R.; Arcon, I.; Dominko, R.; Stievano, L. Spectroscopic Insights into the Electrochemical Mechanism of Rechargeable Calcium/Sulfur Batteries. *Chem. Mater.* **2020**, 32 (19), 8266–8275.
- (61) Nahian, M. S.; Jayan, R.; Islam, M. M. Atomic-Scale Insights into Comparative Mechanisms and Kinetics of Na-S and Li-S Batteries. *ACS Catal.* **2022**, *12*, 7664–7676.
- (62) Xu, Y.; Ye, Y.; Zhao, S.; Feng, J.; Li, J.; Chen, H.; Yang, A.; Shi, F.; Jia, L.; Wu, Y.; Guo, J.; Zhang, Y.; et al. In Situ X-Ray Absorption Spectroscopic Investigation of the Capacity Degradation Mechanism in Mg/S Batteries. *Nano Lett.* **2019**, *19* (5), 2928–2934.
- (63) Bhauriyal, P.; Das, S.; Pathak, B. Theoretical Insights into the Charge and Discharge Processes in Aluminum-Sulfur Batteries. *J. Phys. Chem. C* **2020**, 124 (21), 11317–11324.
- (64) Jayan, R.; Islam, M. M. Single-Atom Catalysts for Improved Cathode Performance in Na-S Batteries: A Density Functional Theory (DFT) Study. *J. Phys. Chem. C* **2021**, *125* (8), 4458–4467.
- (65) Zhang, B.-W.; Sheng, T.; Wang, Y.-X.; Chou, S.; Davey, K.; Dou, S.-X.; Qiao, S.-Z. Long-Life Room-Temperature Sodium-Sulfur Batteries by Virtue of Transition-Metal-Nanocluster-Sulfur Interactions. *Angew. Chem., Int. Ed.* **2019**, *58* (5), 1484–1488.

- (66) Ye, C.; Shan, J.; Chao, D.; Liang, P.; Jiao, Y.; Hao, J.; Gu, Q.; Davey, K.; Wang, H.; Qiao, S.-Z. Catalytic Oxidation of K<sub>2</sub>S via Atomic Co and Pyridinic N Synergy in Potassium–Sulfur Batteries. *J. Am. Chem. Soc.* **2021**, *143* (41), 16902–16907.
- (67) Ai, Y.; Wu, S.-C.; Zhang, F.; Zhang, X.; Li, R.; Lan, Y.; Cai, L.; Wang, W. Bifunctional TiN@N-Doped-Graphene Catalyst Based High Sulfur Content Cathode for Reversible Aluminum-Sulfur Batteries. *Energy Storage Mater.* **2022**, *48*, 297–305.
- (68) Wang, Z.; Zheng, X.; Chen, A.; Han, Y.; Wei, L.; Li, J. Unraveling the Anchoring Effect of MXene-Supported Single Atoms as Cathodes for Aluminum-Sulfur Batteries. ACS Mater. Lett. 2022, 4 (8), 1436—1445.
- (69) Zheng, J.; Tian, J.; Wu, D.; Gu, M.; Xu, W.; Wang, C.; Gao, F.; Engelhard, M. H.; Zhang, J.-G.; Liu, J.; Xiao, J. Lewis Acid-Base Interactions between Polysulfides and Metal Organic Framework in Lithium Sulfur Batteries. *Nano Lett.* **2014**, *14* (5), 2345–2352.
- (70) Wang, Z.; Wang, B.; Yang, Y.; Cui, Y.; Wang, Z.; Chen, B.; Qian, G. Mixed-Metal-Organic Framework with Effective Lewis Acidic Sites for Sulfur Confinement in High-Performance Lithium-Sulfur Batteries. ACS Appl. Mater. Interfaces 2015, 7 (37), 20999–21004.
- (71) Yoo, J.; Cho, S.-J.; Jung, G. Y.; Kim, S. H.; Choi, K.-H.; Kim, J.-H.; Lee, C. K.; Kwak, S. K.; Lee, S.-Y. COF-Net on CNT-Net as a Molecularly Designed, Hierarchical Porous Chemical Trap for Polysulfides in Lithium-Sulfur Batteries. *Nano Lett.* **2016**, *16* (5), 3292–3300.
- (72) Liu, D.; Li, Z.; Li, X.; Cheng, Z.; Yuan, L.; Huang, Y. Recent Advances in Cathode Materials for Room-Temperature Sodium—Sulfur Batteries. *ChemPhysChem* **2019**, *20* (23), 3164–3176.
- (73) Xin, S.; Yin, Y.-X.; Guo, Y.-G.; Wan, L.-J. A High-Energy Room-Temperature Sodium-Sulfur Battery. *Adv. Mater.* **2014**, *26* (8), 1261–1265
- (74) Wang, Y.-X.; Yang, J.; Lai, W.; Chou, S.-L.; Gu, Q.-F.; Liu, H. K.; Zhao, D.; Dou, S. X. Achieving High-Performance Room-Temperature Sodium-Sulfur Batteries With S@Interconnected Mesoporous Carbon Hollow Nanospheres. *J. Am. Chem. Soc.* **2016**, *138* (51), 16576–16579.
- (75) Guo, B.; Du, W.; Yang, T.; Deng, J.; Liu, D.; Qi, Y.; Jiang, J.; Bao, S.-J.; Xu, M. Nickel Hollow Spheres Concatenated by Nitrogen-Doped Carbon Fibers for Enhancing Electrochemical Kinetics of Sodium—Sulfur Batteries. *Adv. Sci.* **2020**, *7* (4), 1902617.
- (76) Chen, Y.-M.; Liang, W.; Li, S.; Zou, F.; Bhaway, S. M.; Qiang, Z.; Gao, M.; Vogt, B. D.; Zhu, Y. A Nitrogen Doped Carbonized Metal-Organic Framework for High Stability Room Temperature Sodium-Sulfur Batteries. J. Mater. Chem. A Mater. 2016, 4 (32), 12471–12478.
- (77) Huang, Z.; Song, B.; Zhang, H.; Feng, F.; Zhang, W.; Lu, K.; Chen, Q. High-Capacity and Stable Sodium-Sulfur Battery Enabled by Confined Electrocatalytic Polysulfides Full Conversion. *Adv. Funct. Mater.* **2021**, *31* (17), 2100666.
- (78) Wang, Y.; Lai, Y.; Chu, J.; Yan, Z.; Wang, Y.-X.; Chou, S.-L.; Liu, H.-K.; Dou, S. X.; Ai, X.; Yang, H.; Yang, H.; Cao, Y. Tunable Electrocatalytic Behavior of Sodiated MoS<sub>2</sub> Active Sites toward Efficient Sulfur Redox Reactions in Room-Temperature Na—S Batteries. *Adv. Mater.* **2021**, *33* (16), 2100229.
- (79) Kaewmaraya, T.; Hussain, T.; Umer, R.; Hu, Z.; Zhao, X. S. Efficient suppression of the shuttle effect in Na–S batteries with an As<sub>2</sub>S<sub>3</sub> anchoring monolayer. *Phys. Chem. Chem. Phys.* **2020**, 22 (46), 27300–27307.
- (80) Jayan, R.; Islam, M. M. Mechanistic Insights into Interactions of Polysulfides at VS<sub>2</sub> Interfaces in Na–S Batteries: A DFT Study. ACS Appl. Mater. Interfaces 2021, 13 (30), 35848–35855.
- (81) Aslam, M. K.; Hussain, T.; Tabassum, H.; Wei, Z.; Tang, W.; Li, S.; Bao, S.-J.; Zhao, X. S.; Xu, M. Sulfur encapsulation into yolk-shell Fe<sub>2</sub>N@nitrogen doped carbon for ambient-temperature sodium-sulfur battery cathode. *Chem. Eng. J.* **2022**, *429*, 132389.
- (82) Nahian, M. S.; Jayan, R.; Kaewmaraya, T.; Hussain, T.; Islam, M. M. Elucidating Synergistic Mechanisms of Adsorption and Electrocatalysis of Polysulfides on Double-Transition Metal MXenes for Na-S Batteries. ACS Appl. Mater. Interfaces 2022, 14 (8), 10298–10307.

- (83) Zhao, Q.; Hu, Y.; Zhang, K.; Chen, J. Potassium-Sulfur Batteries: A New Member of Room-Temperature Rechargeable Metal-Sulfur Batteries. Inorg. Chem. 2014, 53 (17), 9000-9005.
- (84) Liu, Y.; Wang, W.; Wang, J.; Zhang, Y.; Zhu, Y.; Chen, Y.; Fu, L.; Wu, Y. Sulfur Nanocomposite as a Positive Electrode Material for Rechargeable Potassium-Sulfur Batteries. Chem. Commun. 2018, 54 (18), 2288-2291.
- (85) Ma, S.; Zuo, P.; Zhang, H.; Yu, Z.; Cui, C.; He, M.; Yin, G. Iodine-Doped Sulfurized Polyacrylonitrile with Enhanced Electrochemical Performance for Room-Temperature Sodium/Potassium Sulfur Batteries. Chem. Commun. 2019, 55 (36), 5267-5270.
- (86) Yu, X.; Manthiram, A. Sodium-Sulfur Batteries with a Polymer-Coated NASICON-Type Sodium-Ion Solid Electrolyte. Matter 2019, 1 (2), 439-451.
- (87) Pai, R.; Natu, V.; Sokol, M.; Carey, M.; Greszler, T.; Barsoum, M. W.; Kalra, V. Sulfur Confined MXene Hosts Enabling the Use of Carbonate-Based Electrolytes in Alkali Metal (Li/Na/K)-Sulfur Batteries. Mater. Today Energy 2022, 27, 101000.
- (88) Gao, T.; Noked, M.; Pearse, A. J; Gillette, E.; Fan, X.; Zhu, Y.; Luo, C.; Suo, L.; Schroeder, M. A; Xu, K.; Lee, S. B.; Rubloff, G. W.; Wang, C. Enhancing the Reversibility of Mg/S Battery Chemistry through Li<sup>+</sup> Mediation. J. Am. Chem. Soc. 2015, 137 (38), 12388-12393.
- (89) Zhou, X.; Tian, J.; Hu, J.; Li, C. High Rate Magnesium-Sulfur Battery with Improved Cyclability Based on Metal-Organic Framework Derivative Carbon Host. Adv. Mater. 2018, 30 (7), 1704166.
- (90) Kim, H. S.; Arthur, T. S.; Allred, G. D.; Zajicek, J.; Newman, J. G.; Rodnyansky, A. E.; Oliver, A. G.; Boggess, W. C.; Muldoon, J. Structure and Compatibility of a Magnesium Electrolyte with a Sulphur Cathode. Nat. Commun. 2011, 2 (1), 427.
- (91) Vinayan, B. P.; Zhao-Karger, Z.; Diemant, T.; Chakravadhanula, V. S. K.; Schwarzburger, N. I.; Cambaz, M. A.; Behm, R. J.; Kübel, C.; Fichtner, M. Performance Study of Magnesium-Sulfur Battery Using a Graphene Based Sulfur Composite Cathode Electrode and a Non-Nucleophilic Mg Electrolyte. Nanoscale 2016, 8 (6), 3296-3306.
- (92) Zhao, Q.; Wang, R.; Zhang, Y.; Huang, G.; Jiang, B.; Xu, C.; Pan, F. The design of Co<sub>3</sub>S<sub>4</sub>@MXene heterostructure as sulfur host to promote the electrochemical kinetics for reversible magnesium-sulfur batteries. J. Magnesium Alloys 2021, 9 (1), 78-89.
- (93) Xu, H.; Zhu, D.; Zhu, W.; Sun, F.; Zou, J.; Laine, R. M.; Ding, W. Rational Design of High Concentration Electrolytes and MXene-Based Sulfur Host Materials toward High-Performance Magnesium Sulfur Batteries. Chem. Eng. J. 2022, 428, 131031.
- (94) Shi, L.; Zeng, F.; Cheng, X.; Lam, K. H.; Wang, W.; Wang, A.; Jin, Z.; Wu, F.; Yang, Y. Enhanced Performance of Lithium-Sulfur Batteries with High Sulfur Loading Utilizing Ion Selective MWCNT/SPANI Modified Separator. Chem. Eng. J. 2018, 334, 305-312.
- (95) Steudel, R.; Steudel, Y. Polysulfide Chemistry in Sodium-Sulfur Batteries and Related Systems - A Computational Study by G3X(MP2) and PCM Calculations. Chem.—Eur. J. 2013, 19 (9), 3162-3176.
- (96) Gupta, A.; Bhargav, A.; Manthiram, A. Highly Solvating Electrolytes for Lithium-Sulfur Batteries. Adv. Energy Mater. 2019, 9 (6), 1803096.
- (97) Yu, X.; Manthiram, A. Na<sub>2</sub>S-Carbon Nanotube Fabric Electrodes for Room-Temperature Sodium-Sulfur Batteries. Chem.—Eur. J. 2015, 21 (11), 4233–4237.
- (98) Yu, X.; Manthiram, A. Capacity Enhancement and Discharge Mechanisms of Room-Temperature Sodium-Sulfur Batteries. Chem-ElectroChem 2014, 1 (8), 1275-1280.
- (99) Kumar, D.; Kanchan, D. K. Dielectric and Electrochemical Studies on Carbonate Free Na-Ion Conducting Electrolytes for Sodium-Sulfur Batteries. J. Energy Storage 2019, 22, 44-49.
- (100) Yu, X.; Manthiram, A. Ambient-Temperature Sodium-Sulfur Batteries with a Sodiated Nafion Membrane and a Carbon Nanofiber-Activated Carbon Composite Electrode. Adv. Energy Mater. 2015, 5 (12), 1500350.
- (101) Park, C.-W.; Ryu, H.-S.; Kim, K.-W.; Ahn, J.-H.; Lee, J.-Y.; Ahn, H.-J. Discharge Properties of All-Solid Sodium-Sulfur Battery Using

- Poly (Ethylene Oxide) Electrolyte. J. Power Sources 2007, 165 (1), 450-454.
- (102) Lim, D.-H.; Agostini, M.; Ahn, J.-H.; Matic, A. An Electrospun Nanofiber Membrane as Gel-Based Electrolyte for Room-Temperature Sodium-Sulfur Batteries. Energy Technology 2018, 6 (7), 1214-1219. (103) Zhang, J.; Huang, X.; Wei, H.; Fu, J.; Huang, Y.; Tang, X. Enhanced Electrochemical Properties of Polyethylene Oxide-Based Composite Solid Polymer Electrolytes with Porous Inorganic-Organic Hybrid Polyphosphazene Nanotubes as Fillers. J. Solid State Electrochem. 2012, 16 (1), 101-107.
- (104) Wan, H.; Cai, L.; Yao, Y.; Weng, W.; Feng, Y.; Mwizerwa, J. P.; Liu, G.; Yu, Y.; Yao, X. Self-Formed Electronic/Ionic Conductive Fe<sub>3</sub>S<sub>4</sub>@0.9Na<sub>3</sub>SbS<sub>4</sub>·0.1NaI Composite for High-Performance Room-Temperature All-Solid-State Sodium-Sulfur Battery. Small 2020, 16 (34), 2001574.
- (105) Nagata, H.; Chikusa, Y. An All-Solid-State Sodium-Sulfur Battery Operating at Room Temperature Using a High-Sulfur-Content Positive Composite Electrode. Chem. Lett. 2014, 43 (8), 1333-1334.
- (106) Zhao-Karger, Z.; Liu, R.; Dai, W.; Li, Z.; Diemant, T.; Vinayan, B. P.; Bonatto Minella, C.; Yu, X.; Manthiram, A.; Behm, R. J.; Ruben, M.; Fichtner, M. Highly Reversible Magnesium-Sulfur Batteries with Efficient and Practical Mg[B(Hfip)<sub>4</sub>]<sub>2</sub> Electrolyte. ACS Energy Lett. 2018, 3 (8), 2005-2013.
- (107) KüPers, V.; Dohmann, J. F.; Bieker, P.; Winter, M.; Placke, T.; Kolek, M. Opportunities and Limitations of Ionic Liquid- and Organic Carbonate Solvent-Based Electrolytes for Mg-Ion-Based Dual-Ion Batteries. ChemSusChem 2021, 14 (20), 4480-4498.
- (108) Kisu, K.; Kim, S.; Shinohara, T.; Zhao, K.; Zuttel, A.; Orimo, S.i. Monocarborane Cluster as a Stable Fluorine-Free Calcium Battery Electrolyte. Sci. Rep. 2021, 11 (1), 7563.
- (109) Cohn, G.; Ma, L.; Archer, L. A. A Novel Non-Aqueous Aluminum Sulfur Battery. J. Power Sources 2015, 283, 416-422.
- (110) Kravchyk, K. V.; Kovalenko, M. V. The Pitfalls in Nonaqueous Electrochemistry of Al-Ion and Al Dual-Ion Batteries. Adv. Energy Mater. 2020, 10 (45), 2002151.

### **Ⅲ** Recommended by ACS

#### Weak Solvent-Solvent Interaction Enables High Stability of **Battery Electrolyte**

Yuqi Wang, Jun Ming, et al.

FERRIJARY 17 2023

ACS ENERGY LETTERS

READ 2

#### Reversible Cl<sub>2</sub>/Cl- Redox for Low-Temperature Aqueous **Batteries**

Yiming Sui, Xiulei Ji, et al.

JANUARY 17, 2023

ACS ENERGY LETTERS

READ **C** 

#### Organic Hydronium-Ion Battery with Ultralong Life

Yanrong Wang, Yonggang Wang, et al.

FEBRUARY 13, 2023

ACS ENERGY LETTERS

READ **C** 

#### Nanotwinned Copper Foil for "Zero Excess" Lithium-Metal **Batteries**

Chun-Cheng Lin, Dominic Bresser, et al.

FEBRUARY 07, 2023

ACS APPLIED ENERGY MATERIALS

READ **'** 

Get More Suggestions >