Search for Majoron-like particles with CUPID-0

O. Azzolini, ¹ J. W. Beeman, ² F. Bellini, ^{3,4} M. Beretta, ^{5,6,*} M. Biassoni, ⁶ C. Brofferio, ^{5,6} C. Bucci, ⁷ S. Capelli, ^{5,6} V. Caracciolo, ^{7,†} L. Cardani, ⁴ P. Carniti, ^{5,6} N. Casali, ⁴ E. Celi, ^{8,7} D. Chiesa, ^{5,6} M. Clemenza, ^{5,6} I. Colantoni, ^{4,9} O. Cremonesi, ⁶ A. Cruciani, ⁴ A. D'Addabbo, ⁷ I. Dafinei, ⁴ S. Di Domizio, ^{10,11} V. Dompè, ^{3,4} G. Fantini, ^{3,4} F. Ferroni, ^{4,8} L. Gironi, ^{5,6} A. Giuliani, ¹² P. Gorla, ⁷ C. Gotti, ⁶ G. Keppel, ¹ J. Kotila, ^{13,14,15} M. Martinez, ^{3,4,‡} S. Nagorny, ^{7,8} M. Nastasi, ^{5,6} S. Nisi, ⁷ C. Nones, ⁶ D. Orlandi, ⁷ L. Pagnanini, ^{8,17,7} M. Pallavicini, ^{10,11} L. Pattavina, ^{7,||} M. Pavan, ^{5,6} G. Pessina, ⁶ V. Pettinacci, ⁴ S. Pirro, ⁷ S. Pozzi, ^{5,6} E. Previtali, ^{5,7} A. Puiu, ^{7,8} A. Ressa, ^{3,4,¶} C. Rusconi, ^{7,18} K. Schäffner, ^{7,**} C. Tomei, ⁴ M. Vignati, ^{3,4} and A. S. Zolotarova, ¹⁶

(CUPID-0 Collaboration)

¹INFN Laboratori Nazionali di Legnaro, I-35020 Legnaro (Pd), Italy ²Lawrence Berkeley National Laboratory, Berkeley, California 94720, USA ³Dipartimento di Fisica, Sapienza Università di Roma, P.le Aldo Moro 2, 00185, Roma, Italy ⁴INFN, Sezione di Roma, P.le Aldo Moro 2, 00185, Roma, Italy ⁵Dipartimento di Fisica, Università di Milano - Bicocca, I-20126 Milano, Italy ⁶INFN Sezione di Milano - Bicocca, I-20126 Milano, Italy ⁷INFN Laboratori Nazionali del Gran Sasso, I-67100 Assergi (AQ), Italy ⁸Gran Sasso Science Institute, 67100, L'Aquila, Italy ⁹Consiglio Nazionale delle Ricerche, Istituto di Nanotecnologia, c/o Dipartimento Fisica, Sapienza Università di Roma, 00185, Rome, Italy ¹⁰Dipartimento di Fisica, Università di Genova, I-16146 Genova, Italy ¹¹INFN Sezione di Genova, I-16146 Genova, Italy ¹²CNRS/CSNSM, Centre de Sciences Nucléaires et de Sciences de la Matière, 91405 Orsay, France ¹³University of Jyväskylä, Department of Physics, P. O. Box 35 (YFL), FI-40014, Finland ¹⁴Finnish Institute for Educational Research, P.O. Box 35 FI-40014 University of Jyväskylä, Finland ¹⁵Center for Theoretical Physics, Sloane Physics Laboratory, Yale University, New Haven, Connecticut 06520-8120, USA ¹⁶IRFU, CEA, Université Paris-Saclay, F-91191 Gif-sur-Yvette, France ¹⁷Department of Physics and Engineering Physics Astronomy, Queen's University Kingston, Ontario, K7L 3N6 Kingston, Canada ¹⁸Department of Physics and Astronomy, University of South Carolina, Columbia, South Carolina 29208, USA

(Received 27 September 2022; accepted 19 January 2023; published 16 February 2023)

We present the first search for the Majoron-emitting modes of the neutrinoless double β decay $(0\nu\beta\beta\chi_0)$ using scintillating cryogenic calorimeters. We analyzed the CUPID-0 Phase I data using a Bayesian approach to reconstruct the background sources activities, and evaluate the potential contribution of the ⁸²Se $0\nu\beta\beta\chi_0$. We considered several possible theoretical models which predict the existence of a Majoron-like boson coupling to the neutrino. The energy spectra arising from the emission of such bosons in the

Published by the American Physical Society under the terms of the Creative Commons Attribution 4.0 International license. Further distribution of this work must maintain attribution to the author(s) and the published article's title, journal citation, and DOI. Funded by SCOAP³.

^{*}Present address: Department of Physics, University of California, Berkeley, California 94720, USA.

[†]Present address: Dipartimento di Fisica, Università di Roma Tor Vergata, I-00133 Rome, Italy.

[‡]Present address: Centro de Astropartículas y Física de Altas Energías, Universidad de Zaragoza, and ARAID, Fundación Agencia Aragonesa para la Investigación y el Desarrollo, Gobierno de Aragón, Zaragoza 50018, Spain.

[§]Present address: Department of Physics & Engineering Physics Astronomy, Queen's University Kingston, Ontario, K7L 3N6 Kingston, Canada.

Present address: Physik-Department and Excellence Cluster Origins, Technische Universität München, 85747 Garching, Germany.

Corresponding author.

alberto.ressa@roma1.infn.it

^{**}Present address: Max-Planck-Institut für Physik, 80805 München, Germany.

neutrinoless double β decay have spectral indices n=1, 2, 3, or 7. We found no evidence of any of these decay modes, setting a lower limit (90% of credibility interval) on the half-life of 1.2×10^{23} yr in the case of $n=1, 3.8 \times 10^{22}$ yr for $n=2, 1.4 \times 10^{22}$ yr for n=3 and 2.2×10^{21} yr for n=7. These are the best limits on the $0\nu\beta\beta\chi_0$ half-life of the ⁸²Se, and demonstrate the potentiality of the CUPID-0 technology in this field.

DOI: 10.1103/PhysRevD.107.032006

I. INTRODUCTION

The total lepton number violation is a key element in the search for new physics evidences. Its observation would prove the existence of processes not described by the Standard Model and would give an important hint to explain the lack of antimatter in the known Universe [1,2].

The possibility that the neutrino is a Majorana particle brought a deeper interest into the neutrinoless double β decay $(0\nu\beta\beta)$ [3–8], a promising process to search for the total lepton number violation. It is an alternative mode of the Standard Model allowed double β decay $(2\nu\beta\beta)$ [9] that occurs via the emission of two electrons and two neutrinos and presents a continuous energy spectrum ending at the Qvalue of the decay $(Q_{\beta\beta})$. On contrary, the $0\nu\beta\beta$ provides the emission of two electrons only which carry all the energy, resulting into a monochromatic peak at the $Q_{\beta\beta}$. The $2\nu\beta\beta$ has been studied by several experiments and it is one of the rarest processes in the Universe: its half-life has been precisely measured and lies in the range 10¹⁸–10²⁴ yr depending on the isotopes [10]. On the other hand, the $0\nu\beta\beta$ keeps eluding detection. At the present day, the experiments have a range of sensitivity spanning from 10²⁴ to 10²⁶ yr [11–19].

Other exotic modes of the double β decay, which could be an evidence of new physics, have been conjectured over the years. In many of these cases, the energy spectrum of the two emitted electrons results to be a continuous function which is distorted with respect to the case of the $2\nu\beta\beta$. Thus, it is possible to search for these modes through a detailed study of the energy spectrum shape [20–26].

In particular, the assumption that the lepton number symmetry is spontaneously broken leads to the existence of a massless Goldstone boson, which in the original models was called the Majoron χ_0 [27–29]. Since then, the precision measurement of the width of the Z boson decay to invisible channels has strongly constrained the original models for the Majoron [30], and in recent years many other models, free of this constraint, predicting light or massless Majoron-like particles have been proposed [31,32]. In these models the definition of Majoron is more general, referring to massless or light bosons that could be or not Goldstone bosons and differ by the leptonic number carried by the Majoron. The Majoron(s) would be emitted in the final state of the neutrinoless double β decay by coupling to the Majorana neutrino $(0\nu\beta\beta\chi_0)$:

$$(A, Z) \rightarrow (A, Z + 2) + 2e^{-} + \chi_{0},$$

 $(A, Z) \rightarrow (A, Z + 2) + 2e^{-} + 2\chi_{0}.$ (1)

The Majoron(s), escaping detection, would give rise to a missing energy, producing a characteristic distorted continuous spectrum.

The current Majoron models are divided in two classes depending on whether the decay violates the lepton number or it is balanced by the emission of a leptonically charged Majoron [31]. The absence of the $0\nu\beta\beta$ would create a tension with the lepton number violating models. However, unless the $0\nu\beta\beta$ is observed, the leptonically neutral Majoron models cannot be distinguished from their counterparts in which the lepton number is conserved. Each model is characterized by a number of emitted Majorons, m, and a different spectral index (n = 1, 2, and 3 for m = 1 and n = 3 and 7 for m = 2), which determines the shape of the energy spectrum as follows [31]:

$$\frac{d\Gamma}{d\epsilon_1 d\epsilon_2} \sim (Q_{\beta\beta} - \epsilon_1 - \epsilon_2)^n, \tag{2}$$

where $\epsilon_{1,2}$ are electron energies. This is the most important characteristic from the experimental point of view since it allows us to distinguish the $0\nu\beta\beta\chi_0(\chi_0)$ from the $2\nu\beta\beta$, which has a spectral index n=5. The energy spectrum predicted by each of the considered models is shown in Fig. 1.

The search for $0\nu\beta\beta\chi_0$ was performed in several nuclei, including ¹³⁶Xe (EXO-200 [33] and KamLAND-Zen [34]), ⁷⁶Ge (GERDA [35,36]), ¹⁰⁰Mo (NEMO-3 [37]), and ¹³⁰Te (CUORE [38]), resulting in half-life sensitivities ranging from 10^{21} to 10^{24} yr. The most recent search for this decay with the isotope ⁸²Se was carried out by NEMO-3 [39], which reported an half-life lower limit of 3.7×10^{22} yr in the case n=1. In this work, we present a new result for the search of $0\nu\beta\beta\chi_0$ in ⁸²Se with the phase I data of the CUPID-0 experiment.

II. THE CUPID-0 EXPERIMENT

The CUPID-0 experiment collected data from 2017 to 2020 at the underground Laboratori Nazionali del Gran Sasso (LNGS, L'Aquila, Italy). It is the first demonstrator for CUPID (CUORE Upgrade with Particle IDentification), the next generation experiment for the search for $0\nu\beta\beta$ with

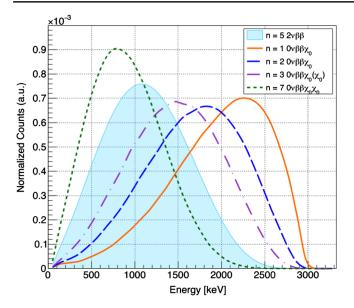


FIG. 1. Predicted energy spectrum of the 82 Se $0\nu\beta\beta\chi_0$ decay. The abscissa refers to the sum of the energy of the electrons emitted in the decay. We show all the Majoron models we took into account, which provides spectral indices n=1,2,3,7. The spectrum of the $2\nu\beta\beta$ (n=5) is also shown here.

scintillating cryogenic calorimeters (also called bolometers) [40–42]. These detectors consist of crystals containing the isotope candidate for the decay. The working principle of cryogenic calorimeters relies on the detection of the temperature increase, i.e., heat release, due to an energy deposit in the crystal. This can be achieved thanks to the very low temperature reached in dedicated cryogenic facilities. The conversion of the temperature increase into an electric pulse happens through a cryogenic sensor, which is a Neutron Transmutation Doped germanium [43] thermistor.

Scintillating bolometers combines the excellent energy resolution (<1% FWHM at few MeV of energy deposit) and containment efficiency (about 80–90%) of cryogenic calorimeters with the particle identification capabilities offered by heat and scintillation light simultaneous readout. CUPID-0 [44], based on the experience achieved by the LUCIFER [45–51] and LUMINEU [52–58] projects, was the first experiment to explore the ultimate background suppression offered by this technique.

The detector consists of 26 cylindrical ZnSe scintillating crystals, 24 of which are enriched at 95% level in 82 Se, the candidate isotope for the $0\nu\beta\beta$ and $0\nu\beta\beta\chi_0(\chi_0)$. The scintillation photons escaping the crystals were detected by means of light detectors. These consist in high purity germanium disks working as thin cryogenic calorimeters.

Furthermore, the choice of the 82 Se as candidate isotope for the $0\nu\beta\beta$ was aimed at mitigating the γ background since its Q-value (2997.9 \pm 0.3 keV [59]) lies above the most significant peaks from natural radioactivity.

The CUPID-0 detectors are arranged in five towers, consisting in ZnSe crystals interleaved with light detectors: both are held by polytetrafluoroethylene elements and thermally coupled to a copper structure. Each crystal is surrounded by a reflecting foil (VIKUITITM) to enhance the light collection.

CUPID-0 was the first bolometric experiment to reach a background level of the order of 10^{-3} counts/(keV kg yr) and it set the most stringent half-life limit of the 82 Se $0\nu\beta\beta$ to fundamental and excited states [60–62]. The sources contributing to the background in CUPID-0 data have been deeply analyzed in Ref. [63]. This work provided a detailed knowledge about the $2\nu\beta\beta$ spectral shape, making possible to prove the single state dominated mode [21] and to to search for *CPT* violation [20].

III. DATA ANALYSIS

The set of data analyzed in this work is based on the CUPID-0 phase I (running from June 2017 to December 2018), in which we collected a total Zn⁸²Se exposure of 9.95 kg \times yr (i.e., 3.41 \times 10²⁵ 82Se nuclei, 8.74 kg of 82Se active mass and a livetime of 1.14 yr).

The detailed data processing and selection is described in [64]. As a quantity of interest for this work, we only report here that the selections to exclude nonparticles events led to a total efficiency of $\epsilon = (95.7 \pm 0.5)\%$, constant above 150 keV [63].

As a starting point for this analysis we needed to reconstruct the background sources contribution to the CUPID-0 energy spectrum. This study was performed in Ref. [63] by using the JAGS software. For this work we reproduced these results, obtaining consistent results for all the sources, by means of a different software, i.e., Bayesisan Analysis Toolkit (https://bat.mpp.mpg.de/), which we then used to implement the algorithm for the $0\nu\beta\beta\chi_0$ search. We evaluated the list of sources starting from the α and γ lines in the data spectrum [63]. These are mainly due to contamination in the volume of the ZnSe crystals and on their surfaces, namely ⁶⁵Zn, ⁴⁰K, ⁶⁰Co, 147 Sm, 238 U/ 232 Th decay chains, and the 82 Se $2\nu\beta\beta$ decay. For the surfaces contamination, we considered two different levels of depth inside the crystals (10 nm and 10 µm) and we adopted the same strategy for the reflecting foils contamination (from ²³⁸U/²³²Th decay chains). Then, we introduced other potential sources which do not produce prominent signatures in the spectrum. These are due to ²³⁸U/²³²Th and ⁶⁰Co contamination inside and outside the cryostat and in the Roman lead shield, which is placed inside the cryostat itself. We took into account the effect of the presence of these contaminants in our results as a systematic uncertainty (see Sec. III A). Finally, to account for the environmental background, we included the cosmic muons as a source, while the γ -ray and neutron contributions are expected to be negligible [65]. The energy spectrum of the sources was simulated with a Monte Carlo (MC) method.

The model we used to describe the data consists in a set of 33 scaling parameters corresponding to each background source. The scaling parameters work as weights to the MC spectra. In particular we normalized the MC spectrum so that the value of the scaling parameter corresponds to the number of events produced by a given source. It follows that the activity of each source in the CUPID-0 array is directly related to the corresponding scaling parameter through the livetime, the number of emitting nuclei and the detector efficiency.

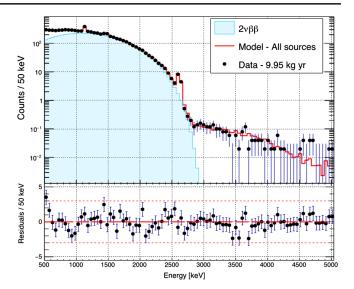
We adopted a Bayesian approach to evaluate the sources activities which best fit to data. The likelihood of the model consists of a Poisson distribution of the number of events in each bin of the energy spectrum, combining together all the scaling parameters.

Then, we set a flat and non-negative prior probability for each scaling parameter, with few exceptions. In particular, we set a Gaussian prior, centered in 0 and non-negative, on the ²³²Th source present in the reflecting foils, as its decay product (²²⁸Ra) contamination was constrained by independent measurements (while we did not include ²³⁸U because it was discarded) [63]. Then we set Gaussian priors to the ⁶⁰Co of the cryostat, as measured in the same facility by CUORE-0 [65], and on the cosmic muons, which are constrained from data exploiting the signature given by events coincident in multiple crystals. Moreover, we set a Gaussian prior on the bulk-to-surface events ratio of ²²⁶Ra-²¹⁰Pb decay chain from ²³⁸U and ²²⁸Ra-²⁰⁸Pb from ²³²Th by constraining these from parent-daughter nuclei time correlated events [66].

In order to better constrain the sources activities, we split the CUPID-0 data into four sets, each used to build an energy spectrum. First, we identified coincident events triggered in multiple crystals of the array within a time window of 20 ms. The choice of the time window was optimized by identifying events from the 2615 keV line (from a 232 Th source) that trigger two ZnSe crystals. In this way, we obtained \mathcal{M}_1 and \mathcal{M}_2 spectra for single and double hit events, respectively.

Then, exploiting the particle identification capabilities of the detector [64], we divided \mathcal{M}_1 by identifying events due to β/γ ($\mathcal{M}_{1\beta/\gamma}$ see Fig. 2) and α particles ($\mathcal{M}_{1\alpha}$). The $\beta/\gamma-\alpha$ discrimination was performed only above 2 MeV, where the light detectors performance is good enough to ensure an efficient (>99.9%) particle identification [44,63]. Below 2 MeV the unidentified α particles were added to the β/γ spectrum.

Finally, we considered for the fit the spectrum Σ_2 , in which we summed the energy of the coincident events. We applied the same procedure of data selection for both data and MC simulations. We performed a simultaneous fit by summing the log-likelihoods defined for each of the four spectra.



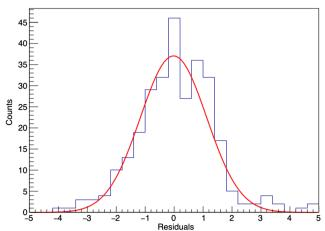


FIG. 2. In the top panel we show the $\mathcal{M}_{1\beta/\gamma}$ data spectrum and fit result (Model—All Sources) in a background only hypothesis with the residual (as defined in the text) corresponding to each bin. For illustrative purposes, we show here the spectrum with 50 keV fixed steps bins, but the fit results have been obtained with a variable size binning as outlined in Sec. III. The dominant background component, the 82 Se $2\nu\beta\beta$, is superimposed in blue. In the bottom panel we show the distribution of the residuals arising from the fit and the best fit Gaussian function in red. Its mean result is -0.02 ± 0.07 and the width 1.15 ± 0.06 .

Being not independent, we removed one at a time \mathcal{M}_2 and Σ_2 spectra to test that the analysis is not biased. Despite the fact that we lose a part of the information this way, we found that the result on the $0\nu\beta\beta\chi_0(\chi_0)$ is within the uncertainties described in the following sections. We sampled the joint posterior probability with a Markov chain Monte Carlo method exploiting the Metropolis algorithm implemented in the Bayesian Analysis Toolkit software.

We performed the fit with a low energy threshold of 500 keV and a variable step size binning in order to contain any peak present in the data spectrum in a single bin [63]. This choice helps in mitigating the effect of the detector response on the model.

As a figure of merit for the result of the fit, we show in Fig. 2 the distribution of the residuals for each bin of the four fitted spectra. We define the residual as the difference between the data and the model number of events in each bin normalized to the associated uncertainty. We evaluated the uncertainty for each bin combining a Poissonian contribution with the properly propagated scaling parameters uncertainties from the fit result. If data and the model are in agreement, then we expect that the residuals are distributed as a normalized Gaussian. We found the best fit Gaussian function to be compatible with a normal, with a mean of -0.02 ± 0.07 and a width of 1.15 ± 0.06 , thus confirming the good data-model agreement resulting from the fit.

A. Results on $0\nu\beta\beta\chi_0$ with n=1

The background only model can be easily extended to include an extra source due to an exotic process such as the Majoron emission. As for the $2\nu\beta\beta$, the signature for this decay is given by two electrons depositing energy in a single crystal, producing a continuous energy spectrum. However, the expected spectral shape is modified, and this feature makes possible to reconstruct the number of events due to $0\nu\beta\beta\chi_0$ and to $2\nu\beta\beta$. In this section we will focus on the search for Majoron models presenting a spectral index n=1, describing the adopted analysis strategy.

We added a free parameter, with a flat and non-negative prior, to the background model previously described to account for the $0\nu\beta\beta\chi_0$ together with the background sources. We performed the fit considering an energy threshold of 700 keV for the $\mathcal{M}_{1\beta/\gamma}$ spectrum. This choice removes the possible contribution of most of the pure β emitter contamination, which is correlated with the signal and highly anticorrelated with the $2\nu\beta\beta$. Nevertheless, we studied how the low energy threshold affects the result of this search. We performed the fit moving the threshold to 500, 300, and 200 keV and we found that the actual upper limit, on the specific dataset considered, decreases with the fit threshold (see "Threshold" in Table I). As in the background only hypothesis, we choose a variable step size binning. We also performed the fit using a fixed step binning of 15, 30, and 50 keV (see "Binning" in Table I). As the binning width decreases, the agreement with data worsen, as the fit cannot reproduce the peaks spectral shape well enough.

In the following, we will refer to the choices of a 700 keV threshold and a variable step binning, together with the full list of 33 background sources as the "reference" model. The corresponding spectrum is shown in Fig. 3.

The number of events assigned by the reference model fit to the $0\nu\beta\beta\chi_0$ spectrum is 90 ± 68 . So the activity of the $0\nu\beta\beta\chi_0$ is compatible with 0 within 1.3 σ . Thus we set a lower limit at 90% of credibility interval (C.I.) on the $0\nu\beta\beta\chi_0$ half-life of 1.34×10^{23} yr (Fig. 4). We verified that

TABLE I. Limit at 90% C.I. on the half-life of the $0\nu\beta\beta\chi_0$ with n=1. The different results correspond to the tests we performed to understand the effect of the systematic uncertainties. The result achieved in the reference model configuration is also reported here.

Model		$t_{1/2}$ 90% C.I (10 ²³ yr)
Reference		>1.34
$^{90}\text{Sr}^{-90}\text{Y}$		>1.00
Energy Scale		>1.13
Source Location		
No External		
	⁶⁰ Co	>1.29
	$^{40}\mathrm{K}$	>1.34
	$^{232}\text{Th}/^{238}\text{U}$	>1.13
No Internal		
	⁶⁰ Co	>1.45
	$^{40}\mathrm{K}$	>1.31
	$^{232}\text{Th}/^{238}\text{U}$	>1.31
No in Roman Pb		
	$^{232}\text{Th}/^{238}\text{U}$	>1.34
Less sources		>1.26
Binning		
U	15 keV	>2.11
	30 keV	>1.92
	50 keV	>2.40
Threshold		
	500 keV	>1.25
	300 keV	>1.07
	200 keV	>1.01

the good data-model agreement is confirmed also including the $0\nu\beta\beta\chi_0$ as a source. Indeed, by fitting the residuals distribution, we found a mean of 0.13 ± 0.07 and a width of 1.06 ± 0.05 , as shown in Fig. 5.

However, although the data-model agreement quality is unaffected, the introduction of a new spectrum in the fit could influence the activity estimation of other sources. This effect is expected to be larger for the most correlated (or anticorrelated) sources. In this case, due to its spectral shape, the $2\nu\beta\beta$ source presents the highest anticorrelation with the $0\nu\beta\beta\chi_0$. Nevertheless, the estimation of the $2\nu\beta\beta$ activity is compatible within 1.1σ with the result obtained in the background-only hypothesis (reported here [63]).

To study the dependence of the result on systematic uncertainties effects we repeated the fit procedure changing the model several times. One of the most important systematic effects in this study is the potential presence of a pure β emitter as a contaminant source. Thus, we included in the fit a scaling parameter corresponding to a 90 Sr contamination source, which is produced by nuclear

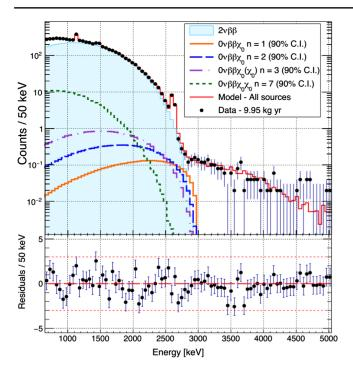


FIG. 3. In this plot we report the data and the best fit model spectra in the case of $0\nu\beta\beta\chi_0$ with n=1. The $0\nu\beta\beta\chi_0$ with n=1 spectra at 90% C.I. limit and the $2\nu\beta\beta$ are superimposed. For illustrative purposes we also show the 90% C.I. limit of the spectra for the $0\nu\beta\beta\chi_0(\chi_0)$ with n=2, 3, and 7. In the bottom panel we show the difference between the number of events in each bin of the data and of the best fit model normalized to the bin uncertainty (in the reference fit context with the n=1 $0\nu\beta\beta\chi_0$).

fission. This isotope decays to the 90 Y, which is itself a β emitter with a Q-value higher than 2 MeV. This is the only pure β emitter contamination producing events above the threshold we used in the fit. The 90 Sr- 90 Y contamination

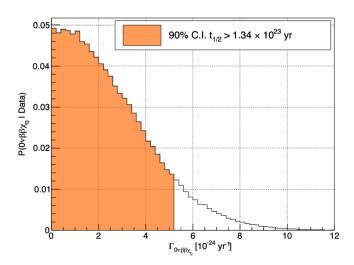


FIG. 4. Posterior of the rate of the $0\nu\beta\beta\chi_0$ with n=1 spectral index in the case of the reference fit. The orange area corresponds to the 90% of the total integral of the posterior.

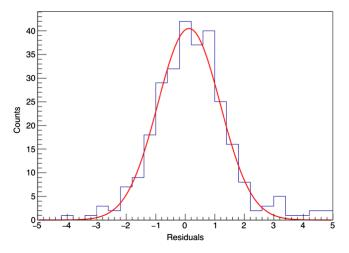


FIG. 5. Residuals distribution in the "reference" model with the $n=1~0\nu\beta\beta\chi_0$. The best fit Gaussian function is shown in red. Its mean resulted to be 0.13 ± 0.07 and the width 1.06 ± 0.05 .

produces a continuous spectral shape that anticorrelates with the $2\nu\beta\beta$. On the other hand, the n=1 $0\nu\beta\beta\chi_0$ is correlated with the $^{90}\text{Sr}-^{90}\text{Y}$ (and anticorrelated with the $2\nu\beta\beta$). Thus, the introduction of a pure β emitter in the fit reduces the half-life sensitivity on the signal process, as we found from the fit (see " $^{90}\text{Sr}-^{90}\text{Y}$ " in Table I).

We took into account as a systematic uncertainty the sources location in the cryogenic facility (see "Source Location" in Table I). To test this systematic effect, we removed from the fit the ⁶⁰Co and the ⁴⁰K sources inside ("No Internal") or outside ("No External") the cryostat. Similarly, we also removed the ²³²Th/²³⁸U inside, outside the cryostat or in the Roman Pb shield ("No in Roman Pb"). We then performed the fit removing all the sources which were converging at 0 in the reference fit (see "Less Sources" in Table I). We concluded that the fit is robust enough under reasonable changes in the list of sources taken into account, as the variation on the signal half-life sensitivity is lower than 16% in all the cases we tested.

Finally we studied the systematic uncertainty related to the energy calibration (see "Energy Scale" in Table I). We applied a different calibration choice to data that takes into account the residuals computed in [16]. By shifting the energy scale to higher values, we expect that the fit will attribute more events to the $0\nu\beta\beta\chi_0$ since its spectral shape is peaked close to the end point (the $Q_{\beta\beta}$). This would reduce the half-life sensitivity while, on the contrary, would be enhanced by shifting the scale to lower energies. We verified this effect by shifting the energy scale by a constant value corresponding to the maximum (about +3 keV) and minimum (about -5 keV) residual. Then we corrected the energy scale by applying the whole residuals curve, which is a parabolic function. The overall effect is a reduction of the sensitivity of about 16%.

B. Results on $0\nu\beta\beta\chi_0(\chi_0)$ with n=2, 3, and 7

Once we finalized the fit strategy and we studied the systematic effects, we searched for the $0\nu\beta\beta$ with the emission of Majoron-like particles predicted by other possible models. All these models lead to only three possible spectral indices different from 1, i.e., n=2, 3, 7 (Fig. 1). As a remark, the case with n=7 exists only with the emission of two Majorons $(0\nu\beta\beta\chi_0\chi_0)$, n=3 can happen with one or two Majorons while n=1 or 2 with a single Majoron only. So we replaced one by one the n=1 $0\nu\beta\beta\chi_0$ spectrum in the fit sources list with the n=2, 3, 7 spectra.

In all the cases we verified that the data-model agreement is satisfactory and that the $0\nu\beta\beta\chi_0$ (or $0\nu\beta\beta\chi_0\chi_0$) activity is compatible with 0 within at most 1.2 σ . So again we set a limit at the 90% of of the corresponding posterior. The half-life lower limits we found in the reference fit context resulted to be 4.8×10^{22} , 2.1×10^{22} , and 2.1×10^{21} yr for n = 2, 3, and 7, respectively.

The half-life limits are less stringent as the spectral index increases since the spectral shape gets more similar to the $2\nu\beta\beta$ one. Thus, the anticorrelation between the $0\nu\beta\beta\chi_0$ (or $0\nu\beta\beta\chi_0\chi_0$) and the $2\nu\beta\beta$ increases with the spectral index, leading to a broader posterior, and a reduction of the Majoron search sensitivity.

We also verified that the estimate of the $2\nu\beta\beta$ activity is compatible with the value reported in [63] in all the cases. In particular this estimate is more affected with the introduction of the $0\nu\beta\beta\chi_0\chi_0$ with n=7 because of its high anticorrelation factor (about -0.9). In the latter case, the $2\nu\beta\beta$ activity resulted to be $(9.86\pm0.08)\times10^{-4}$ Bq/kg, which is compatible within 1.2σ with the estimate in the background only hypothesis.

As is done for the n = 1 spectrum, we repeated the fit changing the model to study possible systematic effects. This study, if applied on spectra with indices n = 2 and 3, brought us to similar conclusions as in the case n = 1. Instead, the $0\nu\beta\beta\chi_0\chi_0$ with n=7 produced different results since, unlike the n = 1,2, and 3 cases, the peak of the $0\nu\beta\beta\chi_0$ spectrum lies at lower energies with respect to the $2\nu\beta\beta$. This induces a different behavior under some changes in the model or in the fit parameters. For instance, moving the energy threshold to lower values improves the limit since it enhances the peak structure, reducing in this way the anticorrelation with the $2\nu\beta\beta$. Moreover, by introducing the ${}^{90}\text{Sr-}{}^{90}\text{Y}$ pure β emitter source, we observed a more stringent limit, contrarily to what observed for n = 1, 2, and 3. Indeed, while the other Majoron spectra are correlated with the ${}^{90}\text{Sr}-{}^{90}\text{Y}$, the n=7 one is anticorrelated with it, because its spectral shape is peaked at lower energies. This changes the correlation relationships in the fit, causing a lower number of events assigned to the $0\nu\beta\beta\chi_0\chi_0$ and thus a more stringent limit.

The result of the search of the $0\nu\beta\beta\chi_0(\chi_0)$ with indices n = 1, 2, 3, and 7 is summarized in Fig. 3, where the

spectra at the 90% C.I. limit are reported together with the data and the best fit model for the case n = 1 in the context of the reference model. The bottom panel shows the residuals of the reference model for the case n = 1.

IV. DISCUSSION

To take into account the systematic effect on the search for the $0\nu\beta\beta\chi_0$, we decided to combine all the posteriors obtained in the different tests we performed (see Table I) by following the law of total probability. So we considered the reference fit just as one of the possible choice of the model to describe the data behavior. So we summed all the posterior weighting them by the prior probability of the model. We assigned an equal prior to each of the families (Reference, 90Sr-90Y, Energy Scale, Source Location, Less sources, Binning, and Threshold) of tests listed in Table I, as done in Ref. [20]. The results are reported in Table II. We also tried different approaches to weight the posteriors: we assigned an equal prior to each test, regardless of the family, and we evaluated the prior of each model based on the data-model agreement. However, these approaches led to minor changes (on the order of 1%) in the final results, so we opted for the approach already proposed in Ref. [20].

The lower limit obtained for the different Majoronemitting double β decays can be converted into an upper limit on the Majoron-neutrino coupling constant using

$$[t_{1/2}]^{-1} = |\langle g_{\chi_0} \rangle|^{2m} G_{(m,n)}^{(0)} g_A^4 |M_{(m,n)}|^2, \tag{3}$$

where $t_{1/2}$ is the $0\nu\beta\beta\chi_0$ (or $0\nu\beta\beta\chi_0\chi_0$) half-life, g_{χ_0} is the Majoron-neutrino coupling constant, m is the number of Majorons in the final state, $G_{(m,n)}^{(0)}$ the phase space factor, g_A is the weak axial coupling constant, and $M_{(m,n)}$ the nuclear matrix element (NME). As above, n is the spectral index of the decay mode. By computing g_{χ_0} it is possible to directly compare the results achieved with different candidate isotopes. The NMEs for the decay mode with n=1, which coincide with the ones of the $0\nu\beta\beta$, have been computed in several theoretical frameworks as the Nuclear Shell Model [68–71], Interacting Boson Model [67,72,73], Quasiparticle Random Phase Approximation [74–79],

TABLE II. Results in terms of half-life and Majoron-neutrino effective coupling constant, achieved for the $0\nu\beta\beta\chi_0$ search with each of the Majoron models considered.

Decay	n	t _{1/2} 90%C.I. (yr)	$ \langle g_{\chi_0} angle $
$0\nu\beta\beta\chi_0$	1	$>1.2 \times 10^{23}$	$<(1.8-4.4)\times10^{-5}$
$0\nu\beta\beta\chi_0$	2	$> 3.8 \times 10^{22}$	_
$0\nu\beta\beta\chi_0$	3	$>1.4 \times 10^{22}$	< 0.020
$0\nu\beta\beta\chi_0\chi_0$	3	$>1.4 \times 10^{22}$	<1.2
$0\nu\beta\beta\chi_0\chi_0$	7	$>2.2 \times 10^{21}$	<1.1

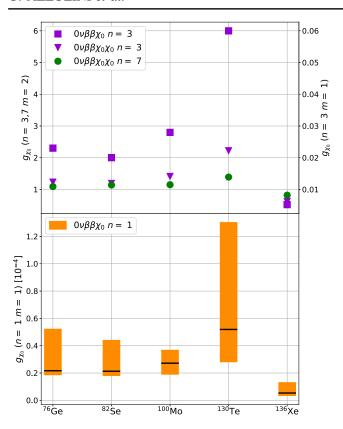


FIG. 6. Present best limits on the Majoron-neutino effective coupling constant for each isotope. In the bottom panel we show the limits for the $0\nu\beta\beta\chi_0$ with n=1, the uncertainty bands are due to NMEs range. The black lines represent the results achieved with the NMEs reported in [67], from which we took also the NMEs to compute the g_{χ_0} upper limit for the decay modes with n=3 and 7 and m=1 or 2 shown in the top panel. The best limits values come from GERDA [36] for the ⁷⁶Ge (with an exposure of 20.3 kg × yr), from this work for the ⁸²Se (exposure 9.95 kg × yr), from NEMO-3 [37] for the ¹⁰⁰Mo (exposure 34.3 kg × yr), from CUORE [38] for ¹³⁰Te (exposure 216.4 kg × yr) and from EXO-200 [33] for the ¹³⁶Xe (exposure 234.1 kg × yr).

Energy-Density Functional theory [80–82], and other methods [83,84]. All these computations result into a wide range of possible NMEs, which is reflected into the estimate of g_{χ_0} , as represented by the yellow bands in the bottom panel of Fig. 6. We considered the bare value of

 g_A reported in each NME reference. The black lines shown in the plot correspond to the values of g_{χ_0} computed with the NMEs from [67], where are also reported the NMEs we used in the case of the decay modes with n = 3 and 7 and m=1 or 2 (shown in the top panel of Fig. 6). The phase space factor we used are reported in [85]. Instead, in the case of n = 2, there are no NME theoretical computations available. As a reference, we also report in this plot the upper limit on the Majoron-neutrino coupling constant achieved by other experiments which investigated different candidate isotopes. The limits we show here are the lowest achieved so far for each of the isotopes considered. These comes from the half-life limits reported in Refs. [33,35,37,38] and in this work in the case of ⁸²Se, combined with the phase space factors and NMEs ranges described above for each isotope. The g_{χ_0} limits we found with the data of CUPID-0 phase I are reported in Table II.

In conclusion, despite the relatively low exposure, we found a competitive result that is coherent with the search for Majoron-like particles performed with different isotopes.

ACKNOWLEDGMENTS

This work was partially supported by the European Research Council (Grant No. FP7/2007-2013) under Lowbackground Underground Cryogenic Installation For Elusive Rates Contract No. 247115. This work was supported by the Academy of Finland, Grants No. 314733, No. 320062, and No. 345869. We are particularly grateful to M. Iannone for the help in all the stages of the detector construction, A. Pelosi for the construction of the assembly line, M. Guetti for the assistance in the cryogenic operations, R. Gaigher for the calibration system mechanics, M. Lindozzi for the development of cryostat monitoring system, M. Perego for his invaluable help, the mechanical workshop of LNGS (E. Tatananni, A. Rotilio, A. Corsi, and B. Romualdi) for the continuous help in the overall setup design. We acknowledge the Dark Side Collaboration for the use of the low-radon clean room. This work makes use of the DIANA data analysis and APOLLO data acquisition software which has been developed by the CUORICINO, CUORE, LUCIFER, and CUPID-0 Collaborations.

^[1] M. Fukugita and T. Yanagida, Barygenesis without grand unification, Phys. Lett. B **174**, 45 (1986).

^[2] F. F. Deppisch, L. Graf, J. Harz, and W.-C. Huang, Neutrinoless double beta decay and the baryon asymmetry of the Universe, Phys. Rev. D 98, 055029 (2018).

^[3] W. Furry, On transition probabilities in double beta disintegration, Phys. Rev. **56**, 1184 (1939).

^[4] F. F. Deppisch, M. Hirsch, and H. Päs, Neutrinoless double beta decay and physics beyond the standard model, J. Phys. G **39**, 124007 (2012).

- [5] M. Doi, T. Kotani, and E. Takasugi, Double beta decay and Majorana neutrino, Prog. Theor. Phys. Suppl. 83, 1 (1985).
- [6] H. Primakoff and S. P. Rosen, Double beta decay, Rep. Prog. Phys. 22, 121 (1959).
- [7] R. N. Mohapatra, New contributions to neutrinoless doublebeta decay in supersymmetric theories, Phys. Rev. D 34, 3457 (1986).
- [8] J. Vergados, The neutrino mass and family, lepton and baryon number non-conservation in gauge theories, Phys. Rep. 133, 1 (1986).
- [9] M. Goeppert-Mayer, Double beta disintegration, Phys. Rev. 48, 512 (1935).
- [10] A. S. Barabash, Precise half-life values for two-neutrino double-β decay: 2020 review, Universe 2020, 159 (2020).
- [11] M. Agostini *et al.*, Probing Majorana neutrinos with double- β decay, Science **365**, 1445 (2019).
- [12] A. Gando, Y. Gando, T. Hachiya, A. Hayashi, S. Hayashida, H. Ikeda *et al.* (KamLAND-Zen Collaboration), Search for Majorana Neutrinos near the Inverted Mass Hierarchy Region with KamLAND-Zen, Phys. Rev. Lett. 117, 082503 (2016).
- [13] S. I. Alvis *et al.* (Majorana Collaboration), Search for neutrinoless double- β decay in ⁷⁶Ge with 26 kg yr of exposure from the Majorana demonstrator, Phys. Rev. C **100**, 025501 (2019).
- [14] G. Anton *et al.* (EXO-200 Collaboration), Search for Neutrinoless Double-β Decay with the Complete EXO-200 Dataset, Phys. Rev. Lett. **123**, 161802 (2019).
- [15] R. Arnold *et al.* (NEMO-3 Collaboration), Results of the search for neutrinoless double- β decay in ¹⁰⁰Mo with the NEMO-3 experiment, Phys. Rev. D **92**, 072011 (2015).
- [16] O. Azzolini, J. W. Beeman, F. Bellini, M. Beretta, M. Biassoni, C. Brofferio *et al.*, Final Result of CUPID-0 Phase-I in the Search for the 82 Se Neutrinoless Double- β Decay, Phys. Rev. Lett. **123**, 032501 (2019).
- [17] The CUORE Collaboration, Search for majorana neutrinos exploiting millikelvin cryogenics with cuore, Nature (London) **604**, 53 (2022).
- [18] E. Armengaud *et al.*, New Limit for Neutrinoless Double-Beta Decay of ¹⁰⁰Mo from the CUPID-Mo Experiment, Phys. Rev. Lett. **126**, 181802 (2021).
- [19] M. Agostini *et al.*, Final Results of GERDA on the Search for Neutrinoless Double- β Decay, Phys. Rev. Lett. **125**, 252502 (2020).
- [20] O. Azzolini, J. W. Beeman, F. Bellini, M. Beretta, M. Biassoni, C. Brofferio *et al.*, First search for Lorentz violation in double beta decay with scintillating calorimeters, Phys. Rev. D **100**, 092002 (2019).
- [21] O. Azzolini, J. W. Beeman, F. Bellini, M. Beretta, M. Biassoni, C. Brofferio *et al.*, Evidence of Single State Dominance in the Two-Neutrino Double-β Decay of ⁸²Se with CUPID-0, Phys. Rev. Lett. **123**, 262501 (2019).
- [22] J. B. Albert *et al.* (EXO-200 Collaboration), First search for Lorentz and *CPT* violation in double beta decay with EXO-200, Phys. Rev. D **93**, 072001 (2016).
- [23] R. Arnold *et al.*, Detailed studies of ¹⁰⁰Mo two-neutrino double beta decay in NEMO-3, Eur. Phys. J. C **79**, 440 (2019).
- [24] A. Gando *et al.* (KamLAND-Zen Collaboration), Precision Analysis of the 136 Xe Two-Neutrino $\beta\beta$ Spectrum in

- KamLAND-ZEN and its Impact on the Quenching of Nuclear Matrix Elements, Phys. Rev. Lett. **122**, 192501 (2019).
- [25] A. S. Barabash, P. Belli, R. Bernabei, F. Cappella, V. Caracciolo, R. Cerulli *et al.*, Final results of the Aurora experiment to study 2β decay of ¹¹⁶Cd with enriched ¹¹⁶CdWO₄ crystal scintillators, Phys. Rev. D 98, 092007 (2018).
- [26] E. Armengaud *et al.*, Precise measurement of $2\nu\beta\beta$ decay of ¹⁰⁰Mo with the CUPID-Mo detection technology, Eur. Phys. J. C **80**, 674 (2020).
- [27] Y. Chikashige, R. Mohapatra, and R. Peccei, Are there real goldstone bosons associated with broken lepton number?, Phys. Lett. 98B, 265 (1981).
- [28] G. Gelmini and M. Roncadelli, Left-handed neutrino mass scale and spontaneously broken lepton number, Phys. Lett. 99B, 411 (1981).
- [29] H. M. Georgi, S. L. Glashow, and S. Nussinov, Unconventional model of neutrino masses, Nucl. Phys. B193, 297 (1981).
- [30] The ALEPH, The DELPHI, The L3, The OPAL, The SLD, The LEP Electroweak Working Group, The SLD Electroweak, and Heavy Flavour Groups, Precision electroweak measurements on the Z resonance, Phys. Rep. **427**, 257 (2006).
- [31] P. Bamert, C. Burgess, and R. Mohapatra, Multi-Majoron modes for neutrinoless double-beta decay, Nucl. Phys. B449, 25 (1995).
- [32] Z. Berezhiani, A. Smirnov, and J. Valle, Observable Majoron emission in neutrinoless double beta decay, Phys. Lett. B **291**, 99 (1992).
- [33] A. Kharusi *et al.*, Search for Majoron-emitting modes of ¹³⁶Xe double beta decay with the complete EXO-200 dataset, Phys. Rev. D **104**, 112002 (2021).
- [34] A. Gando, Y. Gando, H. Hanakago, H. Ikeda, K. Inoue, R. Kato *et al.*, Limits on Majoron-emitting double- β decays of ¹³⁶Xe in the Kamland-Zen experiment, Phys. Rev. C **86**, 021601(R) (2012).
- [35] S. Hemmer, Double-beta decay with Majoron emission in GERDA Phase I, Eur. Phys. J. Plus **130**, 139 (2015).
- [36] M. Agostini *et al.* (GERDA Collaboration), Search for exotic physics in double-β decays with GERDA Phase II, J. Cosmol. Astropart. Phys. 12 (2022) 012.
- [37] R. Arnold *et al.*, Detailed studies of ¹⁰⁰Mo two-neutrino double beta decay in NEMO-3, Eur. Phys. J. C **79**, 5, 440 (2019).
- [38] C. J. Davis, Search for neutrinoless double-beta decay with Majoron emission in CUORE, Ph.D. thesis, Yale University, 2020.
- [39] R. Arnold *et al.*, Final results on ⁸²Se double beta decay to the ground state of ⁸²Kr from the NEMO-3 experiment, Eur. Phys. J. C **78**, 821 (2018).
- [40] A. Armatol *et al.* (The CUPID Collaboration), Characterization of cubic Li₂¹⁰⁰MoO₄ crystals for the CUPID experiment, Eur. Phys. J. C **81**, 104 (2021).
- [41] W. Armstrong et al. (CUPID Collaboration), CUPID pre-CDR, arXiv:1907.09376.
- [42] K. Alfonso *et al.* (CUPID Collaboration), Optimization of the first CUPID detector module, Eur. Phys. J. C 82, 810 (2022).

- [43] E. E. Haller, N. P. Palaio, W. L. Hansen, and E. Kreysa, in Neutron Transmutation Doping of Semiconductor Materials, edited by R. D. Larrabee (Springer US, Plenum Press, New York, 1984), p. 21.
- [44] O. Azzolini *et al.*, CUPID-0: The first array of enriched scintillating bolometers for $0\nu\beta\beta$ decay investigations, Eur. Phys. J. C **78**, 428 (2018).
- [45] J. W. Beeman *et al.*, ZnMoO₄: A Promising bolometer for neutrinoless double beta decay searches, Astropart. Phys. 35, 813 (2012).
- [46] J. W. Beeman *et al.*, Performances of a large mass ZnMoO₄ scintillating bolometer for a next generation 0vDBD experiment, Eur. Phys. J. C 72, 2142 (2012).
- [47] L. Cardani *et al.*, First bolometric measurement of the two neutrino double beta decay of ¹⁰⁰Mo with a ZnMoO₄ crystals array, J. Phys. G 41, 075204 (2014).
- [48] J. W. Beeman *et al.*, Current status and future perspectives of the LUCIFER experiment, Adv. High Energy Phys. 2013, 237973 (2013).
- [49] J. W. Beeman *et al.*, Performances of a large mass ZnSe bolometer to search for rare events, J. Instrum. **8**, P05021 (2013).
- [50] L. Cardani et al., Development of a Li₂MoO₄ scintillating bolometer for low background physics, J. Instrum. 8, P10002 (2013).
- [51] D. R. Artusa *et al.*, First array of enriched Zn⁸²Se bolometers to search for double beta decay, Eur. Phys. J. C 76, 364 (2016).
- [52] J. W. Beeman *et al.*, A next-generation neutrinoless double beta decay experiment based on ZnMoO₄ scintillating bolometers, Phys. Lett. B 710, 318 (2012).
- [53] A. S. Barabash *et al.*, Enriched $Zn^{100}MoO_4$ scintillating bolometers to search for $0\nu2\beta$ decay of ^{100}Mo with the LUMINEU experiment, Eur. Phys. J. C **74**, 3133 (2014).
- [54] E. Armengaud *et al.* (LUMINEU, EDELWEISS Collaborations), Development and underground test of radiopure ZnMoO₄ scintillating bolometers for the lumineu $0\nu2\beta$ project, J. Instrum. **10**, P05007 (2015).
- [55] T. B. Bekker *et al.*, Aboveground test of an advanced Li₂MoO₄ scintillating bolometer to search for neutrinoless double beta decay of ¹⁰⁰Mo, Astropart. Phys. **72**, 38 (2016).
- [56] E. Armengaud *et al.*, Development of ¹⁰⁰Mo-containing scintillating bolometers for a high-sensitivity neutrinoless double-beta decay search, Eur. Phys. J. C **77**, 785 (2017).
- [57] V. Grigorieva *et al.*, Li₂MoO₄ crystals grown by low-thermal-gradient czochralski technique, J. Mater. Sci. Eng. B **7**, 63 (2017).
- [58] D. V. Poda, 100 Mo-enriched Li₂MoO₄ scintillating bolometers for $0\nu2\beta$ decay search: From lumineu to CUPID-0/mo projects, AIP Conf. Proc. **1894**, 020017 (2017).
- [59] D. L. Lincoln, J. D. Holt, G. Bollen, M. Brodeur, S. Bustabad, J. Engel, S. J. Novario, M. Redshaw, R. Ringle, and S. Schwarz, First Direct Double-β Decay Q-Value Measurement of ⁸²Se in Support of Understanding the Nature of the Neutrino, Phys. Rev. Lett. 110, 012501 (2013).
- [60] O. Azzolini, J. W. Beeman, F. Bellini, M. Beretta, M. Biassoni, C. Brofferio *et al.*, Final Result on the Neutrinoless Double Beta Decay of ⁸²Se with CUPID-0, Phys. Rev. Lett. **129**, 111801 (2022).

- [61] O. Azzolini et al., First Result on the Neutrinoless Double-β Decay of ⁸²Se with CUPID-0, Phys. Rev. Lett. 120, 232502 (2018)
- [62] O. Azzolini *et al.*, Search of the neutrino-less double beta decay of ⁸²Se into the excited states of ⁸²Kr with CUPID-0, Eur. Phys. J. C **78**, 888 (2018).
- [63] O. Azzolini et al., Background model of the CUPID-0 experiment, Eur. Phys. J. C 79, 583 (2019).
- [64] O. Azzolini *et al.*, Analysis of cryogenic calorimeters with light and heat read-out for double beta decay searches, Eur. Phys. J. C 78, 734 (2018).
- [65] C. Alduino *et al.*, Measurement of the two-neutrino doublebeta decay half-life of ¹³⁰Te with the CUORE-0 experiment, Eur. Phys. J. C 77, 13 (2017).
- [66] O. Azzolini *et al.*, Background identification in cryogenic calorimeters through α – α delayed coincidences, Eur. Phys. J. C **81**, 722 (2021).
- [67] J. Kotila and F. Iachello, Nuclear matrix elements for Majoron-emitting double-β decay, Phys. Rev. C 103, 044302 (2021).
- [68] J. Menéndez, A. Poves, E. Caurier, and F. Nowacki, Disassembling the nuclear matrix elements of the neutrinoless $\beta\beta$ decay, Nucl. Phys. **A818**, 139 (2009).
- [69] J. Menéndez, Neutrinoless $\beta\beta$ decay mediated by the exchange of light and heavy neutrinos: The role of nuclear structure correlations, J. Phys. G **45**, 014003 (2017).
- [70] M. Horoi and A. Neacsu, Shell model predictions for ¹²⁴Sn double-β decay, Phys. Rev. C 93, 024308 (2016).
- [71] L. Coraggio, A. Gargano, N. Itaco, R. Mancino, and F. Nowacki, Calculation of the neutrinoless double-β decay matrix element within the realistic shell model, Phys. Rev. C 101, 044315 (2020).
- [72] J. Barea, J. Kotila, and F. Iachello, $0\nu\beta\beta$ and $2\nu\beta\beta$ nuclear matrix elements in the interacting boson model with isospin restoration, Phys. Rev. C **91**, 034304 (2015).
- [73] F. F. Deppisch, L. Graf, F. Iachello, and J. Kotila, Analysis of light neutrino exchange and short-range mechanisms in $0\nu\beta\beta$ decay, Phys. Rev. D **102**, 095016 (2020).
- [74] M. T. Mustonen and J. Engel, Large-scale calculations of the double- β decay of ⁷⁶Ge, ¹³⁰Te, ¹³⁶Xe, and ¹⁵⁰Nd in the deformed self-consistent skyrme quasiparticle random-phase approximation, Phys. Rev. C **87**, 064302 (2013)
- [75] F. Šimkovic, V. Rodin, A. Faessler, and P. Vogel, $0\nu\beta\beta$ and $2\nu\beta\beta$ nuclear matrix elements, quasiparticle random-phase approximation, and isospin symmetry restoration, Phys. Rev. C **87**, 045501 (2013).
- [76] F. Šimkovic, A. Smetana, and P. Vogel, $0\nu\beta\beta$ and $2\nu\beta\beta$ nuclear matrix elements evaluated in closure approximation, neutrino potentials and SU(4) symmetry, Phys. Rev. C **98**, 064325 (2018).
- [77] J. Hyvärinen and J. Suhonen, Nuclear matrix elements for $0\nu\beta\beta$ decays with light or heavy Majorana-neutrino exchange, Phys. Rev. C **91**, 024613 (2015).
- [78] D.-L. Fang, A. Faessler, and F. Šimkovic, 0*νββ*-decay nuclear matrix element for light and heavy neutrino mass mechanisms from deformed quasiparticle random-phase approximation calculations for ⁷⁶Ge, ⁸²Se, ¹³⁰Te, ¹³⁶Xe, and ¹⁵⁰Nd with isospin restoration, Phys. Rev. C **97**, 045503 (2018).

- [79] J. Terasaki, Strength of the isoscalar pairing interaction determined by a relation between double-charge change and double-pair transfer for double-β decay, Phys. Rev. C 102, 044303 (2020).
- [80] T. R. Rodríguez and G. Martínez-Pinedo, Energy Density Functional Study of Nuclear Matrix Elements for Neutrinoless $\beta\beta$ Decay, Phys. Rev. Lett. **105**, 252503 (2010).
- [81] N. L. Vaquero, T. R. Rodríguez, and J. L. Egido, Shape and Pairing Fluctuation Effects on Neutrinoless Double Beta Decay Nuclear Matrix Elements, Phys. Rev. Lett. 111, 142501 (2013).
- [82] L. S. Song, J. M. Yao, P. Ring, and J. Meng, Nuclear matrix element of neutrinoless double-*β* decay: Relativity and short-range correlations, Phys. Rev. C **95**, 024305 (2017).
- [83] P. K. Rath, R. Chandra, K. Chaturvedi, P. Lohani, P. K. Raina, and J. G. Hirsch, Neutrinoless $\beta\beta$ decay transition matrix elements within mechanisms involving light Majorana neutrinos, classical Majorons, and sterile neutrinos, Phys. Rev. C **88**, 064322 (2013).
- [84] J. M. Yao, L. S. Song, K. Hagino, P. Ring, and J. Meng, Systematic study of nuclear matrix elements in neutrinoless double- β decay with a beyond-mean-field covariant density functional theory, Phys. Rev. C **91**, 024316 (2015).
- [85] J. Kotila, J. Barea, and F. Iachello, Phase-space factors and half-life predictions for Majoron-emitting $\beta^-\beta^-$ decay, Phys. Rev. C **91**, 064310 (2015).